

CIRRELT-2022-29

The Profitability of Lead-Lag Arbitrage at **High-Frequency**

Cédric Poutré **Georges Dionne Gabriel Yergeau**

September 2022

Bureau de Montréal

Université de Montréal C.P. 6 128, succ. Centre-Ville Montréal (Québec) H3C3J7 Tél: 1-514-343-7575 Télécopie: 1-514-343-7121

Bureau de Québec

Université Laval, 2325, rue de la Terrasse Pavillon Palasis-Prince, local 2415 Québec (Québec) GTV 0 A 6 Tél: 1-418-656-2073 Télécopie : 1-418-656-2624























The Profitability of Lead-Lag Arbitrage at High-Frequency Cédric Poutré^{1,2}, Georges Dionne^{1,3,*}, Gabriel Yergeau^{1,3}

- 1. Interuniversity Research Centre on Enterprise Networks, Logistics and Transportation (CIRRELT)
- 2. Department of Mathematics and Statistics, Université de Montréal
- 3. Canada Research Chair in Risk Management, HEC Montréal

Abstract. Any lead-lag effect in an asset pair implies the future returns on the lagging asset have the potential to be predicted from past and present prices of the leader, thus creating sta □tistical arbitrage opportunities. We utilize robust lead-lag indicators to uncover the origin of price discovery and we propose an econometric model exploiting that effect with level 1 data of limit order books (LOB). We also develop a high-frequency trading strategy based on the model predictions to capture arbitrage opportunities. The framework is then evaluated on six months of DAX 30 cross-listed stocks' LOB data obtained from three European exchanges in 2013: Xetra, Chi-X, and BATS. We show that a high-frequency trader can profit from lead-lag relationships because of predictability, even when trading costs, latency, and execution-related risks are considered

Keywords: Lead-lag relationship, high-frequency trading, statistical arbitrage, limit order book, cross-listed stocks, econometric models.

Acknowledgements. Financial support from SSHRC Canada, Canada Foundation for Innovation, Canada First Research Excellence Fund, and IVADO is acknowledged.

Results and views expressed in this publication are the sole responsibility of the authors and do not necessarily reflect those of CIRRELT.

Les résultats et opinions contenus dans cette publication ne reflètent pas nécessairement la position du CIRRELT et n'engagent pas sa responsabilité.

Dépôt légal – Bibliothèque et Archives nationales du Québec Bibliothèque et Archives Canada, 2022

^{*} Corresponding author: georges.dionne@hec.ca

[©] Poutré, Dionne, Yergeau and CIRRELT, 2022

1 Introduction

Lead-lag relationships have long been a subject of interest in finance. The following are just a few areas that have been explored: stock index futures (Frino & West (2003), Dimpfl & Jung (2012)), cash market and stock index futures (Chan (1992)), stock and stock index futures (Brooks, Garrett, et al. (1999)), stock index and stock index futures (Kawaller et al. (1987), Jong & Nijman (1997), Yang et al. (2012)), stocks (Hou (2007)), spot stock index and stock index futures markets (Herbst et al. (1987), Tse (1995), Judge & Reancharoen (2014)), foreign exchange spot and futures markets (Y.L. Chen & Gau (2010)), and VIX markets (Bollen et al. (2017)). But, the hypothesis that these relationships can potentially be a source of profitable statistical arbitrage is fairly recent. For example, after finding significant lead-lag relationships in NYSE stocks, Curme et al. (2015) discussed the idea that lagged correlations might be exploited by a prediction model. They also believed that the resulting arbitrage opportunities may not be easily exploitable in the presence of market frictions. The same questions were also raised in Basnarkov et al. (2020) in the context of foreign exchange markets. In this paper, we revisit the existence, predictability, and profitability of lead-lag relationships in detail. Our main questions are the following:

- 1. Can lead-lag relationships be identified in the high-frequency prices of arbitrage-linked assets?
- 2. If the answer to question 1 is conclusive, can return in lagging assets be predicted?
- 3. If the answers to questions 1 and 2 are both affirmative, can the predictability of lagging assets be exploited by high-frequency traders (HFTers), even when important market frictions are considered?

Up to now, the profitability of statistical arbitrage from lead-lag relationships with realistic trading behavior has not been well established. Our goal is to demonstrate its economic viability by proposing a new approach based on robust lead-lag indicators, the direction

probability estimation of the lagging asset's return, and the use of LOB information in an high-frequency trading (HFT) arbitrage strategy. We also consider important potential market frictions between multiple exchanges with an application to DAX 30 stocks, all of which are cross-listed in three markets: Xetra in Frankfurt, and Chi-X and BATS, both in London.

Using recent advancements in the estimation of lead-lag, stemming from Hayashi & Yoshida (2005) and Hoffman et al. (2013), we demonstrate that Chi-X led the high-frequency prices of most DAX 30 stocks by mere milliseconds in 2013. This surprising result is in fact in line with other studies empirically demonstrating that the most liquid, actively traded, and least expensive exchange should be the origin of price discovery. This is true in our case, since Chi-X received more quotes and trades for DAX 30 stocks on a daily basis than either Xetra or BATS. Chi-X is also the exchange with the most generous trading rebates and is thus the most competitive option for high-frequency traders, which ultimately establishes Chi-X as the price leader for the cross-listed stocks under study. We also show that all DAX 30 stocks listed at these exchanges are extremely well integrated, because their lags are limited by the speed at which information can travel. This level of precision in the estimation of cross-listed stocks' lead-lag relationships has never been attained before.

Knowing that there is a definitive leader in the prices of cross-listed stocks, we then demonstrate how lagging assets' returns can be predicted accurately using current and past prices observed at two exchanges. A new econometric model, the autoregressive distributed lag multinomial logistic regression, is able to utilize the existing lead-lag relationship between two price processes to predict whether the lagging asset's next return will be positive, null, or negative, with an overall accuracy exceeding 80% out-of-sample. This degree of performance is well maintained throughout our data period, further indicating the robustness of the lead-lag relationship detected in DAX 30 stocks. On our data, the proposed model's accuracy compares favorably with those of models previously suggested in the lead-lag literature, e.g., Huth & Abergel (2014) and Alsayed & McGroarty (2014). It is also a significant departure

from ordinary least square models, because it predicts the probabilities of the lagging asset's next return direction instead of predicting the next return itself. We show that this easier task makes it possible to build a more profitable HFT strategy by detecting more potential arbitrage opportunities with superior accuracy. Moreover, as opposed to popular frameworks based on error correction or vector autoregression models, we do not require a uniform sampling scheme of the price processes, which distinguishes our work from prior studies even further.

Fragmented markets make arbitrage opportunities more abundant for HFTers (Foucault & Biais (2014) and O'Hara (2015)). In this case of cross-listed stocks, whenever a lead-lag movement in a lagging asset takes longer than the usual lag to occur (which is measured in milliseconds), an arbitrage opportunity is revealed. Earlier work on high-frequency lead-lag arbitrage failed to generate a profit due to trading costs created by market orders. This occurred with few exceptions, which we will address later. We empirically demonstrate the impossibility of profiting from the usual mid-quote signal coupled with market orders in the context of high-frequency lead-lag arbitrage. Thus, we propose a different strategy, one that makes use of limit orders, thereby reducing the exchange trading costs while also not having to cover the bid-ask spread at every arbitrage opportunity. Furthermore, the trading signal is based on level 1 prices rather than mid-quotes, leading to better-informed decisions compared to earlier studies. In a scenario where latency, trading costs, and execution-related risks are all taken into consideration, we determine that a high-frequency trader colocated at Chi-X is able to generate a net profit surpassing €1.9 million by arbitraging DAX 30 stocks in 2013 at only two exchanges: Xetra and BATS. The presence of market frictions dramatically impedes the trader's capacity to profit more from the detected lead-lag arbitrage opportunities, and risk management procedures are necessary to obtain a satisfying profitability.

The methodology and results in this paper are important from both the academic and practitioner standpoint. First, we contribute to the ongoing discussion about HFTers' arbi-

trage activities,¹ since the understanding of which is still limited in the empirical research (Y. Chen et al. (2019)). Indeed, our paper demonstrates how HFTs are realistically able to profit from a specific form of statistical arbitrage. Second, we quantify the interconnectedness of international markets in the case of cross-listed stocks by explicitly measuring the time needed between exchanges to incorporate new price information. Third, we further advance the lead-lag literature by providing the first truly profitable high-frequency lead-lag arbitrage strategy and a new econometric model that is able to predict future returns of lagging assets with an accuracy that surpasses earlier models. Furthermore, our framework is applicable to any pair of assets, making it useful for future studies on lead-lag relationships.

Our work falls under the lead-lag arbitrage literature, in which scarcely any studies have attempted to quantify the financial importance of lead-lag relationships. Brooks, Rew, et al. (2001); Huth & Abergel (2014); and Alsayed & McGroarty (2014) are closely related to our paper, especially the last one. However, our study differs from Alsayed & McGroarty (2014) on many points. Firstly, we do not work on a mid-quote basis because, as we show, this leads to suboptimal trading decisions. Each of the three papers above use that setting. We alternatively directly model the best bid and ask price processes, which allows for more precise predictions and better-informed trading decisions. Secondly, we propose an econometric model utilizing all relevant past prices observed in both the lagging and leading assets, instead of a subset of that information. Thirdly, rather than relying on liquidity-taking orders, as in the three above-mentioned papers, we employ liquidity-providing limit orders to avoid important trading costs that render all of their strategies non-viable in practice. It also allows for a more passive trading strategy, which we show to be profitable on our data. Finally, our application covers a new area for lead-lag arbitrage: cross-listed stocks.

The remainder of the paper is organized as follows. Section 2 introduces the literature

¹Refer to the recent Staff Report on Algorithmic Trading in U.S. Capital Markets of the SEC: https://www.sec.gov/tm/reports-and-publications/special-studies/algo_trading_report_2020 and the MiFID II Review Report on Algorithmic Trading of the ESMA: https://www.esma.europa.eu/press-news/esma-news/esma-publishes-mifid-ii-review-report-algorithmic-trading (both accessed August 12, 2022).

on lead-lag relationships, where an emphasis is put on cross-listed stocks, different high-frequency arbitrage strategies, and lead-lag estimation methods in past studies. Section 3 presents the methodology used to locate and quantify lead-lag relationships. It also details the proposed econometric model in conjunction with the new HFT strategy built around it. The section ends with a description of market frictions and how we include them into our estimations. Section 4 is dedicated to the data from Xetra, Chi-X, and BATS, and also presents the latencies and costs we utilize. Section 5 analyzes the empirical results of our methodology and discusses their implications. Section 6 concludes the paper.

2 Literature Review

As discussed in the introduction, lead-lag relationhips have been observed in most financial assets and instruments. The particular case of cross-listed stocks has been studied at an intraday frequency in Grammig et al. (2005); Pascual et al. (2006); Frijns, Gilbert, et al. (2010); Frijns, Gilbert, et al. (2015); Ghadhab & Hellara (2016); and Frijns, Indriawan, et al. (2018). They all analyze cross-listed stock price discovery based on variations of Hasbrouck's information shares (Hasbrouck (1995)) and/or the component shares of Gonzalo & Granger (1995). Grammig et al. (2005) sample 10-second intervals of mid-quote prices of three German firms cross-listed in New York (NYSE) and Frankfurt (Xetra) from August to October 1999, and find that price discovery mostly originated from the home exchange. Pascual et al. (2006) arrive at the same conclusion in the case of five Spanish ADRs listed on the NYSE and SSE at a one-minute resolution in 2000, as do Frijns, Gilbert, et al. (2010) on four Australian and five New Zealand firms from 2002 to 2007 at a minute level. Ghadhab & Hellara (2016) also corrobarate the idea that local markets are dominant for cross-listed stocks, but find that foreign markets contribute more to price discovery for multiple-listed firms, even more so when their trading costs are lower. Other factors affect the origin of price discovery for cross-listed stocks. Indeed, Frijns, Gilbert, et al. (2015) suggest that a

reduced bid-ask spread and a higher trade activity, small trades in particular, have a positive and causal impact on price discovery, from a sample of cross-listed Canadian stocks in the US from 1996 to 2011, at a minute frequency. These recur in Frijns, Indriawan, et al. (2018), which finds a bilateral causality between liquidity in an exchange and its contribution to price discovery. These authors also obtain that algorithmic activity is negatively related to price discovery for Canadian cross-listed stocks in the US from 2004 to 2017. None of the papers mention the possibility of an arbitrageur exploiting these lead-lag relationships, nor do they measure how predictable the lagging assets returns are. We aim to answer these questions by proposing a novel HFT strategy and a new econometric model for cross-listed stocks. Our methodology also considers important limiting factors of arbitrage, mainly, trading costs, latency, and execution-related risks. The proposed model is also computationally simple enough to be used by HFTers in practice.

Very few papers have tried to develop arbitrage strategies or predictive models based on the concept of lead-lag in finance, and none in the context of cross-listed stocks: Judge & Reancharoen (2014) and Li et al. (2022) use daily data; Brooks, Rew, et al. (2001) and Stübinger (2019) focus on uniformly sampled intraday data; and Huth & Abergel (2014) and Alsayed & McGroarty (2014), the closest studies to our paper, also use LOB data. Brooks, Rew, et al. (2001) investigate the lead-lag relationship between the spot index and futures contract of the FTSE 100 at a 10-minute frequency. They are able to predict, one step ahead, the direction of the return in the lagging spot price, with an out-of-sample accuracy approaching 70%, based on a version of the error correction model (ECM) of Engle & Granger (1987). Nonetheless, because of trading costs, their round-trip trade strategy is unable to outperform a passive buy-and-hold strategy. In the same vein, Huth & Abergel (2014) are also not able to profit from the lead-lag relationship they detect in a futures-stock pair, since paying the bid-ask spread at every opportunity is too expensive. Even though their linear regression model predict the next mid-quote return at the next trade of the lagging stock with an accuracy of 60%, the opportunities detected do not cover the market orders costs.

On the other hand, Stübinger (2019) and Alsayed & McGroarty (2014) find economically significant profit-generating strategies by exploiting lead-lag relationships. Stübinger (2019) proposes the "optimal causal path algorithm" to uncover the lead-lag structure between two time series, and then applies it to S&P 500 constituents at a minute level, to identify promising stocks for a pair trading-type strategy. The strategy limits excessive trading by only selecting statistically high returns of the leading stock that also cover the trading costs of market orders. Positions are closed after ℓ minutes, where ℓ is the lag estimated from the optimal causal path algorithm. This trading signal allows the author to significantly outperform a buy-and-hold strategy of the S&P 500 index after transaction costs. But, in a high-frequency setting where lag is measured in milliseconds, as in our study, the trading signal of Stübinger (2019) would result in an insignificant number of trades, since returns at that scale seldom cover the bid-ask spread. Alsayed & McGroarty (2014) profit from lead-lag arbitrage across international futures with a new forecasting framework yielding over 85% accuracy in lagging contracts' mid-quote changes. Their framework is based on the concept of clusters, which are uninterrupted, contiguous observations of prices that allow them to predict mid-quote movements and trade at a high frequency. But, we question the strategy's practical profitability because their profit calculations use mid-quote returns and not actual execution prices. We are proposing a novel high-frequency strategy relying on limit orders to circumvent the profitability issues of earlier studies. Our practical methodology also gets as close as possible to real-life HFT, thus making our results more concrete and accurate. In both Huth & Abergel (2014) and Alsayed & McGroarty (2014), the leading asset leads by mere fractions of a second: around 300 milliseconds in the former and down to 25 milliseconds for a particular pair in the latter. This highlights the importance of newer methodologies enabling sub-second lead-lag estimation.

Considering that today's integrated markets rely heavily on advanced information technology to connect traders and exchanges around the globe, aggregated data at the minute level is not suitable to uncover lead-lag relationships between cross-listed stocks. This is

especially true when exchanges are geographically close. As shown in Budish et al. (2015), the correlation of related instruments only breaks down at a millisecond resolution in wellintegrated markets, even though their correlation seem nearly perfect at a minute level. But, using sub-second data, i.e., trades and quotes (TAQ) from LOB data, to quantify lead-lag relationships has its challenges: it is neither synchronously nor regularly observed. As noted in Hayashi & Yoshida (2005) and Zhang (2011), among others, earlier estimators based on previous-tick interpolation are severely biased whenever the processes are not synchronously observed. This is true for Granger's causality (Granger (1969)) and for Hasbrouck's information share (Hasbrouck (1995)) models when working with HFT data, because correlation estimates decrease when the processes are synchronously sampled at high frequencies. This downward correlation bias effect was first studied in Epps (1979). Furthermore, if the two processes differ in noise, microstructure frictions, or liquidity, these methods will not be consistent (Putninš (2013)). Since 2010, some consistent estimators of lead-lag at a high frequency have been proposed (e.g., Hoffman et al. (2013), Hayashi & Koike (2018)), making it possible to depart from previous-tick interpolation and regular sampling of LOB data. It is now possible to use the LOB as is. We are the first to investigate lead-lag relationships of cross-listed stocks at that level of precision, since past causality methods would not have been robust at that time scale. Being able to work at the sub-second horizon is absolutely necessary in our case, because the geographical proximity of the exchanges allows information to flow between them nearly instantly.

3 Methodology and Framework

We introduce the ideas behind the results presented in Section 5. Even though our application covers cross-listed stocks, the general methodology and framework in this section are applicable to any financial market where a high-frequency trader suspects that a lead-lag relationship exists between any pair of assets.

Subsection 3.1 details how we find lead-lag relationships between processes and how to quantify their strength. Subsection 3.2 proposes an econometric model able to exploit an existing lead-lag relationship by predicting the lagging process' future directional movements from past information on the leading process. Subsection 3.3 presents an HFT strategy created from the econometric model predictions. Finally, subsection 3.4 is dedicated to the market frictions we consider when computing our trading profits.

3.1 Lead-Lag Relationships

There are two main schools of thought as regards the ways of mathematically defining and detecting lead-lag relationships: causality methods (e.g., Granger (1969)) or correlation methods (e.g., Herbst et al. (1987)). The latter approach makes it possible to explicitly measure the timing relationship between time series, which provides valuable information in a trading context. Following that literature, there exists a lead-lag relationship in a pair of stochastic processes ($\{X_t\}, \{Y_t\}$) with observations ($\{x_t\}, \{y_t\}$) whenever their cross-correlation with lag ℓ , $\operatorname{Corr}(X_t, Y_{t+\ell})$, is statistically different from 0 for any $\ell \neq 0$. The optimal lag ℓ^* is defined as

$$\ell^* \equiv \underset{\ell \in \mathbb{R}}{\operatorname{arg\,max}} |\operatorname{Corr}(X_t, Y_{t+\ell})| = \underset{\ell \in \mathbb{R}}{\operatorname{arg\,max}} |\rho_{X,Y}(\ell)|,$$

where $\rho_{X,Y}(\ell)$ is the lagged Pearson correlation coefficient $\rho_{X,Y}(\ell) \equiv \frac{\operatorname{Cov}(X_t, Y_{t+\ell})}{\sqrt{\operatorname{Var}(X_t)\operatorname{Var}(Y_t)}}$, $\operatorname{Cov}(X_t, Y_{t+\ell})$ is the lagged cross-covariance of processes $(\{X_t\}, \{Y_t\})$, and $\operatorname{Var}(\cdot)$ is their variance. Whenever $\ell^* \neq 0$, the relationship between $\{X_t\}$ and $\{Y_t\}$ is not contemporaneous and it establishes that there is lead-lag between the processes. When $\ell^* > 0$, $\{X_t\}$ leads $\{Y_t\}$ and vice versa for $\ell^* < 0$. Knowledge of the leader at t can potentially be exploited to forecast the lagging process at $t + \ell^*$.

In this paper, we rely on high-frequency data, which is notable for being non-synchronous and irregularly observed. "Non-synchronous" means that the two processes are observed at

different times, and "irregularly observed" refers to irregular intervals between observation times of the processes. These features drive us to depart from older lead-lag estimation methods used in the literature, as mentioned earlier in Section 2. Hayashi & Yoshida (2005) propose a covariance estimator for non-synchronous and irregularly observed diffusion processes, resulting in the following consistent cross-correlation estimator:

$$\hat{\rho}_{X,Y}^{HY} = \frac{\sum_{i} \sum_{j} \Delta X(I_i^X) \Delta Y(I_j^Y) \mathbb{1}_{\{I_i^X \cap I_j^Y \neq \emptyset\}}}{\sqrt{\sum_{i} [\Delta X(I_i^X)]^2 \sum_{j} [\Delta Y(I_j^Y)]^2}},$$

where

$$\mathbb{1}_{\{A\}} = \begin{cases} 1, & \text{if A is true,} \\ 0, & \text{if A is false} \end{cases}$$

is the indicator function. The processes $(\{X_t\}, \{Y_t\})$ have discrete observation times $0 = t_1^X < t_2^X < \cdots < t_n^X = T^X$ and $0 = t_1^Y < t_2^Y < \cdots < t_m^Y = T^Y$ with intervals $I_i^X = (t_{i-1}^X, t_i^X], \ I_j^Y = (t_{j-1}^Y, t_j^Y]$ and $\Delta X(I_i^X) = x_{t_i^X} - x_{t_{i-1}^X}, \ \Delta Y(I_j^Y) = y_{t_j^Y} - y_{t_{j-1}^Y}$. Hoffman et al. (2013) extended this estimator to include the lag ℓ :

$$\hat{\rho}_{X,Y}^{HY}(\ell) = \frac{\sum_i \sum_j \Delta X(I_i^X) \Delta Y(I_j^Y) \mathbbm{1}_{\{I_i^X \cap (I_j^Y)_\ell \neq \emptyset\}}}{\sqrt{\sum_i [\Delta X(I_i^X)]^2 \sum_j [\Delta Y(I_i^Y)]^2}}$$

where $(I_j^Y)_{\ell} = (t_{j-1}^Y + \ell, t_j^Y + \ell]$. This makes it possible to obtain a practical and unbiased estimation of ℓ^* on HFT data:

$$\hat{\ell}^* = \arg\max_{\ell \in \mathbb{R}} |\hat{\rho}_{X,Y}^{HY}(\ell)|,$$

which is the estimator used in this paper. In order to quantify the overall side and strength of the lead-lag relationship, Huth & Abergel (2014) introduce the Lead-Lag Ratio (LLR)

measuring the asymmetry of the cross-correlation function:

$$LLR_{X,Y} \equiv \frac{\sum_{g \in \mathcal{G}} \hat{\rho}_{X,Y}^{HY}(\ell_g)^2}{\sum_{g \in \mathcal{G}} \hat{\rho}_{X,Y}^{HY}(-\ell_g)^2}$$

for \mathcal{G} , a discrete time grid of positive lags. Whenever $LLR_{X,Y} > 1$, $\{X_t\}$ leads $\{Y_t\}$ and the higher $LLR_{X,Y}$ is, the more $\{X_t\}$ leads $\{Y_t\}$. This statistic is also applied to detect lead-lag relationships in our data.

3.2 Econometric Model

We concentrate on the models of Huth & Abergel (2014) and Alsayed & McGroarty (2014) since they are the only studies whose methodologies are directly developed on unsampled LOB data. Huth & Abergel (2014) are predicting the direction of the mid-quote move (up or down) at the next trade of the lagging mid-quote process $\{Y_t\}$ by taking the sign of a linear regression that uses the leader's past mid-quote moves as the only exogenous variables, like so:

$$\widehat{R}_{j}^{Y} \equiv \operatorname{sign}(\widehat{\Delta Y}(I_{j}^{Y})) = \operatorname{sign}\left(\sum_{k=1}^{p} \beta_{k} \sum_{i:t_{i}^{X} < t_{j-1}^{Y}} \Delta X(I_{i}^{X}) \mathbb{1}_{\{I_{i}^{X} \cap (I_{j}^{Y})_{\ell_{k}} \neq \emptyset\}}\right),$$

where p is the last statistically significant lag. They set $\beta_k = \hat{\rho}_{X,Y}^{HY}(\ell_k)$ and achieve around 60% directional accuracy on test days. The model's core idea is a binary classification, when in fact, a logistic regression would be more appropriate than taking the sign of a model that is designed for a harder prediction problem. Predictions that fall close to 0 can also be problematic since they lie around the model's decision boundary, where predictions are most uncertain (Nguyen et al. (2022)). Adding a null prediction seems necessary for HFT whenever that occurs. Null predictions have been considered in the next contribution.

Alsayed & McGroarty (2014) define *clusters* as sets of contiguous process variations uninterrupted by variations of a second process observed in parallel. They define $C_{i,n}^{X} \mid i, n \in \mathbb{R}$

 \mathbb{N}^+ as the set of clusters of process $\{X_t\}$, where the subscript i refers to the cluster index and n the variation index within each cluster. The same definition holds for process $\{Y_t\}$. Figure 1 illustrates the concept of clusters.

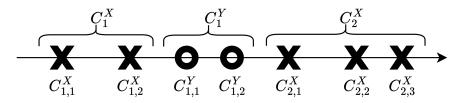


Figure 1: Time-line illustration of dual process clusters. Observations of process $\{X_t\}$ are marked by an "X" and those of $\{Y_t\}$ are marked by an "O." Taken from Alsayed & McGroarty (2014).

Suppose that $\{X_t\}$ leads $\{Y_t\}$, and define $\overline{C}_{i,n}$ as the mid-quote returns of both processes, Alsayed & McGroarty (2014) predict the next cluster's direction of the lagging asset, $R_{\overline{C}_i^Y} \equiv \operatorname{sign}\left(\sum_n \overline{C}_{i,n}^Y\right)$, with the following rule:

$$\widehat{R}_{\overline{C}_{i}^{Y}} = \begin{cases} +1, & \text{if } \max_{n} \left(\overline{C}_{i,n}^{X} \right) \geq K^{AM} \\ -1, & \text{if } \min_{n} \left(\overline{C}_{i,n}^{X} \right) \leq -K^{AM} \\ 0, & \text{otherwise,} \end{cases}$$

where $K^{AM} \in \mathbb{R}_0^+$ is a preset threshold. They achieve a directional accuracy in excess of 85% on pairings of S&P 500, FTSE 100, and DAX futures contracts in 2012. This high level of accuracy can be explained by the high $LLR_{X,Y}$ in the three asset pairs studied. Only relying on the leader's latest cluster might be hazardous for asset pairs with a weaker lead-lag relationship.

Huth & Abergel (2014) and Alsayed & McGroarty (2014) both offer interesting predictive models that are able to exploit HFT lead-lag relationships in their respective financial contexts. The use in Huth & Abergel (2014) of the leading process' past relevant information, the simplicity of the Alsayed & McGroarty (2014) model, and the trader's ability

to set a confidence threshold are all important qualities in HFT econometric models. We extend their contributions by proposing a model that takes into account the aforementioned overlooked aspects. Following Alsayed & McGroarty (2014), we set clusters of the leading price process as $C_i^X = \left\{C_{i,j}^X \mid j=1,\ldots,n_i^X \in \mathbb{N}^+\right\}$ and the lagging price process' as $C_i^Y = \left\{C_{i,j}^Y \mid j=1,\ldots,n_i^Y \in \mathbb{N}^+\right\}$, where $i=1,2,\ldots,N$ for N the number of clusters, and $C_{i,j}^X = \Delta X \left(I_{\sum_{k < i} n_k^X + j}^X\right)$, $C_{i,j}^Y = \Delta Y \left(I_{\sum_{k < i} n_k^Y + j}^Y\right)$ the absolute variations of the two price processes (any price process, not necessarily mid-quote). We define $r_{C_i^X} = \sum\limits_{j=1}^{n_i^X} C_{i,j}^X$ as the total price process variation within cluster C_i^X and the same definition applies for $\{Y_t\}$. Without loss of generality, we assume that the first cluster we observe is from $\{X_t\}$, and the last one is from $\{Y_t\}$. We are interested in predicting the direction of $r_{C_i^Y}$ based on past observations of $(\{X_t\}, \{Y_t\})$, i.e.,

$$R_{C_i^Y} \equiv \text{sign}\left(r_{C_i^Y}\right) = \begin{cases} +1, & \text{if } r_{C_i^Y} > 0 \\ 0, & \text{if } r_{C_i^Y} = 0 \\ -1, & \text{if } r_{C_i^Y} < 0. \end{cases}$$

To do so, we propose the autoregressive distributed lag multinomial logistic regression (ADLMLR) to model $R_{C_i^Y}$. It generalizes the logistic models for autoregressive binary variables introduced in Bonney (1987) in two ways. Firstly, it departs from a binary dependent variable to a multicategorical one, allowing for the modeling of a larger spectrum of systems. Secondly, $\{Y_t\}$ is not only autoregressive, it is autoregressive with a distributed lag for $\{X_t\}$, thus incorporating past values of both processes. This model is an important departure from conventional approaches based on error correction models (ECM) (for example, Engle & Granger (1987), Hasbrouck (1995), Brooks, Rew, et al. (2001), Pascual et al. (2006), Frijns, Gilbert, et al. (2010), Yang et al. (2012), Judge & Reancharoen (2014)) or vector autoregressive models (VAR) (see Hou (2007), Dimpfl & Jung (2012)) since it does not re-

quire the processes to be synchronously and regularly observed in time, thanks to the use of clusters. We also depart from an ordinary least squares (OLS) framework to a probabilistic one, where we are interested in predicting the probability of the class of the next return's direction (positive, neutral, or negative) instead of quantifying the return itself. This probabilistic task is easier to accomplish, hence the model predictions are more robust. As we will show, this leads to a greater profitability potential when incorporated into an HFT strategy.

The proposed ADLMLR model for $R_{C_i^Y}$ is as follows. Let

$$(R_{C_i^Y} \mid \mathbf{p}_i = [p_{i,-1} \ p_{i,0} \ p_{i,+1}]) \sim \text{Multinouilli}(p_{i,-1}, p_{i,0}, p_{i,+1})$$

where $p_{i,\cdot} \in [0,1]$, $\sum p_{i,\cdot} = 1 \ \forall i$, are the conditional probabilities of their respective return direction based on the past observations of $(\{X_t\}, \{Y_t\})$. Supposing a (auto)dependence lag of order $D \in \mathbb{N}^+$ for $\{Y_t\}$, we have

$$\begin{aligned} p_{i,-1} &= P\Big(R_{C_i^Y} = -1 \mid r_{C_{i-D:i-1}^Y}, r_{C_{i-D+1:i}^X}\Big), \\ p_{i,0} &= P\Big(R_{C_i^Y} = 0 \mid r_{C_{i-D:i-1}^Y}, r_{C_{i-D+1:i}^X}\Big), \\ p_{i,+1} &= P\Big(R_{C_i^Y} = +1 \mid r_{C_{i-D:i-1}^Y}, r_{C_{i-D+1:i}^X}\Big), \end{aligned}$$

where $r_{C_{i-D:i}} = \{r_{C_{i-D}}, r_{C_{i-D+1}}, \dots, r_{C_{i-1}}, r_{C_i}\}$. We define the conditional probabilities from the *logit* function with an autoregressive distributed lag-like model:

$$\ln\left(\frac{p_{i,-1}}{p_{i,+1}}\right) = \alpha_{-1} + \sum_{j=0}^{D-1} \beta_{j,-1} r_{C_{i-j}^X} + \sum_{j=1}^{D} \gamma_{j,-1} r_{C_{i-j}^Y},$$

$$\ln\left(\frac{p_{i,0}}{p_{i,+1}}\right) = \alpha_0 + \sum_{j=0}^{D-1} \beta_{j,0} r_{C_{i-j}^X} + \sum_{j=1}^{D} \gamma_{j,0} r_{C_{i-j}^Y}.$$

Since we also have $\sum p_{i,\cdot} = 1$, we can find the conditional probabilities:

$$p_{i,-1} = \frac{e^{\theta_{i,-1}}}{1 + e^{\theta_{i,-1}} + e^{\theta_{i,0}}},$$

$$p_{i,0} = \frac{e^{\theta_{i,0}}}{1 + e^{\theta_{i,-1}} + e^{\theta_{i,0}}},$$

$$p_{i,+1} = \frac{1}{1 + e^{\theta_{i,-1}} + e^{\theta_{i,0}}},$$

where

$$\theta_{i,-1} = \alpha_{-1} + \sum_{j=0}^{D-1} \beta_{j,-1} r_{C_{i-j}^X} + \sum_{j=1}^{D} \gamma_{j,-1} r_{C_{i-j}^Y},$$

$$\theta_{i,0} = \alpha_0 + \sum_{j=0}^{D-1} \beta_{j,0} r_{C_{i-j}^X} + \sum_{j=1}^{D} \gamma_{j,0} r_{C_{i-j}^Y}.$$

The parameters of the model $\Theta = \{\alpha_{-1}, \alpha_0, \beta_{0,-1}, \dots, \beta_{D-1,-1}, \beta_{0,0}, \dots, \beta_{D-1,0}, \gamma_{1,-1}, \dots, \gamma_{D,-1}, \gamma_{1,0}, \dots, \gamma_{D,0}\}$ are found by maximum likelihood estimation of

$$\mathcal{L}(\Theta) = \prod_{i=D}^{N} (p_{i,-1})^{\mathbb{I}} \left\{ {R_{C_i^Y}}^{=-1} \right\} (p_{i,0})^{\mathbb{I}} \left\{ {R_{C_i^Y}}^{=0} \right\} (p_{i,+1})^{\mathbb{I}} \left\{ {R_{C_i^Y}}^{=+1} \right\},$$

so that

$$\widehat{\Theta} = \operatorname*{arg\,max}_{\Theta \in \mathbb{R}^{4D+2}} \mathcal{L}(\Theta).$$

We use the BFGS algorithm of Broyden (1970), Fletcher (1970), Goldfarb (1970), and Shanno (1970) to solve for $\widehat{\Theta}$. The largest predicted probability in vector $\widehat{\mathbf{p}}_i = [\widehat{p}_{i,-1} \ \widehat{p}_{i,0} \ \widehat{p}_{i,+1}]$ determines the direction of the total variation in cluster C_i^Y :

$$\widehat{R}_{C_i^Y} = \begin{cases} +1, & \text{if } (\max(\widehat{\mathbf{p}}_i) = \widehat{p}_{i,+1}) \land (\widehat{p}_{i,+1} \ge K) \\ 0, & \text{if } \max(\widehat{\mathbf{p}}_i) = \widehat{p}_{i,0} \\ -1, & \text{if } (\max(\widehat{\mathbf{p}}_i) = \widehat{p}_{i,-1}) \land (\widehat{p}_{i,-1} \ge K), \end{cases}$$

16

where $K \in [0, 1]$ is a preset decision threshold controlling the minimum confidence needed to make a prediction.

3.3 High-Frequency Arbitrage Strategy

With market orders, Brooks, Rew, et al. (2001) and Huth & Abergel (2014) are not able to profit from their predictions, as paying the bid-ask spread at every opportunity is prohibitive for a HFTer, even more so considering exchange trading costs. Predicting the direction of mid-quote movement is also not the most practical way of building an HFT strategy since orders cannot be executed at that price — another problem discussed in Huth & Abergel (2014). To circumvent these issues, we are predicting the direction of variations in the best bid and best ask prices based on the econometric model introduced in the previous subsection. In other words, a first model instance is used for the best bid price process and a second one is dedicated to the best ask. We are also relying on limit orders to reduce trading costs.

We assume an existing lead-lag relationship between a leader $\{X_t^{Bid/Ask}\}$ and a lagging process $\{Y_t^{Bid/Ask}\}$, which are the best bid/ask price processes. We also assume that our econometric model is able to utilize that relationship to generate adequate predictions. Based on these assumptions, we are interested in profiting from the predicted directions in clusters of $\{Y_t^{Bid/Ask}\}$: $\hat{R}_{C_i^{Y_Bid/Ask}}$. For a tick size of δ , the novel HFT strategy is as follows:

• Bid price process:

- When $\hat{R}_{C_i^{Y^{Bid}}} = -1$, do all actions at the same time:
 - 1. Send a marketable sell limit order of volume V_i^{Bid} at the current value of $\{Y_t^{Bid}\}$;
 - 2. Send a buy limit order of volume V_i^{Bid} at the current value of $\{Y_t^{Bid}\}$ minus δ :

- 3. Send a stop buy limit order of volume V_i^{Bid} with stop and limit prices equal to the current value of $\{Y_t^{Bid}\}$ plus 2δ .
- When $\hat{R}_{C_i^{Y^{Bid}}} \in \{0, 1\}$: do nothing.
- When a position has been open for M minutes, send a market buy order to close.

• Ask price process:

- When $\hat{R}_{C_{\cdot}^{Y^{Ask}}} = 1$, do all actions at the same time:
 - 1. Send a marketable buy limit order of volume V_i^{Ask} at the current value of $\{Y_t^{Ask}\}$;
 - 2. Send a sell limit order of volume V_i^{Ask} at the current value of $\{Y_t^{Ask}\}$ plus δ ;
 - 3. Send a stop sell limit order of volume V_i^{Ask} with stop and limit prices equal to the current value of $\{Y_t^{Bid}\}$ minus 2δ .
- When $\hat{R}_{C_i^{Y^{Ask}}} \in \{-1, 0\}$: do nothing.
- When a position has been open for M minutes, send a market sell order to close.

A short (long) position is open when the marketable sell (buy) limit order hits the market and the buy (sell) limit order tries to close it whenever the lagging process $\{Y_t^{Bid}\}$ ($\{Y_t^{Ask}\}$) moves in the predicted direction. This allows us to capture a potential profit of δ when our econometric model makes a good prediction. No new position is open until the previous one has been closed. The stop limit orders are employed for risk management in the case of a wrong prediction; the same goes for closing market orders. Additional details of the strategy are presented in Appendix A.

3.4 Market Frictions: Latency, Risks, and Costs

In order to be as practical as possible, we use the Deltix QuantOffice trading software suite. This software only manages back-office operations and replays the LOB messages for backtesting purposes, letting us get closer to real-life high-frequency trading. It is possible to

bypass the software and implement an equivalent testing program. We utilize the professional suite to ensure the quality of the results.

Latency is of paramount importance in HFT, as shown in Poutré et al. (2021). So, we use a simplified version of their methodology to account for latency in our empirical results. By latency, we mean the total time it takes for a trader to interact with the market when new information arrives. Hasbrouck & Saar (2013) measure latency on three components: the time it takes for a trader to learn about an event, to generate a response, and for the exchange to act on that response. Considering an HFT colocated at the leading exchange, the first two components of latency are the amount of time required for information generated at a lagging exchange to arrive and its treatment by the HFTer's server and trading algorithm. This is due to the finite speed of light causing a delay in the observed LOB between the source of information (lagging exchange) and its point of observation (leading exchange). To replicate that relativistic effect for a HFTer, we wait for an amount of time equal to the true one-way information transportation time plus its treatment time before entering the lagging exchange's data into the HFT strategy, thus delaying it. So, for a HFTer colocated at the leading exchange, it is as if its trading algorithm only observes past LOB states of the geographically distant lagging exchange, as it would in practice. Moving forward, this will be referred to as the first half of latency.

The last component of latency, which we will refer to as the second half of latency, is treated similarly. When the HFT strategy of Section 3.3 generates a trade signal, the orders are only sent to the execution engine after a time delay that corresponds to the same one-way information transportation time between exchanges, plus the receiving exchange's matching engine delay. So, a HFTer cannot interact infinitely rapidly with a geographically distant lagging exchange, as is the case in practice. For convenience, we assume that the HFT server is able to process a stream of level 1 data with the same efficiency as an exchange server. This allows us to use the same total latency value for the first and second halves of latency. In the next section, Table 3 presents the latency values employed.

The high-frequency strategy is exposed to both execution and non-execution risks since it utilizes market and limit orders. Those risks are taken into account using a set of professional rules determining if, when, and at what price the orders sent would have been executed in practice. The details are presented in Poutré et al. (2021). We also compute exchange trading costs after an order's execution, which are shown in Table 4 of the next section. Liquidity removal costs for marketable limit and market orders, and liquidity-providing costs for limit orders are taken into account.

4 Data

DAX 30 (which was extended to DAX 40 on November 24, 2020) is a German stock index containing 30 of the country's largest blue chip companies. Table 1 lists its constituents in 2013, and Table 2 details some of their stylized facts. Xetra, operated by Deutsche Börse AG at the Frankfurt Stock Exchange, is the reference order-driven trading venue for German stocks and has normal trading hours of 9:00 a.m. to 5:30 p.m. CET.² Chi-X Europe, also an order-driven exchange, is a cost-effective pan-European alternative to the largest European exchanges, with continuous trading hours between 8:00 a.m. and 4:30 p.m. GMT, located in London. Finally, BATS Europe (Better Alternative Trading System) is another London-based pan-European stock exchange, founded in 2008. BATS Europe was a direct competitor to Chi-X Europe, with the same normal trading hours, but it ultimately acquired the latter in 2011.

Our data covers DAX 30 stocks in the three European exchanges listed above: Xetra, Chi-X, and BATS, and spans six months in 2013, from February to July, inclusively, thus covering 125 trading days. Xetra's raw data contains every market event sent by the exchange, and

²Xetra offers the "continuous trading with auctions" service for its more liquid securities. Call auctions occur three times in a regular trading day for DAX 30 stocks: from 8.50 am to 9.00 am at the earliest (opening auction), from 1:00 p.m. to 1:02 p.m. at the earliest (intraday auction), and from 5:30 p.m. to 5:35 p.m. at the earliest (closing auction), with random end times. Continuous trading occurs in between auctions and only these periods are used in our study. See https://www.xetra.com/xetra-en/trading/trading-models/continuous-trading-with-auctions for the detailed trading models of Xetra.

we use the Xetra Parser software of Bilodeau (2013) to rebuild the first level of the LOB at microsecond precision for each update. The timestamps are then rounded to the nearest greater millisecond, for use in conjunction with the following data sets. The data of Chi-X and BATS was acquired from BEDOFIH (Base Européenne de Données Financières à Haute Fréquence) and it contains the trades and quotes at a millisecond precision of the first 20 LOB levels, but only the first level is used in this study. The London-based exchanges lag one hour behind Xetra because of different time zones, but all their normal trading hours overlap completely, from opening to closing.

Table 1: DAX 30 constituents from February to July 2013.

Ticker	Company	$\begin{array}{c} {\bf Prime~Standard} \\ {\bf Sector} \end{array}$
ADS	Adidas	Consumer
ALV	Allianz	Insurance
BAS	BASF	Chemicals
BAYN	Bayer	Chemicals
BEI	Beiersdorf	Consumer
BMW	$_{ m BMW}$	Automobile
CBK	Commerzbank	Banks
CON	Continental	Automotive
DAI	Daimler AG	Automobile
DB1	Deutsche Börse	Financial Services
DBK	Deutsche Bank	Banks
DPW	Deutsche Post	Transportation & Logistics
DTE	Deutsche Telekom	Telecommunication
EOAN	E.ON	Utilities
FME	Fresenius Medical Care	Pharma & Healthcare
FRE	Fresenius	Pharma & Healthcare
HEI	HeidelbergCement	Construction
HEN3	Henkel	Consumer
IFX	Infineon Technologies	Technology
$_{ m LHA}$	Deutsche Lufthansa	Transportation & Logistics
LIN	Linde	Chemicals
LXS	Lanxess	Chemicals
MRK	Merck	Pharma & Healthcare
MUV2	Munich Re	Insurance
RWE	RWE	Utilities
SAP	SAP	Software
SDF	K+S	Chemicals
SIE	Siemens	Industrial
TKA	Thyssenkrupp	Industrial
VOW3	Volkswagen AG	Automobile

Table 2: Stylized facts of the DAX 30 stocks from February to July 2013.

			Xetra			Chi-X			BATS	
Ticker	Market Cap (\$B)	Daily Trades	Daily Quotes	Daily Volume	Daily Trades	Daily Quotes	Daily Volume	Daily Trades	Daily Quotes	Daily Volume
ADS	18.62	4 065.37	45 892.78	717 000.01	4 754.04	90 547.10	351 458.26	926.17	29 146.06	58 485.46
ALV	62.80	4 750.37	63 093.81	1 568 537.26	4 812.42	83 739.54	498 074.92	2 079.18	45 718.41	166 271.06
BAS	86.42	7 924.10	95 070.57	2 481 711.35	9 282.54	170 845.96	1 038 437.31	2 434.26	77 506.34	196 013.78
BAYN	78.62	92.789 9	76 045.05	1 661 952.61	10 481.14	157 124.54	935 971.42	1 764.42	58 777.43	127 529.10
BEI	15.28	2 196.01	35 603.93	379 020.22	2 721.87	63 721.97	202 624.60	432.15	22 821.12	25 154.20
BMW	50.68	5 919.62	73 191.91	1 483 157.74	7 250.10	122 096.66	651 476.35	1 484.31	52 993.49	133 672.82
CBK	9.10	7 638.83	64 760.41	30 018 813.68	4 709.13	93 422.61	4 263 311.16	1 221.26	37 149.70	951 537.95
CON	19.05	3 224.14	44 399.19	429 689.75	3 124.57	76 207.83	167 750.59	806.37	25 400.49	42 794.27
DAI	48.04	9 351.49	92 221.54	3 627 361.09	10 005.53	168 268.54	1 376 246.22	1 750.92	63 342.74	157 744.60
DB1	11.24	3 100.38	38 989.17	650 748.07	2 236.83	66 416.24	192 806.29	433.70	21 276.93	28 260.58
DBK	40.49	11 003.10	119 713.20	5 723 773.42	12 085.97	211 213.81	2 336 862.62	2 819.78	105 425.97	443 193.01
DPW	21.85	3 039.34	35 751.58	3 120 529.90	4 083.18	63 482.83	1 564 405.99	1 229.61	29 143.98	373 672.02
DTE	40.43	6 725.98	62 365.61	12 449 292.22	8 727.14	161 058.58	4 918 937.39	1 458.01	71 097.87	834 711.04
EOAN	29.26	5 587.51	64 101.83	9 228 846.25	5 407.94	85 763.46	2 751 795.26	1 610.38	45 003.34	622 245.14
FME	21.21	2 807.30	40 390.46	700 928.89	3 695.55	124 150.12	334 206.74	1 133.18	52 963.98	97 659.41
FRE	16.90	2 711.75	33 894.09	340 475.18	3 680.93	69 445.98	208 713.06	422.45	17 585.19	23 680.45
HEI	9.35	3 317.76	39 276.53	701 370.92	3 524.97	73 321.34	318 912.25	611.42	19 791.14	46 476.07
HEN3	32.19	2 676.42	41 266.30	465 748.64	3 205.38	70 077.32	243 584.49	457.59	24 517.36	36 561.23
IFX	7.17	4 376.42	44 864.96	6 605 088.00	3 946.65	97 041.22	2 250 187.47	984.75	41 728.13	582 747.08
LHA	7.13	2 953.59	36 487.69	2 585 342.06	2 811.82	51 522.81	803 350.74	761.57	19 633.18	209 178.17
LIN	32.42	2 296.01	43 861.00	381 474.56	2 803.41	62 408.79	172 591.52	1 293.37	33 669.54	68 399.42
TXS	00.9	4 184.40	43 147.40	823 462.50	3 252.21	74 075.39	231 579.72	362.42	18 749.78	21 017.78
MRK	23.63	1 392.85	24 840.28	192 377.91	1 906.78	29 967.90	95 725.38	578.02	16 777.25	19 133.98
MUV2	24.40	2 929.64	50 244.27	563 913.20	3 408.33	69 053.92	226 159.97	1 258.56	36 379.85	66 005.40
RWE	20.81	5 389.74	63 971.63	2 909 747.86	5 284.01	102 906.34	928 932.98	920.52	39 324.37	121 170.85
SAP	95.68	6 538.16	67 550.11	2 476 079.29	8 518.55	150 156.54	1 256 262.95	3 144.94	94 518.34	365 707.80
SIE	91.61	7 861.28	72 557.95	2 069 163.66	12 098.28	190 943.03	1 072 561.42	3 015.94	102 190.10	196 583.27
TKA	9.95	3 556.34	41 221.83	3 014 566.10	3 291.10	54 980.92	918 368.38	622.98	22 309.68	142 966.09
VOW3	84.29	5 059.38	61 500.74	936 956.81	5 180.32	89 913.40	321 970.15	2 306.03	57 458.02	115 518.84

22

Table 3 details the latency to generate our results,³ and Table 4 shows the trading costs of the three exchanges in 2013.⁴ Table 5 documents the rules used by Xetra to determine stocks' tick sizes.⁵ Chi-X and BATS subsequently use the same tick sizes for cross-listed stocks also traded at Xetra.

Table 3: Latency for the two exchanges links used in the strategy.

Link	One-Way Transportation Latency (ms)	Exchange Latency (ms)	Total Latency (ms)	Total Latency Used (ms)
Chi-X / Xetra	4.15	1.10	5.25	5
Chi-X / BATS	~ 0	0.165	0.165	1

Table 4: Trading costs associated with sending liquidity-removing and liquidity-providing orders at Xetra, Chi-X, and BATS in 2013.

Exchange	Liquidity Removal	Liquidity Providing
Exchange	(bps)	(bps)
Xetra	0.36	0.36
Chi-X	0.30	(0.15)
BATS	0.15	0.00

Table 5: Tick size δ rules at Xetra

Price Range $(\mathbf{\epsilon})$	$\delta\ ({\bf \in})$
[0, 10)	0.001
[10, 50)	0.005
[50, 100)	0.01
$[100,\infty)$	0.05

³Table 3 presents latencies found from multiple sources. Note that Chi-X and BATS servers are located in Equinix Slough (LD4), 32km west of Central London, and Xetra servers are in Frankfurt (FR2). Also note that one-way transportation latency is half of a round trip. Sources used are: https://www.marketsmedia.com/extent-of-adoption-of-microwave-technology-in-europe-revealed (Chi-X/Xetra one-way on fiber optics to be conservative), Deutsche Börse Group (2013) (Xetra exchange latency), and https://cdn.cboe.com/resources/press_releases/BATS_Europe_Latency_Update_FINAL.pdf (BATS exchange latency). Total latencies are rounded to the nearest non-zero integer.

⁴Deutsche Börse Group (2012) contains the trading costs of DAX stocks at Xetra, and https://www.cboe.com/europe/equities/notices/41029/fee_schedule/ the trading costs of Chi-X and BATS. All trading costs are effective January 2, 2013.

⁵https://www.xetra.com/xetra-en/trading/trading-models/trading-parameter-tick-size. All websites referenced in this section were accessed on September 7, 2022.

5 Results and Analysis

5.1 Empirical Lead-Lag Relationships

Table 6 presents the mid-quote lead-lag estimation of Chi-X/Xetra and Chi-X/BATS cross-listed stocks on our data with the discrete time grid $\mathcal{G} = \{0, 1, ..., 50, 55, ..., 100, 200, ..., 1000, 2000, ..., 15000\}$ ms.

Table 6: Mid-quote lead-lag estimation using the Hoffman et al. (2013) estimator and Huth & Abergel (2014) $LLR_{X,Y}$ for the links Chi-X/Xetra and Chi-X/BATS on our data.

		Chi-X	/ Xetra			$\mathbf{Chi}\text{-}\mathbf{X}$	/ BATS	
Ticker	Leader	$LLR_{X,Y}$	$\widehat{\ell}^* \; (\mathrm{ms})$	$\widehat{ ho}_{X,Y}^{HY}(\widehat{\ell}^*)$	Leader	$LLR_{X,Y}$	$\widehat{\ell}^* \; (\mathrm{ms})$	$\widehat{ ho}_{X,Y}^{HY}(\widehat{\ell}^*)$
ADS	Chi-X	1.15	10	0.025	Chi-X	2.94	4	0.034
ALV	Chi-X	2.12	8	0.046	Chi-X	4.00	2	0.157
BAS	Chi-X	1.81	8	0.034	Chi-X	3.32	1	0.039
BAYN	Chi-X	1.93	9	0.065	Chi-X	1.36	2	0.065
BEI	Chi-X	1.07	6	0.059	Chi-X	1.64	2	0.154
BMW	Chi-X	1.21	6	0.094	Chi-X	2.83	4	0.098
CBK	Chi-X	2.21	10	0.077	Chi-X	3.36	1	0.034
CON	Chi-X	1.37	7	0.039	Chi-X	1.89	10	0.033
DAI	Chi-X	1.35	7	0.052	Chi-X	1.07	1	0.051
DB1	Chi-X	1.25	5	0.031	Chi-X	3.58	2	0.120
DBK	Chi-X	1.73	5	0.100	Chi-X	2.81	4	0.105
DPW	Chi-X	1.85	8	0.060	Chi-X	2.77	1	0.060
DTE	Chi-X	2.34	9	0.039	Chi-X	2.12	1	0.206
EOAN	Chi-X	3.98	7	0.030	Chi-X	1.31	0	0.038
FME	Chi-X	1.19	7	0.035	Chi-X	2.89	2	0.032
FRE	Chi-X	1.01	9	0.025	Chi-X	2.16	1	0.085
HEI	Chi-X	1.53	6	0.033	Chi-X	1.07	1	0.306
HEN3	-	-	-	-	Chi-X	7.26	1	0.047
IFX	Chi-X	1.26	7	0.034	Chi-X	2.38	3	0.045
LHA	Chi-X	1.29	6	0.072	Chi-X	7.76	1	0.138
LIN	Chi-X	2.20	8	0.063	Chi-X	1.93	1	0.087
LXS	Chi-X	1.12	10	0.035	Chi-X	2.49	10	0.026
MRK	Chi-X	1.48	7	0.088	Chi-X	1.80	1	0.094
MUV2	Chi-X	1.90	8	0.019	Chi-X	2.89	2	0.061
RWE	Chi-X	1.27	8	0.032	-	-	-	-
SAP	Chi-X	1.56	8	0.062	Chi-X	1.30	0	0.100
SIE	Chi-X	1.92	7	0.064	Chi-X	1.55	0	0.144
TKA	Chi-X	1.59	7	0.047	Chi-X	1.55	1	0.100
VOW3	Chi-X	1.69	8	0.021	Chi-X	1.69	3	0.044

Chi-X leads almost every DAX 30 cross-listed stock also quoted at Xetra and BATS. Exceptions are HEN3 and RWE, where no definitive lead-lag relationship exists between Chi-X/Xetra and Chi-X/BATS, respectively. These stocks are excluded from the rest of the

section. An important observation is that $\hat{\ell}^*$ (measured in milliseconds) is lower-bounded by the actual latency observed between the markets in 2013, i.e., around 4–5 milliseconds for Chi-X/Xetra and around 0–1 millisecond for Chi-X/BATS (see latencies in Section 4). This demonstrates the reliability of the Hoffman et al. (2013) lag estimation. Any lead-lag movement in the lagging exchange that takes longer than latency is theoretically exploitable by a HFTer. The number of potential arbitrage opportunities is presented in the next subsection.

Interestingly, the fact that Chi-X is the leader of DAX 30 stocks is a direct counterexample of some earlier papers where the home market was the main source of price discovery (Grammig et al. (2005), Pascual et al. (2006), Menkveld et al. (2007) and Frijns, Gilbert, et al. (2010)), but it aligns with other contributions demonstrating that the most liquid and most actively traded market leads price discovery (Poshakwale & Theobald (2004), Frijns, Gilbert, et al. (2015), Frijns, Indriawan, et al. (2018)) (see Table 2 in Section 4 for stylized facts). It is also in line with the hypothesis that the market with lower transaction costs will be the source of price discovery (Abhyankar (1995), Brooks, Rew, et al. (2001)) in the case of Chi-X/Xetra relationships (see trading costs in Section 4). This is also known as the "trading cost hypothesis" introduced in Fleming et al. (1996). In the case of the Chi-X/BATS relationships, even though the liquidity-removal cost is higher at Chi-X, HFTs seem to be more active at that exchange than at BATS probably because of the higher liquidity-providing rebates given at Chi-X. Thus, by being colocated at Chi-X, a HFTer should have the best chance of exploiting these lead-lag relationships in DAX 30 stocks, even if Xetra is their home exchange.

From Table 3, we can answer our first question. Indeed, the exchange that is most liquid, most actively traded, and has the highest liquidity-providing rebates will lead the high-frequency prices in the case of cross-listed stocks, even if it is not the home exchange. In our application, Chi-X is the definitive leader of DAX 30 stocks, over Xetra and BATS, for the aforementioned reasons.

5.2 Econometric Model Performance

We choose a lag order of D=10, given that trials on the first two weeks of data show that $r_{C_{i-D}^X}$ and $r_{C_{i-D}^Y}$ are always statistically insignificant in the model for D>12. The model is also losing some predictive power with D<10, so setting D=10 is a good middle ground. The same D is used during the entire six months and for every stock. The models are recurrently trained every five days with past data and are used out-of-sample through the next five-day period, as shown in Figure 2. "Test" sections are out-of-sample periods

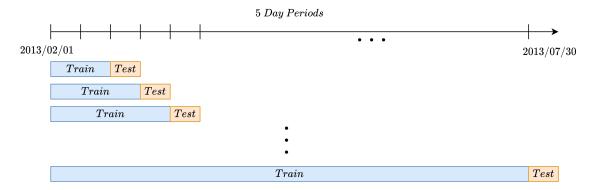


Figure 2: Schema depicting the recurrent training and out-of-sample testing of our model every five days from February 1 to July 31, 2013

where live trading decisions are generated based on the predictions of the models estimated on "train" periods consisting of past days. The first two five-day periods are reserved for the first training iteration, and the first out-of-sample period is the following five days. Other training frequencies were tested, but the model's performance did not significantly change. The decision threshold $K \in [0, 1]$ plays an important role in selecting the right opportunities to trade on. Figure 3 exemplifies its effect on the quality of predictions and the number of potential opportunities generated by the model. Increasing K generally results in a higher accuracy in the training sample, but only up to a certain point, at which it tends to decrease. It also drastically reduces the number of potential opportunities, since less and less predicted probability $\max(\hat{\mathbf{p}}_i) \geq K$ when $K \to 1$. The peak is found every time a model is trained and it is used to select the trading opportunities out-of-sample. This is done independently

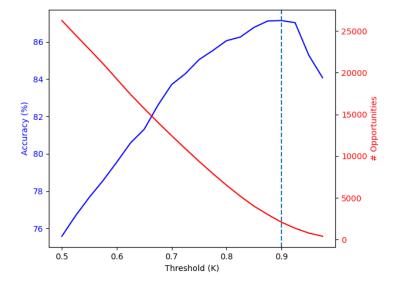


Figure 3: Example of threshold K's effect on model performance, fitted on the bid price processes of Chi-X:DBKd and Xetra:DBK during the first training iteration. The blue line depicts the accuracy and the red one represents the number of potential opportunities, both as a function of K. The dotted vertical line is the peak of the accuracy function on the training sample.

for every stock at each exchange.

We use the model of Alsayed & McGroarty (2014) as a benchmark because a clear comparison can be made between their model and ours. Moreover, the data in both studies come from similar periods. Their predictive framework currently has the best accuracy in the lead-lag arbitrage literature, so it is a suitable point of comparison. The number of potential lead-lag arbitrage opportunities on processes ($\{X_t\}, \{Y_t\}$) is defined as

$$\text{Potential Opportunities}_{\{X,Y\}} = PO_{\{X,Y\}} = \sum_{i=1}^{N} \mathbbm{1}_{\left\{\widehat{R}_{C_{i}^{Y}} \neq 0\right\}},$$

which represents the number of non-null movement predictions made by a model for the next cluster of the lagging process $\{Y_t\}$. The model accuracy is then defined as

$$\mathrm{Accuracy}_{\{X,Y\}} = \frac{1}{PO_{\{X,Y\}}} \sum_{i=1}^{N} \mathbb{1}_{\left\{\left(\widehat{R}_{C_{i}^{Y}} = R_{C_{i}^{Y}}\right) \land \left(\widehat{R}_{C_{i}^{Y}} \neq 0\right)\right\}},$$

the ratio of correct non-null predictions to the total number of potential opportunities. We exclude the null predictions in the accuracy measurement because they do not generate trades. We want to focus on the model's accuracy on actual opportunities. Table 7 summarizes the performance of the Alsayed & McGroarty (2014) predictive model on the mid-quote from our data (see Section 3.2 for details) where δ is the tick size. For the complete per-ticker performance, see Tables 17 and 18 in Appendix B.

Table 7: Alsayed & McGroarty (2014) mid-quote direction performance summary on the six months of data for multiple K^{AM} s.

Threshold	\mathbf{Xetra}	Xetra Potential	BATS	BATS Potential	Total	Total Potential
(K^{AM})	Accuracy	Opportunities	Accuracy	Opportunities	Accuracy	Opportunities
δ	71.72%	5 187 749	70.37%	4 833 712	71.07%	10 021 461
2δ	70.69%	$1\ 037\ 573$	70.88%	908 307	70.78%	1945880
3δ	66.76%	$351 \ 333$	68.82%	$285\ 449$	67.68%	636 782
4δ	64.35%	192 933	67.46%	148 695	65.71%	$341\ 628$
5δ	63.20%	126730	66.72%	$95\ 555$	64.71%	$222\ 285$
6δ	62.60%	85 101	66.38%	$63\ 081$	64.21%	148 182
7δ	62.39%	57 869	66.25%	$42\ 805$	64.03%	100 674
8δ	62.54%	38 922	65.88%	28 837	63.96%	67 759
9δ	62.38%	$26\ 356$	66.11%	$19\ 655$	63.97%	46 011
10δ	62.93%	18 599	65.90%	14 116	64.21%	$32\ 715$

Table 8 presents the out-of-sample performance summary of our econometric model on the best bid and ask price processes obtained on the Chi-X/Xetra and Chi-X/BATS lead-lag relationships. Multiple dynamic thresholds are tested to study the importance of K. We begin at the peak, i.e., the values of K on the training sets that generate the highest accuracy from the set $K \in \{0.35, 0.375, 0.40, \dots, 1\}$, and then decrease K from that starting point by increments of 0.025. For the complete per-ticker performance of our model for both best bid and ask prices processes at Xetra and BATS, see Tables 19 to 22 in Appendix B.

From Tables 7 and 8, we can see that we compare favorably in terms of accuracy. As mentioned earlier, depending only on the latest cluster observation of the leading asset can be hazardous whenever the lead-lag relationship is not as strong as the ones observed in Alsayed & McGroarty (2014), as defined by the $LLR_{X,Y}$. In our cross-listed stock case, fully utilizing the leading and lagging assets' past prices resulted in an average absolute

Table 8: ADLMLR out-of-sample performance summary on the six months of data for multiple Ks.

Threshold (K)	\mathbf{Xetra}	Xetra Potential	BATS	BATS Potential	Total	Total Potential
Tilleshold (A)	Accuracy	Opportunities	Accuracy	Opportunities	Accuracy	Opportunities
Peak	84.22%	915 666	78.30%	708 580	81.64%	1 624 246
Peak - 0.025	84.25%	1 093 229	78.54%	868 951	81.72%	1 962 180
Peak - 0.050	83.94%	1 262 096	78.42%	1 042 930	81.44%	$2\ 305\ 026$
Peak - 0.075	83.50%	$1\ 428\ 723$	78.09%	1 231 914	81.00%	$2\ 660\ 637$
Peak - 0.100	82.84%	$1\ 614\ 729$	77.55%	1 401 910	80.38%	$3\ 016\ 639$
Peak - 0.125	82.11%	$1\ 817\ 528$	77.00%	$1\ 568\ 967$	79.74%	$3\ 386\ 495$
Peak - 0.150	81.32%	2 028 380	76.29%	1 709 488	79.02%	3737868
Peak - 0.175	80.64%	$2\ 162\ 587$	75.37%	$1\ 836\ 598$	78.22%	$3\ 999\ 185$
Peak - 0.200	79.84%	$2\ 264\ 035$	74.60%	1 878 981	77.46%	$4\ 143\ 016$

increase of 10% in total accuracy. As expected, by decreasing the threshold K, we are able to increase the number of potential opportunities at the expense of a lower model accuracy. The financial effect of K is presented in the next subsection.

We also compare the performance of the ADLMLR model to a standard autoregressive distributed lag (ADL) model, where ADLMLR is a classification model trained with maximum likelihood and ADL is a closely related regression model fitted using the OLS method. In Section 3.2, we made the case that ADLMLR has a greater profitability potential than its regression counterpart, which we show here. First, we define the ADL model closest to ADLMLR:

$$r_{C_{i}^{Y}} = \alpha + \sum_{j=0}^{D-1} \beta_{j} r_{C_{i-j}^{X}} + \sum_{j=1}^{D} \gamma_{j} r_{C_{i-j}^{Y}} + \varepsilon_{j}$$

where $\varepsilon_j \stackrel{iid}{\sim} N(0, \sigma^2)$ and $D \in \mathbb{N}^+$. In order for that model's performance to be compared to ADLMLR's, the predicted directions of the total variation in cluster C_i^Y are computed as follows:

$$\widehat{R}_{C_i^Y}^{ADL} = \begin{cases} +1, & \text{if } \widehat{r}_{C_i^Y} \ge K^{ADL} \\ 0, & \text{if } -K^{ADL} < \widehat{r}_{C_i^Y} < K^{ADL} \\ -1, & \text{if } \widehat{r}_{C_i^Y} \le -K^{ADL}. \end{cases}$$

Again, $K^{ADL} \in \mathbb{R}_0^+$ is a preset threshold found dynamically, as described at the beginning of this subsection. Notice that, when we set D=1, $\hat{\alpha}=0$, $\hat{\beta}_0=1$, $\hat{\gamma}_1=0$, the model is almost equivalent to Alsayed & McGroarty (2014) (they use the minimum and maximum returns within the leader's cluster, not its total return). Also, when D=p, $K^{ADL}=0$, $\hat{\alpha}=0$, and $\hat{\gamma}_j=0$ $\forall j$, we get a model similar to Huth & Abergel (2014), but on a quote basis instead of a trade basis. Hence, the ADL model in conjunction with the direction prediction method is a generalization of the predictive framework employed in both studies. Table 9 presents the out-of-sample performance summary of that framework on the best bid and ask price processes selected from a grid of $K^{ADL} \in \{0, \delta, 2\delta, \dots, 10\delta\}$ with D=10. At its peak, the comparable ADL model achieves an accuracy of 79.64% on a total

Table 9: ADL out-of-sample performance summary on the six months of data

Threshold (K^{ADL})	\mathbf{Xetra}	Xetra Potential	BATS	BATS Potential	Total	Total Potential
Threshold (A)	Accuracy	Opportunities	Accuracy	Opportunities	Accuracy	Opportunities
Peak	84.43%	634 435	75.73%	777 847	79.64%	1 412 282

of 1.4 million potential arbitrage opportunities. On the other hand, as seen in Table 8, the ADLMLR model can reach the same level of accuracy, but on 3.4 million arbitrage opportunities, which is over 140% more than what ADL generates. At its peak, ADLMLR's accuracy outperforms ADL's by an absolute 2% while creating over 200,000 more potential opportunities. This demonstrates that the classification framework of ADLMLR indeed produces a greater profitability potential, as compared to an equivalent regression framework.

To understand how the leading exchange affects the predictive model's performance, we set $\beta_{j,-1} = \beta_{j,0} = 0$, $\forall j = 0, ..., D-1$ in the ADLMLR model so that only past cluster returns in the lagging exchange are used to generate predictions for the cross-listed stock at that same exchange. Table 10 shows the results when $K \in \{0.35, 0.375, 0.40, ..., 1\}$ is dynamically set at the peak. Not utilizing the lead-lag relationship between Chi-X and the lagging exchanges Xetra and BATS dramatically lowers the model's accuracy compared to Table 8. In fact, it does not significantly outperform a naive forecasting model randomly

Table 10: ADLMLR out-of-sample performance summary on the six months of data without the leading exchange observations $(\beta_{j,-1} = \beta_{j,0} = 0, \forall j = 0, \dots, D-1)$

Threshold (K)	\mathbf{Xetra}	Xetra Potential	\mathbf{BATS}	BATS Potential	Total	Total Potential
Threshold (A)	Accuracy	Opportunities	Accuracy	Opportunities	Accuracy	Opportunities
Peak	43.62%	1 690 915	42.57%	1 014 306	43.23%	2 705 221

predicting positive or negative returns in the lagging exchange. This random model is able to get an accuracy of 40.10% at Xetra and 40.48% at BATS. Hence, relying only on Xetra and BATS to predict their own future returns is hardly possible because of the poor accuracy. This is in line with the efficient market hypothesis (Fama (1970)). But, using prices observed at Chi-X enables accurate return predictions at lagging exchanges. This is a direct violation of the hypothesis. This is another proof of an existing lead-lag relationship for DAX 30 stocks at these three European exchanges. Additionally, when we set $\gamma_{j,-1} = \gamma_{j,0} = 0$, $\forall j = 1, \ldots, D$ without constraining the β s, ADLMLR's accuracy decreases slightly compared to Table 8. This means that the best model employs both the leading and lagging exchange prices to generate its predictions; this is the one used through the remainder of the paper. Huth & Abergel (2014) and Alsayed & McGroarty (2014) only incorporate a subset of that information, but we are able to utilize it all.

We are interested in ADLMLR's performance through time in order to make sure that it is long-lasting and well founded. Figure 4 illustrates the out-of-sample aggregated accuracy of our econometric models when K is set at peak training accuracy and D=10 for every stock and every trading period. The models' out-of-sample accuracies are fairly stationary in time, varying by about 3%, and centered at the temporal mean during the entirety of our data sample. Therefore, ADLMLR is able to generate a robust predictive function based on the lead-lag effect observed between Chi-X/Xetra and Chi-X/BATS. The model performs on average 6% better at Xetra and it constantly outperforms the one fitted at BATS.

From Table 8 and Figure 4, we demonstrate that if there is a lead-lag relationship between any two assets, an adequate econometric model fully utilizing current and past observations of both assets is able to predict the lagging returns with respectable accuracy. In our case, a

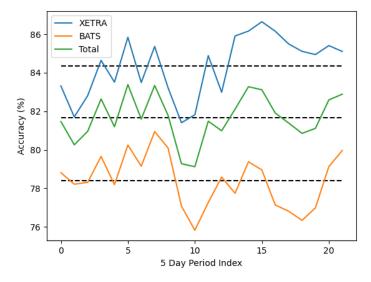


Figure 4: Out-of-sample accuracy in time, weighted on Table 6 selected DAX 30 stocks of our econometric models for Xetra and BATS at each 5-day period from February 1 to July 31, 2013.

generalized form of autoregressive logistic regression can predict the next cluster movement of Xetra's and BATS' best bid and ask prices out-of-sample with an average accuracy exceeding 80%. This is possible because Chi-X led the DAX 30 cross-listed stocks prices.

5.3 Statistical Arbitrage Performance

We compute the performance of the HFT arbitrage strategy of Section 3.3 in two scenarios to determine the lead-lag relationships' financial significance. In the first scenario, we only consider the first half of latency. We observe the LOBs of Xetra and BATS at a delay because the physical distance between these exchanges and Chi-X causes the information to arrive late at that location. In the second scenario, the first half of latency is still considered, but now orders sent to Xetra and BATS also arrive at a delay to account for the second half of latency. Both scenarios consider trading costs and assume the colocation of a server at Chi-X. This allows us to empirically study the effect of latency on the arbitrage strategy's performance.

Table 11 details the performance of the HFT strategy when latency is considered in the

case of information arrival, but not when sending orders (scenario 1). By being colocated at Chi-X, we receive Xetra's TAQ data five milliseconds after it is sent by the exchange, and BATS' data is received after one millisecond. But, orders are immediately integrated into Xetra's and BATS's LOBs whenever they are sent by the strategy. As in Table 8, we begin at the peak, i.e., the values of K on the training sets that generate the highest accuracy from the set $K \in \{0.35, 0.375, 0.40, \dots, 1\}$, and then decrease K from that starting point by increments of 0.025.

Table 11: Performance summary of the HFT arbitrage strategy on six months of 2013 data for the first scenario and multiple Ks.

Threshold	Xetra Profits	\mathbf{Xetra}	BATS Profits	\mathbf{BATS}	Total Profits	Total Net Profits
(K)	(before costs)	Net Profits	(before costs)	Net Profits	(before costs)	Total Net Fronts
Peak	€ 607 012.83	€ 121 976.42	€ 405 892.76	€ 327 639.91	€ 1 012 905.59	€ 449 616.33
Peak - 0.025	€ 739 347.13	€ 137 268.97	€ 521 868.46	$\in 422 886.51$	$\in 1 \ 261 \ 215.59$	€ 560 155.48
Peak - 0.050	€ 880 286.64	€ 151 088.22	€ 634 577.10	€ 514 435.27	$\in 1 514 863.74$	€ 665 523.48
Peak - 0.075	€ 1 043 393.11	€ 173 071.48	€ 730 251.28	€ 589 171.97	$\in 1773644.39$	€ 762 243.45
Peak - 0.100	€ 1 236 157.68	\in 198 565.95	€ 800 106.40	€ 642 167.31	$\in 2 036 264.08$	€ 840 733.26
Peak - 0.125	€ 1 443 020.65	€ 214 671.18	€ 847 086.00	€ 674 313.30	$\in 2$ 290 106.65	€ 888 984.48
Peak - 0.150	€ 1 667 881.72	€ 246 440.08	€ 874 899.96	€ 691 162.67	$\in 2542781.68$	€ 937 602.75
Peak - 0.175	€ 1 878 796.74	€ 290 017.36	€ 874 616.61	€ 681 707.30	$\in 2753413.35$	€ 971 724.66
Peak - 0.200	€ 2 058 341.88	$\in 318 595.84$	€ 849 585.18	€ 652 700.51	€ 2 907 927.06	€ 971 296.35

We stop at K = Peak - 0.200 because it is the point at which the strategy's profitability starts to diminish and continues to do so past that threshold. Table 12 presents the performance of the HFT strategy when latency is also included when sending orders to the market, while still considering information arrival latency (scenario 2), meaning that orders sent to Xetra take five milliseconds to arrive in the LOB, and orders sent to BATS arrive after one millisecond from a colocated server at Chi-X. Full latency is thus considered, being the most realistic scenario, in accounting for important market frictions.

Comparing Table 11 with Table 12, we notice that adding latency to the orders sent by the HFT strategy plays an important role in its net profitability, especially at Xetra. Indeed, net profits at that exchange are reduced by 15%—20%, but the strategy still remains profitable. On the other hand, net profits at BATS do not change dramatically (around 5% change). The geographical proximity of BATS to Chi-X and its lower trading activity and

Table 12: Performance summary of the HFT arbitrage strategy on six months of 2013 data for the second scenario and multiple Ks.

Threshold	Xetra Profits	\mathbf{Xetra}	BATS Profits	BATS	Total Profits	Total Net Profits
(K)	(before costs)	Net Profits	(before costs)	Net Profits	(before costs)	Iotai Net Profits
Peak	€ 555 628.57	€ 99 890.54	€ 423 989.76	€ 346 240.12	€ 979 618.33	€ 446 130.66
Peak - 0.025	€ 678 371.27	€ 111 282.59	€ 542 331.65	€ 443 909.93	$\in 1$ 220 702.92	€ 555 192.52
Peak - 0.050	€ 809 847.42	€ 120 902.05	$\in 657 \ 113.35$	€ 537 572.71	$\in 1$ 466 960.77	€ 658 474.76
Peak - 0.075	€ 962 084.37	€ 136 661.09	€ 752 227.96	€ 614 798.29	€ 1 714 312.33	€ 751 459.38
Peak - 0.100	€ 1 146 414.12	€ 158 359.51	€ 828 672.00	€ 671 389.06	$\in 1 975 086.12$	€ 829 748.57
Peak - 0.125	€ 1 349 241.14	€ 174 914.23	€ 879 732.91	\in 707 631.92	$\in 2\ 228\ 974.05$	€ 882 546.15
Peak - 0.150	$\in 1$ 566 425.26	€ 203 051.37	€ 908 244.56	\in 725 160.98	$\in 2 474 669.82$	€ 928 212.35
Peak - 0.175	$\in 1773586.32$	€ 244 850.48	€ 910 667.44	€ 718 406.20	$\in 2~684~253.76$	€ 963 256.68
Peak - 0.200	€ 1 945 885.20	€ 268 122.62	€ 885 587.51	€ 689 348.67	€ 2 831 472.71	€ 957 471.29

liquidity compared to Xetra makes it so that latency does not play an important role on the net profitability. Because of its higher trading costs, its geographical distance to the leading exchange, and its higher level of trading and quoting activity, as compared to BATS, generating net profits from lead-lag arbitrage at Xetra is more challenging. From these results, we show that a HFTer is able to exploit the lead-lag relationship that exists for most DAX 30 stocks cross-listed at Xetra, Chi-X, and BATS even when full latency, non-execution risk, and trade costs are considered. From Table 12, we see that a HFTer can realistically generate an annual net profit of over $\in 1.9$ million on DAX 30 stocks alone from the three exchanges, or more than $\in 33,000$ on average per cross-listed stock, per exchange. Table 13 presents the detailed performance of the Alsayed & McGroarty (2014) strategy with the most accurate K^{AM} .

The most accurate version of the Alsayed & McGroarty (2014) mid-quote strategy is not able to cover the bid-ask spread and the transaction costs. Almost 100% of the trades in this strategy are not profitable, because there needs to be a variation in the best bid (when closing a long position) and in the best ask (when closing a short position) greater than the bid-ask spread, plus the transaction costs, within a single cluster, which lasts on average around two seconds at both exchanges. This profitable situation occurs 0.65% of the time at Xetra and 0.05% at BATS. Larger values of K^{AM} do not generate better results in terms of net profit per trade, and no K^{AM} s generate a net profitable strategy.

Table 13: Detailed performance of the Alsayed & McGroarty (2014) strategy on six months of 2013 data in the second scenario with the most accurate threshold $K^{AM} = \delta$.

	Xetra	BATS
Gross Profit	€ 29 646.60	€ 2 414.60
Loss	-€ 11 530 611.00	-€ - 23 819 383.60
Trading Costs	-€ 1 597 281.21	-€ 317 594.47
Total Net Profit	-€ 13 098 245.61	-€ 24 134 563.47
Median Net Daily Profit	-€ 110 406.68	-€ 201 944.76
Mean Net Daily Profit	- € 115 913.68	-€ 213 580.21
Most Profitable Date (Net Profit)	5/20/2013 (-€ 59 006.03)	7/23/2013 (-€ 97 640.02)
Fifth Most Profitable Date (Net Profit)	7/22/2013 (-€ 63 408.32)	7/22/2013 (-€ 112 638.24)
Least Profitable Date (Net Profit)	2/26/2013 (-€ 290 537.19)	5/2/2013 (-€ 448 107.81)
Fifth Least Profitable Date (Net Profit)	2/21/2013 (-€ 136 761.52)	2/21/2013 (-€ 239 111.62)
Median Trade Time	0.050s	0.021s
Mean Trade Time	2.17s	2.17s
# Net Profitable Trades	27 350	1 917
# Net Unprofitable Trades	4 196 171	4 124 243
# Trades	4 223 521	4 126 160
% Net Profitable Trades	0.65%	0.05%
Mean Volume per Trade	100	100
Mean Net Profit per Profitable Trade	€ 0.68	€ 1.17
Mean Net Profit per Unprofitable Trade	-€ 3.12	-€ 5.85

We also demonstrate that a mid-quote-based market order HFT strategy, like the one in Huth & Abergel (2014) and Alsayed & McGroarty (2014) is not viable in practice. To do so, we assume a perfect model that is always able to predict the exact mid-quote return of the lagging asset's next cluster. If that return is above (under) a threshold $K^{Perfect}$ ($-K^{Perfect}$), the strategy opens a long (short) position with a buy (sell) market order at the best ask (bid) right before the lagging asset's next cluster begins. The position is then closed with an opposite market order precisely when the lagging asset's cluster ends. This is the buy-and-hold HFT strategy of Alsayed & McGroarty (2014). Huth & Abergel (2014) employ the same type of strategy, but on a trade basis with a threshold of 0. Table 14 presents this best case mid-quote-based market order HFT strategy on our data in the second scenario.

Even though the predictive model is perfectly accurate on the next mid-quote return of the lagging asset, gross profits never cover the bid-ask spread cost of market orders. This is the only source of losses in Table 14. Thus, it is impossible to profit from high-frequency lead-lag arbitrage from mid-quote return predictions and a market order—based HFT strategy. It also shows that at the millisecond scale, asset returns rarely cover market order trading costs. This means that the trading signal of Stübinger (2019) would also generate inconsiderable

Table 14: Performance of a best case mid-quote-based market order HFT strategy on six months of 2013 data in the second scenario for multiple $K^{Perfect}$.

Threshold	# Thedes	% Net Profitable	Gross Profit	Loss	Trading Costs	Total Net Profits
$(K^{Perfect})$	# Trades	Trades	(€)	(€)	(€)	(€)
δ	11 383 116	0.50%	69 458.80	-44 766 290.20	-2 677 746.80	-47 374 578.20
2δ	$2\ 881\ 086$	1.36%	$49\ 935.80$	-17 000 431.90	-596 335.46	-17 546 831.56
3δ	$1\ 226\ 077$	1.67%	30536.10	-10 368 211.80	-197 800.70	-10 535 476.40
4δ	$723\ 858$	1.40%	20.857.80	-7 427 306.80	-94 245.93	-7 500 694.93
5δ	$427\ 531$	1.30%	$15\ 601.00$	-5 414 911.90	-52 933.31	-5 454 244.21
6δ	$303\ 438$	1.27%	13 100.10	-4 097 537.00	-34 348.47	-4 118 785.37
7δ	180 751	1.50%	$11\ 385.10$	-2 990 559.20	-21 215.59	-3 000 389.69
8δ	113714	1.82%	$10\ 195.90$	-2 332 527.70	-14 061.15	-2 336 392.95
9δ	71894	2.15%	$9\ 057.30$	-1 873 618.20	-9 477.26	-1 874 038.16
10δ	47 844	2.54%	8 251.40	-1 537 993.50	-6 420.21	-1 535 892.31

profits in this setting. Switching from market orders to limit orders eliminates the necessity of covering the bid-ask spread and facilitates access to profitability. It is also important to know what side(s) of the LOB will generate the non-zero mid-quote return to capture arbitrage opportunities and mid-quote returns do not provide that information. Predicting the best bid and best ask returns allows better-informed trading decisions. Table 15 presents the detailed performance of our limit order-based strategy with the most profitable K in the second scenario.

Table 15: Detailed performance of the HFT strategy on six months of 2013 data in the second scenario with the most profitable threshold K = Peak - 0.175.

	Xetra	BATS
Gross Profit	€ 3 365 103.46	€ 2 108 945.01
Loss	-€ 1 591 517.13	-€ 1 198 277.57
Trading Costs	-€ 1 528 735.84	-€ 192 261.24
Total Net Profit	€ 244 850.48	€ 718 406.20
Median Net Daily Profit	€ 1 942.99	€ 6 071.93
Mean Net Daily Profit	€ 2 166.82	€ 6 357.58
Most Profitable Date (Net Profit)	6/11/2013 (€ 9 987.13)	$2/26/2013 \ (\in 16\ 118.00)$
Fifth Most Profitable Date (Net Profit)	6/24/2013 (€ 5 721.97)	$2/25/2013 \ (\in 11\ 053.02)$
Least Profitable Date (Net Profit)	5/2/2013 (-€ 2 289.61)	5/9/2013 (€ 2 811.62)
Fifth Least Profitable Date (Net Profit)	2/21/2013 (€ 1 237.24)	$7/26/2013 \ (\in 4\ 173.32)$
Median Trade Time	1.02s	1.44s
Mean Trade Time	27.82s	28.45s
# Net Profitable Trades	1 158 049	1 002 859
# Net Unprofitable Trades	223 452	223 998
# Trades	1 381 501	1 226 857
% Net Profitable Trades	83.83%	81.74%
Mean Volume per Trade	503.64	352.29
Mean Net Profit per Profitable Trade	€ 1.79	€ 1.95
Mean Net Profit per Unprofitable Trade	-€ 8.20	-€ 5.51

Gross profits are considerable in both exchanges. But, losses incurred from execution-related risks are also sizeable, drastically decreasing the net profitability of the strategy, by approximately 50%. Losses occur whenever the model predictions are wrong, which directly results in limit orders not being executed because the lagging assets' level 1 prices have drifted away from the specified limit price. At that point, losses are cut by stop limit orders. When these limit orders are also not executed, market orders are sent to finally close the position after M minutes (15 minutes for Xetra and 20 for BATS; see Appendix A for details). Losses can also occur even when the model is right, but limit orders remain in the queue without ever being executed.

Exchange trading costs are also significant, especially at Xetra, given its prohibitive fee structure relative to BATS. This was expected, given the large number of trades and their limited profitability because of the brief holding period typical of HFT strategies. Overall, considering losses and trading costs, a net profit margin of 7% was obtained at Xetra and 34% at BATS, where the significant difference stems from that difference in their fee structure and from the longer latency to trade on Xetra from Chi-X. All order types are expensive at Xetra, whereas liquidity-providing orders are free at BATS and liquidity-taking fees are less than half of Xetra's (see Table 4 for all fees).

Median trading times are quick at both exchanges, though slightly longer at BATS because of its lower level of trading activity compared to Xetra (see Table 2). Mean trading times are greater than the median, given the non-execution risk of limit orders, which can stay for up to M minutes in the LOB without being executed. The proportions of net profitable trades are in line with model accuracy for both exchanges. Once again, we notice the importance of execution-related risks from the difference between the performance of profitable and non-profitable trades. In fact, the mean loss incurred is over 4.58 times greater than the mean profit per trade at Xetra, and the same ratio is over 2.82 at BATS. Without risk management procedures, these ratios are even greater. Table 16 presents the detailed performance of the HFT strategy excluding stop-limit orders, maximum level 1 price varia-

tion, and the no-microstructure-change rule (see Appendix A for details). We leave the time breaker of M minutes before closing positions; otherwise they can stay open for days and no trade occurs in that time because the strategy waits for the previous position to close before opening the next. This is a consequence of the non-execution risk of limit orders.

Table 16: Detailed performance of the HFT strategy on six months of 2013 data in the second scenario with the most profitable threshold K = Peak - 0.175 without risk management.

	Xetra	BATS
Gross Profit	€ 1 569 778.02	€ 1 146 940.41
Loss	-€ 767 202.96	-€ 604 726.34
Trading Costs	-€ 624 995.42	-€ 100 639
Total Net Profit	€ 177 579.64	€ 441 575.05
Median Net Daily Profit	€ 1 453.54	€ 3 766.97
Mean Net Daily Profit	€ 1 571.50	€ 3 907.74
Most Profitable Data (Net Profit)	6/13/2013 (€ 4 707.61)	$3/6/2013 \ (\in 15 \ 650.04)$
Fifth Most Profitable Date (Net Profit)	5/23/2013 (€ 3 909.88)	$2/27/2013 \ (\in 7\ 581.48)$
Least Profitable Date (Net Profit)	7/5/2013 (-€ 2 870.90)	7/19/2013 (-€ 2 684.23)
Fifth Least Profitable Date (Net Profit)	$2/21/2013 \ (\in 1\ 320.75)$	$6/21/2013 \ (\in 699.45)$
Median Trade Time	1.80s	1.76s
Mean Trade Time	75.22s	79.81s
# Net Profitable Trades	456 981	546 489
# Net Unprofitable Trades	55 701	17 172
# Trades	512 682	563 661
% Net Profitable Trades	89.14%	96.95%
Mean Volume per Trade	338.45	213.47
Mean Net Profit per Profitable Trade	€ 2.14	€ 1.92
Mean Net Profit per Unprofitable Trade	-€ 14.33	-€ 35.52

As expected, the ratio of mean loss to mean profit per trade incurred at Xetra climbs from 4.58 to 6.70 and soars from 2.82 to 18.50 at BATS. More importantly, the net profitability decreased by 27% at Xetra and by 39% at BATS. Nonetheless, the strategy remains profitable at both exchanges. The largest difference between Table 15 and Table 16 comes from the absence of stop-limit orders. Without them, the positions stay open as long as the profittaking limit orders are not executed, up to M minutes. The average trade duration more than doubles, hence reducing the number of arbitrage opportunities captured by about the same quotient. Risk management procedures are thus useful in preventing large losses by mitigating the non-execution risk of limit orders while also closing positions rapidly when prices drift away for them.

Figure 5 presents the cumulative net profit of the most profitable version of the strategy

in scenario 2 (see Table 15). The strategy has minimal drawdown and constantly generates a positive net profit on a daily basis. Table 15 answers our final question. If a lead-lag

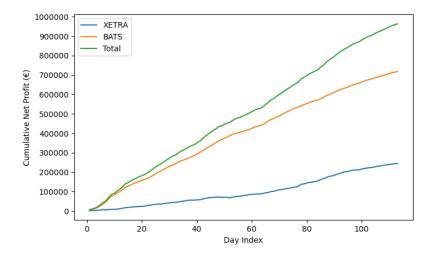


Figure 5: Cumulative net profit of the HFT strategy on a daily basis for Table 6 selected DAX 30 stocks from February 1 to July 31 2013 in the second scenario with the most profitable threshold K = Peak - 0.175.

relationship exists between two assets and if a predictive model is able to exploit it, a HFTer can in fact realistically earn a profit. As shown in the same table, the execution-related risks were the main impediment to lead-lag arbitrage, followed by trading costs and latency, based on Table 11 versus Table 12. Nonetheless, an HFT strategy that was colocated at the leading exchange and that relied mainly on limit orders was able to profit from the lead-lag relationship that existed between DAX 30 stocks cross-listed at Xetra, Chi-X, and BATS in 2013.

6 Conclusion

In this paper, we investigate the existence, predictability, and profitability of lead-lag relationships at a high frequency with an application to DAX 30 stocks cross-listed at Xetra in Frankfurt, and Chi-X and BATS, both in London, during six months of 2013. Using the robust lead-lag estimator of Hoffman et al. (2013) and the lead-lag ratio of Huth & Abergel

(2014), we first show that Chi-X leads level 1 prices by mere milliseconds. This is in line with previous studies showing that the most actively traded, liquid, and least expensive exchange will ultimately be the price discovery origin of arbitrage-linked assets. The lead-lag estimation demonstrates the great interconnectedness between the three exchanges by showing that their lag is approaching, or even equating, the physical speed limit at which information could travel between them at that time. This level of precision is the highest in the cross-listed stocks lead-lag literature. It was previously unattainable because of the Epps effect (Epps (1979)), which would have generated biased estimations at high frequencies for previous-tick-based methodologies employed by prior studies (Zhang (2011)).

After establishing the existence of lead-lag relationships in DAX 30 cross-listed stocks, we develop a new predictive modeling framework based on the concept of clusters proposed by Alsayed & McGroarty (2014), in conjunction with a new, generalized version of the autoregressive logistic regression. Clusters allow us to depart from uniformly sampled observations to instead employ the unadulterated LOB updates. Our econometric model employs past and current asset prices to forecast a classification of the next clusters' return: positive, null, or negative. This probabilistic framework generates an out-of-sample return accuracy exceeding 80%, with a solidly maintained performance throughout our data period, thereby comparing advantageously to the other models put forth in the literature. Indeed, the proposed approach is able to detect substantially more potential arbitrage opportunities, with an even greater accuracy than previous regression models.

We then introduce a new high-frequency trading strategy built around our predictive model to profit from the detected lead-lag relationships. Previous studies failed to generate viable high-frequency strategies because of the steep costs associated with market orders (Brooks, Rew, et al. (2001), Huth & Abergel (2014)). In these studies, paying the bid-ask spread and the exchange trading costs was too prohibitive to exploit intraday lead-lag relationships. To go further, we empirically demonstrate the non-viability of mid—quote and market order-based strategies in the context of high-frequency lead-lag arbitrage. The

results show the quasi-impossibility of such a strategy to cover even the bid-ask spread when lags exist at the sub-second scale. The strategy we propose relies instead on limit orders and LOB signals to cut on these costs, at the expense of adding a non-execution risk. In a scenario where major market frictions are present, we demonstrate that high-frequency traders could realistically earn a profit with our limit order—based strategy. More precisely, they could generate an annual net profit above €1.9 million from DAX 30 stocks alone and only two exchanges (Xetra and BATS) with a colocated server at Chi-X. We show that execution-related risks, trading costs, and latency (in that order) are important impediments to lead-lag arbitrage, and that risk management measures are necessary to alleviate their impact on profitability.

Our goal was to demonstrate how a high-frequency trader would theoretically be able to profit from lead-lag arbitrage and empirically show that possibility with a pragmatic approach. We intended to develop a complete framework incorporating the detection, prediction, and trading of lead-lag relationships for any pair of assets. The framework empirically achieved that for cross-listed stocks, hence advancing knowledge on lead-lag in high-frequency markets and answering queries about their financial importance (Curme et al. (2015), Basnarkov et al. (2020)). The proposed framework is also general enough to be used on any pair of assets.

Our study covered the application of high-frequency lead-lag relationships in an arbitrage context. Li et al. (2022) demonstrate how the daily lead-lag effect significantly improves the profitability of alpha-factor strategies. In that sense, the statistical relationship, predictive model, and backtesting methodology presented in this paper could also be investigated for other types of strategies, like market making. Being able to predict an asset's level 1 prices from another related and leading asset would probably prove beneficial for market markers. It would also be worthwhile to quantify the financial viability of lead-lag relationships in other asset classes and markets, and during different time periods with the proposed framework, or any other that might come.

References

- Abhyankar, A.N. (1995). Return and Volatility Dynamics in the FT-SE 100 Stock Index and Stock Index Futures Markets. Journal of Futures Markets, 15.4, 457–488.
- Alsayed, H. & McGroarty, F. (2014). Ultra-High-Frequency Algorithmic Arbitrage Across International Index Futures. Journal of Forecasting, 33, 391–408.
- Basnarkov, L., Stojkoski, V., Utkovski, Z., & Kocarev, L. (2020). Lead-lag relationships in foreign exchange markets. Physica A: Statistical Mechanics and its Applications, 539.1.
- Bilodeau, Y. (2013). Xetra parser [computer software]. HEC Montréal.
- Bollen, N.P.B., O'Neill, M.J., & Whaley, R.E. (2017). Tail Wags Dog: Intraday Price Discovery in VIX Markets. Journal of Financial Markets, 37.5, 431–451.
- Bonney, G.E. (1987). Logistic Regression for Dependent Binary Observations. Biometrics, 43.4, 951–973.
- Brooks, C., Garrett, I., & Hinich, M.J. (1999). An alternative approach to investigating lead-lag relationships between stock and stock index futures markets. Applied Financial Economics, 9, 605–613.
- Brooks, C., Rew, A.G., & Ritson, S. (2001). A trading strategy based on the lead-lag relationship between the spot index and futures contract for the FTSE 100. International Journal of Forecasting, 17, 31–44.
- Broyden, C.G. (1970). The convergence of a class of double-rank minimization algorithms. Journal of the Institute of Mathematics and Its Applications, 6, 76–90.
- Budish, E., Cramton, P., & Shim, J. (2015). The High-Frequency Trading Arms Race: Frequent Batch Auctions as a Market Design Response. The Quaterly Journal of Economics, 130.4, 1547–1621.
- Chan, K. (1992). A Further Analysis of the Lead-Lag Relationship Between the Cash Market and Stock Index Futures Market. The Review of Financial Studies, 5.1, 123–152.
- Chen, Y., Da, Z., & Huang, D. (2019). Arbitrage trading: The long and the short of it. The Review of Financial Studies, 32, 1608–1646.
- Chen, Y.L. & Gau, Y.F. (2010). News announcements and price discovery in foreign exchange spot and futures markets. Journal of Banking and Finance, 34, 1628–1636.
- Curme, C., Tumminello, M., Mantegna, R.N., Stanley, H.E., & Kenett, D.Y. (2015). Emergence of statistically validated financial intraday lead-lag relationships. Quantitative Finance, 15.8, 1375–1386.
- Deutsche Börse Group (2012). 124/2012 Amendment to the Price List for the Utilization of the Exchange EDP of FWB Frankfurt Stock Exchange and of the EDP XONTRO. https://www.deutsche-boerse-cash-market.com/dbcm-en/newsroom/circulars/Xetra-circulars-mailings. Accessed on 7 September 2022.

- Deutsche Börse Group (2013). Presentation: Investor Day 2013. https://www.deutsche-boerse.com/dbg-en/investor-relations/presentations. Accessed on 7 September 2022.
- Dimpfl, T. & Jung, R.C. (2012). Financial market spillovers around the globe. Applied Financial Economics, 22.1, 45–57.
- Engle, R.F. & Granger, C.W.J. (1987). Cointegration and error correction: representation, estimation and testing. Econometrica, 55, 251–276.
- Epps, T.W. (1979). Comovements in stock prices in the very short-run. Journal of the American Statistical Association, 74.366, 291–298.
- Fama, E.F. (1970). Efficient Capital Markets: A Review of Theory and Empirical Work. The Journal of Finance, 25.2, 383–417.
- Fleming, J., Ostdiek, B., & Whaley, R.E. (1996). Trading costs and the relative rates of price discovery in stock, futures and options markets. Journal of Futures Markets, 4, 353–387.
- Fletcher, R. (1970). A New Approach to Variable Metric Algorithms. Computer Journal, 13.3, 317–322.
- Foucault, T. & Biais, B. (2014). HFT and market quality. Bankers, Markets & Investors, 128, 5-19.
- Frijns, B., Gilbert, A., & Tourani-Rad, A. (2010). The dynamics of price discovery for cross-listed shares: Evidence from Australia and New Zealand. Journal of Banking and Finance, 34, 498–508.
- Frijns, B., Gilbert, A., & Tourani-Rad, A. (2015). The determinants of price discovery: Evidence from US-Canadian cross-listed shares. Journal of Banking and Finance, 59, 457–468.
- Frijns, B., Indriawan, I., & Tourani-Rad, A. (2018). The interactions between price discovery, liquidity and algorithmic trading for U.S.-Canadian cross-listed shares. International Review of Financial Analysis, 56, 136–152.
- Frino, A. & West, A. (2003). The impact of transaction costs on price discovery: Evidence from cross-listed stock index futures contracts. Pacific-Basin Finance Journal, 11, 139–151.
- Ghadhab, I. & Hellara, S. (2016). Price discovery of cross-listed stocks. International Review of Financial Analysis, 44, 177–188.
- Goldfarb, D. (1970). A Family of Variable Metric Updates Derived by Variational Means. Mathematics of Computation, 24.109, 23–26.
- Gonzalo, J. & Granger, C.W.J. (1995). Estimation of common long-memory components in cointegrated systems. Journal of Business and Economic Statistics, 13, 1–9.
- Grammig, J., Melvin, M., & Schlag, C. (2005). Internationally cross-listed stock prices during overlapping trading hours: price discovery and exchange rate effects. Journal of Empirical Finance, 12, 139–164.
- Granger, C.W.J. (1969). Investigating causal relations by econometric models and cross-spectral methods. Econometrica, 37.3, 424–438.

- Hasbrouck, J. (1995). One security, many markets: determining the contributions to price discovery. The Journal of Finance, 50, 1175–1199.
- Hasbrouck, J. & Saar, G. (2013). Low-Latency Trading. Journal of Financial Markets, 16, 646-679.
- Hayashi, T. & Koike, Y. (2018). Wavelet-Based Methods for High-Frequency Lead-Lag Analysis. SIAM Journal of Financial Mathematics, 9.4, 1208–1248.
- Hayashi, T. & Yoshida, N. (2005). On covariance estimation of non-synchronously observed diffusion processes. Bernouilli, 11.2, 359–379.
- Herbst, A.F., McCormack, J.P., & West, E.N. (1987). Investigation of a Lead-Lag Relationship between Spot Stock Indices and Their Futures Contracts. The Journal of Futures Markets, 7.4, 373–381.
- Hoffman, M., Rosenbaum, M., & Yoshida, N. (2013). Estimation of the Lead-lag Parameter from Non-Synchronous Data. Bernouilli, 19.2, 426–461.
- Hou, K. (2007). Industry Diffusion and the Lead-Lag Effect in Stock Returns. The Review of Financial Studies, 20.4, 1113–1138.
- Huth, A. & Abergel, F. (2014). High frequency lead/lag relationships Empirical facts. Journal of Empirical Finance, 26, 41–58.
- Jong, F. & Nijman, T. (1997). High frequency analysis of lead-lag relationships between financial markets. Journal of Empirical Finance, 4.2–3, 259–277.
- Judge, A. & Reancharoen, T. (2014). An empirical examination of the lead-lag relationship between spot and futures markets Evidence from Thailand. Pacific-Basin Finance Journal, 29, 335–358.
- Kawaller, I.G., Koch, P.D., & Koch, T.W. (1987). The Temporal Price Relationship between S& P 500 Futures and the S& P 500 Index. The Journal of Finance, 42.5, 1309–1329.
- Li, Y., Wang, T., Sun, B., & Liu, C. (2022). Detecting the lead-lag effect in stock markets: definition, patterns, and investment strategies. Financial Innovation, 8.51. DOI: 10.1186/s40854-022-00356-3.

 URL: https://doi.org/10.1186/s40854-022-00356-3.
- Menkveld, A.J., Koopman, S.J., & Lucas, A. (2007). Modeling Around-the-Clock Price Discovery for Cross-Listed Stocks Using State Space Methods. Journal of Business and Economic Statistics, 25.2, 213–225.
- Nguyen, V.L., Shaker, M.H., & Hüllermeier, E. (2022). How to measure uncertainty in uncertainty sampling for active learning. Machine Learning, 111, 89–122.
- O'Hara, M. (2015). High frequency market microstructure. Journal of Financial Economics, 116, 257–270.
- Pascual, R., Pascual-Fuster, B., & Climent, F. (2006). Cross-listing, price discovery and the informativeness of the trading process. Journal of Financial Markets, 9, 144–161.

- Poshakwale, S. & Theobald, M. (2004). Market capitalisation, cross-correlations, the lead/lag structure and microstructure effets in the Indian stock market. Journal of International Financial Markets, Institutions and Money, 14.4, 385–400.
- Poutré, C., Dionne, G., & Yergeau, G. (2021). International High-Frequency Arbitrage for Cross-Listed Stocks. URL: https://ssrn.com/abstract_id=3890433.
- Putniņš, T.J. (2013). What do price discovery metrics really measure? Journal of Empirical Finance, 23, 68–83.
- Shanno, D.F. (1970). Conditioning of quasi-Newton methods for function minimizations. Mathematics of Computation, 24.111, 647–656.
- Stübinger, J. (2019). Statistical arbitrage with optimal causal paths on high-frequency data of the S&P 500. Quantitative Finance, 19.6, 921–935.
- Tse, Y.K. (1995). Lead-Lag Relationship Between Spot Index and Futures Price of the Nikkei Stock Average. Journal of Forecasting, 14, 553–563.
- Yang, J., Yang, Z., & Zhou, Y. (2012). Intraday Price Discovery and Volatility Transmission in Stock Index and Stock Index Futures Markets: Evidence from China. The Journal of Futures Markets, 32.2, 99–121.
- Zhang, L. (2011). Estimating covariation: Epps effect, microstructure noise. Journal of Econometrics, 160.1, 33–47.

Appendices

A High-Frequency Strategy - Additional Details

The strategy has two important variables controlling its performance: the time breaker's delay M, and the order volume $V_t^{Bid/Ask}$. To select M at Xetra and BATS, we tested its financial effect on the first out-of-sample period. We ran the HFT strategy in that timeframe with $M \in \{5, 6, 7, 8, 9, 10, 15, 30, 60, 90, 120, 300, 600, 900, 1200, 1800, 3600\}$ seconds at the two exchanges. M = 900 seconds produced the greatest profitability in that first period at Xetra, and M = 1200 seconds at BATS. These values where then set for the entirety of our data, since dynamically selecting them (like we did for K) is computationally very expensive. As shown in Figure 5, net profits are fairly constant in time, a sign that the strategy does not suffer from a preset M.

As for $V_t^{Bid/Ask}$, it follows the median level 1 volume of the last 500 LOB updates, rounded to the closest lowest 100 to trade on round lots. Using more LOB updates does not significantly affect the volume sent by the strategy and does not greatly impact the strategy's performance. More formally, given LOB update indices t = 1, 2, ..., T, the order volume that is sent by the HFT strategy is calculated by

$$V_t^{Bid/Ask} = 100 \left| \frac{\tilde{v}_t^{Bid/Ask}}{100} \right|, \ \forall t \ge 500$$

where $\tilde{v}_t^{Bid/Ask}$ is the empirical median of the sample $v_{t-499:t}^{Bid/Ask}$, for $v_t^{Bid/Ask} \in \mathbb{N}^+$ the best bid/ask volume at index t. No order is sent to the market before observing 500 LOB updates. This is done independently for every stock at Xetra and BATS. Using a windowed median volume limits the market impact of the strategy and the liquidity risk, because the orders dynamically and conservatively follow the liquidity present in the LOB.

To mitigate risk even more, orders are only sent when three conditions are respected:

- 1. The last in-cluster return of the leader C_{i,n_i}^X is not generated by a trade;
- 2. The realized local variation of level 1 price at the lagging exchange is under a preset threshold;
- 3. No microstructure change has occurred.

The first condition is present so that the strategy does not to open a position whenever child orders hit the same ticker at multiple exchanges and at the same time. When that occurs, the LOBs of all exchanges move in the same direction at the same time. The strategy cannot profit from that situation since it depends on delayed movements of the LOB at the lagging exchange.

The second condition limits execution-related risks by not opening a position when the volatility of level 1 prices of the LOB is too great, as measured from the previous 50 prices. Given LOB update indexes t = 1, 2, ... T, the realized local variation is defined as

$$RLV_{t}^{Bid/Ask} = \sum_{i=0}^{49} \left| p_{t-i}^{Bid/Ask} - p_{t-i-1}^{Bid/Ask} \right|,$$

where $p_t^{Bid/Ask} \in \mathbb{R}^+$ the best bid/ask price at index t. Whenever $RLV_t^{Bid/Ask} > \delta W$ for $\delta \in \mathbb{R}^+$ the tick size and $W \in \mathbb{R}_0^+$ a preset threshold, the strategy does not send orders. W is found from the set $\{5, 10, 25, 50, 75, 100, 150, 200, 250, 500\}$ in the same way as M. W = 100 at Xetra and W = 25 at BATS.

The third condition relates to changes in the tick size of the stock. Whenever this microstructure shock occurs, the strategy stops trading the given ticker until it returns to its initial tick size. This is for simplicity, because the models would need a more complex fitting method to accommodate such an event. See Table 5 for the tick size rules.

B Econometric Model Performance - Additional Results

Table 17: Alsayed & McGroarty (2014) mid-quote direction predictions computed on six months of data for each ticker at Xetra.

			Accuracy	У		I	Potentia	l Oppor	tunities	
$oxed{ ext{Ticker} ackslash ext{K}^{AM}}$	δ	2δ	3δ	4δ	5δ	δ	2δ	3δ	4δ	5δ
\mathbf{ADS}	71.73%	70.09%	66.10%	64.53%	64.16%	207 093	$51\ 518$	22702	$13\ 452$	9 151
${f ALV}$	74.75%	64.11%	70.57%	75.58%	76.09%	41 165	1 120	316	172	138
\mathbf{BAS}	75.07%	75.22%	66.57%	64.39%	63.36%	227 108	$28\ 800$	$9\ 027$	5 218	$3\ 428$
BAYN	73.85%	75.73%	67.79%	64.09%	63.19%	251 731	$41\ 221$	$13\ 036$	6897	$4\ 507$
\mathbf{BEI}	74.88%	71.65%	66.18%	63.49%	62.70%	110 355	$21\ 086$	8 992	5 368	3697
$\mathbf{B}\mathbf{M}\mathbf{W}$	74.69%	75.52%	68.71%	66.20%	63.27%	236 652	38 946	11764	5 911	$3\ 458$
CBK	65.76%	67.46%	65.92%	63.64%	62.19%	339 938	99731	$26\ 519$	$14\ 294$	10 138
\mathbf{CON}	70.63%	69.95%	67.23%	65.26%	64.05%	222 551	$71\ 282$	$31\ 413$	$17\ 958$	$11 \ 853$
\mathbf{DAI}	73.50%	72.81%	67.13%	64.08%	62.26%	440 231	91 651	$34\ 176$	18742	11 843
DB1	69.11%	67.82%	65.97%	63.45%	61.12%	201 577	$62\ 592$	$24\ 100$	13 997	9 530
DBK	73.05%	73.51%	69.02%	65.00%	63.57%	416 043	$61\ 684$	$15 \ 043$	6782	3895
\mathbf{DPW}	73.55%	67.99%	65.74%	66.67%	70.11%	41 428	4792	2 201	1 026	435
\mathbf{DTE}	66.62%	69.87%	70.03%	69.12%	68.98%	430 101	$68\ 517$	9 369	$4\ 015$	2495
EOAN	69.12%	64.31%	64.30%	64.43%	65.03%	40 405	1 681	479	194	143
\mathbf{FME}	73.10%	68.36%	64.72%	62.99%	62.31%	114 853	20998	10 183	6552	4590
\mathbf{FRE}	71.30%	71.24%	68.13%	64.80%	63.59%	197 753	$64\ 364$	30590	$17\ 911$	12534
\mathbf{HEI}	72.77%	70.98%	66.93%	65.48%	64.74%	174 606	$38\ 452$	$14\ 460$	8 213	5 385
HEN3	-	-	-	-	-	-	-	-	-	-
\mathbf{IFX}	72.55%	69.66%	66.74%	65.31%	64.66%	281 850	$78\ 420$	$21\ 257$	10756	7 505
\mathbf{LHA}	70.92%	64.87%	61.73%	60.33%	64.07%	54 939	5 346	1 769	663	398
${f LIN}$	71.27%	65.19%	66.60%	68.57%	69.71%	$24\ 285$	2 215	991	385	241
\mathbf{LXS}	69.45%	67.71%	65.46%	63.27%	63.28%	219 530	$55\ 455$	18 168	$10\ 097$	6 500
MRK	67.86%	65.75%	63.70%	62.84%	61.88%	23 184	$3\ 425$	1 193	705	522
MUV2	73.23%	63.18%	58.61%	60.67%	60.24%	33 239	2 010	691	239	166
\mathbf{RWE}	72.20%	69.76%	64.77%	61.57%	58.82%	171 798	$23\ 412$	7 991	$4\ 267$	$2\ 295$
\mathbf{SAP}	73.57%	71.46%	67.13%	65.98%	63.31%	145 500	19 100	7 140	3957	2 164
\mathbf{SIE}	75.06%	74.51%	66.10%	63.62%	62.94%	243 347	$32\ 407$	$10\ 405$	6 063	3 999
TKA	68.21%	64.93%	61.17%	59.04%	63.31%	73 814	7 277	2 045	791	387
VOW3	74.12%	67.13%	60.44%	60.52%	64.56%	77 109	6 021	1 691	580	285

Table 18: Alsayed & McGroarty (2014) mid-quote direction predictions computed on six months of data for each ticker at BATS.

			Accuracy	y		P	otential	Opport	tunities	
$ ext{Ticker } ackslash extbf{K}^{AM}$	δ	2δ	3δ	4δ	5δ	δ	2δ	3δ	4δ	5δ
ADS	72.51%	72.42%	69.19%	67.92%	67.77%	186 741	44 983	$18\ 573$	$10 \ 650$	7 115
${f ALV}$	65.17%	70.67%	78.06%	81.15%	80.00%	40 214	1 040	319	191	160
\mathbf{BAS}	76.58%	77.14%	70.22%	68.74%	68.41%	226 470	$26\ 610$	$7\ 384$	$4\ 171$	2741
BAYN	75.83%	76.90%	70.43%	67.43%	67.25%	244 096	$37\ 637$	$10\ 625$	5 164	$3\ 258$
\mathbf{BEI}	73.23%	74.96%	71.75%	69.47%	69.47%	108 102	$19\ 604$	7 770	$4\ 366$	2817
$\mathbf{B}\mathbf{M}\mathbf{W}$	72.53%	72.88%	68.70%	67.88%	65.19%	211 945	$34\ 597$	$9\ 453$	$4\ 399$	2439
\mathbf{CBK}	60.51%	64.05%	64.79%	64.84%	64.07%	314 401	$88\ 256$	23712	$12\ 619$	8 984
\mathbf{CON}	71.37%	71.14%	69.29%	67.96%	66.96%	159 198	52819	$22\ 658$	$12\ 242$	7924
\mathbf{DAI}	70.45%	70.31%	66.20%	64.21%	63.58%	429 938	$86\ 667$	30589	$16 \ 030$	9 785
DB1	69.37%	70.42%	70.56%	69.60%	68.62%	161 937	$49\ 272$	$18\ 013$	9 583	6 132
DBK	76.19%	76.86%	72.58%	69.54%	67.83%	410 400	$61\ 851$	14 984	6539	3671
\mathbf{DPW}	71.83%	70.41%	69.59%	70.44%	69.88%	41 742	$4\ 160$	1 812	866	415
\mathbf{DTE}	64.38%	68.59%	68.28%	65.85%	64.89%	484 711	71 700	9 915	$4\ 351$	2757
\mathbf{EOAN}	70.07%	72.50%	72.79%	72.15%	71.43%	39 904	1 567	463	219	168
\mathbf{FME}	70.85%	70.82%	68.51%	67.62%	68.06%	119 564	$18\ 461$	8 152	4981	$3\ 460$
\mathbf{FRE}	69.27%	69.83%	68.80%	67.65%	67.28%	128 239	43 937	19725	10732	7 229
\mathbf{HEI}	68.29%	70.38%	70.42%	69.05%	67.84%	132 583	$31\ 014$	10 982	6 029	$4\ 005$
HEN3	69.07%	68.53%	67.16%	65.85%	65.97%	116 053	$27\ 137$	$10\ 051$	5 159	$3\ 185$
\mathbf{IFX}	66.41%	67.40%	66.43%	65.20%	64.79%	248 676	$72\ 051$	19 118	9 509	$6\ 624$
\mathbf{LHA}	73.99%	71.35%	68.56%	65.73%	68.62%	54 420	4793	1 323	499	290
${f LIN}$	69.97%	70.91%	70.19%	68.75%	67.36%	24 303	1 860	805	336	239
\mathbf{LXS}	68.33%	69.75%	70.31%	70.33%	70.28%	164 776	$42\ 692$	$13\ 558$	7 199	4644
MRK	68.19%	69.52%	66.95%	68.11%	67.67%	24 930	3094	932	508	365
MUV2	72.97%	75.38%	70.33%	65.49%	64.38%	33 414	1 775	583	226	160
\mathbf{RWE}	-	-	-	-	-	-	-	-	-	-
\mathbf{SAP}	73.95%	74.05%	71.38%	69.79%	67.24%	145 724	$17\ 172$	5 822	$3\ 059$	1 688
\mathbf{SIE}	71.84%	75.52%	71.00%	69.32%	68.68%	258 849	30 501	8 470	$4\ 527$	2 880
\mathbf{TKA}	72.05%	71.84%	71.47%	67.47%	65.14%	75 764	6 849	1 714	667	350
VOW3	71.70%	72.69%	69.29%	68.80%	60.70%	80 921	5 482	1 361	468	257

Table 19: ADLMLR bid price process direction predictions computed on six months of data for each ticker at Xetra and multiple Ks.

					Accuracy	7			
Ticker \K	Peak	Peak - 0.025	Peak - 0.050	Peak - 0.075	Peak - 0.100	Peak - 0.125	Peak - 0.150	Peak - 0.175	Peak - 0.200
ADS	81.83%	81.55%	80.98%	80.34%	79.42%	78.65%	77.54%	74.43%	71.49%
\mathbf{ALV}	77.74%	77.66%	74.09%	71.63%	71.86%	70.07%	68.58%	67.97%	67.12%
BAS	86.12%	86.01%	85.60%	84.83%	83.79%	82.61%	81.36%	80.23%	79.09%
BAYN	87.20%	86.77%	86.02%	85.18%	84.33%	83.39%	82.40%	81.43%	80.47%
\mathbf{BEI}	88.09%	87.82%	87.48%	87.02%	86.58%	85.81%	85.15%	84.36%	83.57%
$\mathbf{B}\mathbf{M}\mathbf{W}$	88.20%	87.91%	87.61%	86.88%	86.10%	85.08%	84.07%	82.99%	81.90%
CBK	82.46%	82.09%	81.25%	79.76%	76.96%	69.22%	69.70%	71.32%	72.40%
\mathbf{CON}	79.78%	79.83%	79.65%	79.46%	78.94%	78.29%	77.50%	77.31%	76.11%
DAI	84.54%	84.54%	84.26%	83.78%	83.15%	82.49%	81.58%	80.65%	79.70%
DB1	80.67%	80.45%	80.14%	79.88%	79.22%	78.43%	77.44%	76.60%	71.82%
DBK	88.64%	86.37%	86.06%	85.77%	85.21%	84.63%	83.96%	83.25%	82.35%
\mathbf{DPW}	86.44%	86.55%	85.84%	85.16%	83.88%	82.58%	80.95%	79.92%	78.90%
DTE	88.19%	88.12%	87.68%	87.11%	86.30%	85.36%	84.42%	83.44%	82.52%
EOAN	85.86%	84.73%	82.66%	80.28%	76.46%	74.41%	72.80%	71.31%	70.04%
FME	84.86%	85.15%	84.97%	84.68%	84.18%	83.68%	83.03%	82.27%	81.53%
\mathbf{FRE}	80.52%	80.44%	79.35%	76.65%	68.62%	68.87%	69.15%	70.06%	70.75%
HEI	85.53%	85.42%	85.02%	84.72%	84.13%	83.47%	82.61%	81.74%	80.88%
HEN3	-	-	-	-	-	-	-	-	-
IFX	85.90%	85.89%	85.73%	85.49%	85.18%	84.93%	84.65%	84.22%	83.70%
LHA	85.25%	85.54%	84.96%	84.61%	83.95%	83.15%	82.41%	81.31%	80.35%
LIN	81.43%	81.61%	80.93%	79.30%	76.46%	75.04%	73.38%	71.78%	70.72%
LXS	81.14%	81.54%	81.78%	81.52%	81.25%	80.64%	80.10%	79.46%	78.70%
MRK	82.44%	82.84%	82.33%	81.48%	80.82%	80.34%	79.81%	78.82%	78.54%
MUV2	82.27%	82.32%	81.08%	79.61%	77.70%	75.40%	72.98%	71.23%	69.91%
RWE	85.24%	85.21%	84.81%	84.27%	83.51%	82.64%	81.74%	80.77%	79.61%
SAP	84.82%	84.63%	83.99%	83.16%	82.21%	81.06%	79.85%	78.63%	77.40%
SIE	87.34%	87.39%	86.73%	86.06%	85.11%	83.95%	82.76%	81.88%	80.77%
TKA	86.45%	86.70%	86.27%	85.68%	84.94% 80.74%	84.03% 79.49%	82.98% $78.12%$	81.63% 76.73%	80.43%
VOW3	85.96%	85.03%	83.96%	82.55%	80.74%	19.49%	18.12%	10.13%	75.81%
				D	otontial Oppor	tunities			
Ticker \K	Peak	Peak - 0.025	Peak - 0.050		otential Oppor Peak - 0.100		Peak - 0.150	Peak - 0.175	Peak - 0.200
Ticker \K ADS	Peak 30 921	Peak - 0.025 35 286	Peak - 0.050 39 968	Peak - 0.075		Peak - 0.125	Peak - 0.150 28 165		
Ticker \K ADS ALV	Peak 30 921 283	Peak - 0.025 35 286 394	Peak - 0.050 39 968 575		Peak - 0.100		Peak - 0.150 28 165 4 032	Peak - 0.175 10 629 5 601	Peak - 0.200 4 297 7 281
ADS `	30 921	35 286	39 968	Peak - 0.075 45 093	Peak - 0.100 50 575	Peak - 0.125 50 272	28 165	10 629	4 297
ADS ALV	30 921 283	35 286 394	39 968 575	Peak - 0.075 45 093 980	Peak - 0.100 50 575 1 663	Peak - 0.125 50 272 2 743	$28\ 165$ $4\ 032$	10 629 5 601	4 297 7 281
ADS ALV BAS	30 921 283 18 160	35 286 394 23 046	39 968 575 28 044	Peak - 0.075 45 093 980 33 558	Peak - 0.100 50 575 1 663 39 700	Peak - 0.125 50 272 2 743 46 766	28 165 4 032 54 954	10 629 5 601 64 071	4 297 7 281 73 405
ADS ALV BAS BAYN	30 921 283 18 160 26 195	35 286 394 23 046 31 442	39 968 575 28 044 36 851	Peak - 0.075 45 093 980 33 558 42 762	Peak - 0.100 50 575 1 663 39 700 49 519	Peak - 0.125 50 272 2 743 46 766 57 000	28 165 4 032 54 954 65 163	10 629 5 601 64 071 73 748	4 297 7 281 73 405 82 099
ADS ALV BAS BAYN BEI	30 921 283 18 160 26 195 15 945	35 286 394 23 046 31 442 18 433	39 968 575 28 044 36 851 21 030	Peak - 0.075 45 093 980 33 558 42 762 23 664	Peak - 0.100 50 575 1 663 39 700 49 519 26 402	Peak - 0.125 50 272 2 743 46 766 57 000 29 328	28 165 4 032 54 954 65 163 32 213	10 629 5 601 64 071 73 748 35 120	4 297 7 281 73 405 82 099 37 811
ADS ALV BAS BAYN BEI BMW	30 921 283 18 160 26 195 15 945 25 793	35 286 394 23 046 31 442 18 433 30 810	39 968 575 28 044 36 851 21 030 35 998	Peak - 0.075 45 093 980 33 558 42 762 23 664 41 453 35 718 36 021	Peak - 0.100 50 575 1 663 39 700 49 519 26 402 47 254	Peak - 0.125 50 272 2 743 46 766 57 000 29 328 53 655	28 165 4 032 54 954 65 163 32 213 60 483	10 629 5 601 64 071 73 748 35 120 67 707	4 297 7 281 73 405 82 099 37 811 74 969
ADS ALV BAS BAYN BEI BMW CBK CON DAI	30 921 283 18 160 26 195 15 945 25 793 33 676	35 286 394 23 046 31 442 18 433 30 810 40 120 29 178 63 187	39 968 575 28 044 36 851 21 030 35 998 41 088 32 502 71 882	Peak - 0.075 45 093 980 33 558 42 762 23 664 41 453 35 718	Peak - 0.100 50 575 1 663 39 700 49 519 26 402 47 254 31 174	Peak - 0.125 50 272 2 743 46 766 57 000 29 328 53 655 10 751	28 165 4 032 54 954 65 163 32 213 60 483 12 381 48 190 110 593	10 629 5 601 64 071 73 748 35 120 67 707 11 114 38 752 121 646	4 297 7 281 73 405 82 099 37 811 74 969 12 799 23 615 132 795
ADS ALV BAS BAYN BEI BMW CBK CON	30 921 283 18 160 26 195 15 945 25 793 33 676 26 077	35 286 394 23 046 31 442 18 433 30 810 40 120 29 178	39 968 575 28 044 36 851 21 030 35 998 41 088 32 502	Peak - 0.075 45 093 980 33 558 42 762 23 664 41 453 35 718 36 021	Peak - 0.100 50 575 1 663 39 700 49 519 26 402 47 254 31 174 39 907 90 099 35 270	Peak - 0.125 50 272 2 743 46 766 57 000 29 328 53 655 10 751 43 920	28 165 4 032 54 954 65 163 32 213 60 483 12 381 48 190	10 629 5 601 64 071 73 748 35 120 67 707 11 114 38 752	4 297 7 281 73 405 82 099 37 811 74 969 12 799 23 615
ADS ALV BAS BAYN BEI BMW CBK CON DAI DB1 DBK	30 921 283 18 160 26 195 15 945 25 793 33 676 26 077 54 762 19 627 36 681	35 286 394 23 046 31 442 18 433 30 810 40 120 29 178 63 187 22 824 34 372	39 968 575 28 044 36 851 21 030 35 998 41 088 32 502 71 882 26 454 42 140	Peak - 0.075 45 093 980 33 558 42 762 23 664 41 453 35 718 36 021 80 629 30 525 50 664	Peak - 0.100 50 575 1 663 39 700 49 519 26 402 47 254 31 174 39 907 90 099	Peak - 0.125 50 272 2 743 46 766 57 000 29 328 53 655 10 751 43 920 99 954 40 394 70 333	28 165 4 032 54 954 65 163 32 213 60 483 12 381 48 190 110 593 45 854 81 715	10 629 5 601 64 071 73 748 35 120 67 707 11 114 38 752 121 646 35 404 94 324	4 297 7 281 73 405 82 099 37 811 74 969 12 799 23 615 132 795
ADS ALV BAS BAYN BEI BMW CBK CON DAI DBI DBK DPW	30 921 283 18 160 26 195 15 945 25 793 33 676 26 077 54 762 19 627 36 681 3 406	35 286 394 23 046 31 442 18 433 30 810 40 120 29 178 63 187 22 824 34 372 4 140	39 968 575 28 044 36 851 21 030 35 998 41 088 32 502 71 882 26 454 42 140 5 000	Peak - 0.075 45 093 980 33 558 42 762 23 664 41 453 35 718 36 021 80 629 30 525 50 664 6 233	Peak - 0.100 50 575 1 663 39 700 49 519 26 402 47 254 31 174 39 907 90 099 35 270 59 908 7 871	Peak - 0.125 50 272 2 743 46 766 57 000 29 328 53 655 10 751 43 920 99 954 40 394 70 333 9 861	28 165 4 032 54 954 65 163 32 213 60 483 12 381 48 190 110 593 45 854 81 715 12 165	10 629 5 601 64 071 73 748 35 120 67 707 11 114 38 752 121 646 35 404 94 324 14 388	4 297 7 281 73 405 82 099 37 811 74 969 12 799 23 615 132 795 7 226 107 699 16 578
ADS ALV BAS BAYN BEI BMW CBK CON DAI DBI DBI DBK DPW DTE	30 921 283 18 160 26 195 15 945 25 793 33 676 26 077 54 762 19 627 36 681 3 406 15 898	35 286 394 23 046 31 442 18 433 30 810 40 120 29 178 63 187 22 824 34 372 4 140 21 367	39 968 575 28 044 36 851 21 030 35 998 41 088 32 502 71 882 26 454 42 140 5 000 27 264	Peak - 0.075 45 093 980 33 558 42 762 23 664 41 453 35 718 36 021 80 629 30 525 50 664 6 233 33 409	Peak - 0.100 50 575 1 663 39 700 49 519 26 402 47 254 31 174 39 907 90 099 35 270 59 908 7 871 39 635	Peak - 0.125 50 272 2 743 46 766 57 000 29 328 53 655 10 751 43 920 99 954 40 394 70 333 9 861 46 320	28 165 4 032 54 954 65 163 32 213 60 483 12 381 48 190 110 593 45 854 81 715 12 165 53 142	10 629 5 601 64 071 73 748 35 120 67 707 11 114 38 752 121 646 35 404 94 324 14 388 60 140	4 297 7 281 73 405 82 099 37 811 74 969 12 799 23 615 132 795 7 226 107 699 16 578 67 593
ADS ALV BAS BAYN BEI BMW CBK CON DAI DB1 DBK DPW DTE EOAN	30 921 283 18 160 26 195 15 945 25 793 33 676 26 077 54 762 19 627 36 681 3 406 15 898 1 266	35 286 394 23 046 31 442 18 433 30 810 40 120 29 178 63 187 22 824 34 372 4 140 21 367 1 755	39 968 575 28 044 36 851 21 030 35 998 41 088 32 502 71 882 26 454 42 140 5 000 27 264 2 364	Peak - 0.075 45 093 980 33 558 42 762 23 664 41 453 35 718 36 021 80 629 30 525 50 664 6 233 33 409 3 463	Peak - 0.100 50 575 1 663 39 700 49 519 26 402 47 254 31 174 39 907 90 099 35 270 59 908 7 871 39 635 5 560	Peak - 0.125 50 272 2 743 46 766 57 000 29 328 53 655 10 751 43 920 99 954 40 394 70 333 9 861 46 320 8 698	28 165 4 032 54 954 65 163 32 213 60 483 12 381 48 190 110 593 45 854 81 715 12 165 53 142 13 005	10 629 5 601 64 071 73 748 35 120 67 707 11 114 38 752 121 646 35 404 94 324 14 388 60 140 17 242	4 297 7 281 73 405 82 099 37 811 74 969 12 799 23 615 132 795 7 226 107 699 16 578 67 593 20 964
ADS ALV BAS BAYN BEI BMW CBK CON DAI DB1 DBK DPW DTE EOAN FME	30 921 283 18 160 26 195 15 945 25 793 33 676 26 077 54 762 19 627 36 681 3 406 15 898 1 266 12 382	35 286 394 23 046 31 442 18 433 30 810 40 120 29 178 63 187 22 824 34 372 4 140 21 367 1 755 14 521	39 968 575 28 044 36 851 21 030 35 998 41 088 32 502 71 882 26 454 42 140 5 000 27 264 2 364 16 831	Peak - 0.075 45 093 980 33 558 42 762 23 664 41 453 35 718 36 021 80 629 30 525 50 664 6 233 33 409 3 463 19 370	Peak - 0.100 50 575 1 663 39 700 49 519 26 402 47 254 31 174 39 907 90 099 35 270 59 908 7 871 39 635 5 560 22 244	Peak - 0.125 50 272 2 743 46 766 57 000 29 328 53 655 10 751 43 920 99 954 40 394 70 333 9 861 46 320 8 698 25 238	28 165 4 032 54 954 65 163 32 213 60 483 12 381 48 190 110 593 45 854 81 715 12 165 53 142 13 005 28 402	10 629 5 601 64 071 73 748 35 120 67 707 11 114 38 752 121 646 35 404 94 324 14 388 60 140 17 242 31 444	4 297 7 281 73 405 82 099 37 811 74 969 12 799 23 615 132 795 7 226 107 699 16 578 67 593 20 964 34 313
ADS ALV BAS BAYN BEI BMW CBK CON DAI DB1 DBK DPW DTE EOAN FME FRE	30 921 283 18 160 26 195 15 945 25 793 33 676 26 077 54 762 19 627 36 681 3 406 15 898 1 266 12 382 28 444	35 286 394 23 046 31 442 18 433 30 810 40 120 29 178 63 187 22 824 34 372 4 140 21 367 1 755 14 521 26 874	39 968 575 28 044 36 851 21 030 35 998 41 088 32 502 71 882 26 454 42 140 5 000 27 264 2 364 16 831 24 332	Peak - 0.075 45 093 980 33 558 42 762 23 664 41 453 35 718 36 021 80 629 30 525 50 664 6 233 33 409 3 463 19 370 16 284	Peak - 0.100 50 575 1 663 39 700 49 519 26 402 47 254 31 174 39 907 90 099 35 270 59 908 7 871 39 635 5 560 22 244 5 360	Peak - 0.125 50 272 2 743 46 766 57 000 29 328 53 655 10 751 43 920 99 954 40 394 70 333 9 861 46 320 8 698 25 238 6 136	28 165 4 032 54 954 65 163 32 213 60 483 12 381 48 190 110 593 45 854 81 715 12 165 53 142 13 005 28 402 6 845	10 629 5 601 64 071 73 748 35 120 67 707 11 114 38 752 121 646 35 404 94 324 14 388 60 140 17 242 31 444 4 108	4 297 7 281 73 405 82 099 37 811 74 969 12 799 23 615 132 795 7 226 107 699 16 578 67 593 20 964 34 313 4 861
ADS AIV BAS BAYN BEI BMW CBK CON DAI DBI DBK DPW DTE EOAN FME FRE HEI	30 921 283 18 160 26 195 15 945 25 793 33 676 26 077 54 762 19 627 36 681 3 406 15 898 1 266 12 382 28 444 18 116	35 286 394 23 046 31 442 18 433 30 810 40 120 29 178 63 187 22 824 34 372 4 140 21 367 1 755 14 521 26 874 20 956	39 968 575 28 044 36 851 21 030 35 998 41 088 32 502 71 882 26 454 42 140 5 000 27 264 2 364 16 831 24 332 23 910	Peak - 0.075 45 093 980 33 558 42 762 23 664 41 453 35 718 36 021 80 629 30 525 50 664 6 233 33 409 3 463 19 370 16 284 26 966	Peak - 0.100 50 575 1 663 39 700 49 519 26 402 47 254 31 174 39 907 90 099 35 270 59 908 7 871 39 635 5 560 22 244 5 360 30 117	Peak - 0.125 50 272 2 743 46 766 57 000 29 328 53 655 10 751 43 920 99 954 40 334 70 333 9 861 46 320 8 698 25 238 6 136 33 293	28 165 4 032 54 954 65 163 32 213 60 483 12 381 48 190 110 593 45 854 81 715 12 165 53 142 13 005 28 402 6 845 36 637	10 629 5 601 64 071 73 748 35 120 67 707 11 114 38 752 121 646 35 404 94 324 14 388 60 140 17 242 31 444 4 108 40 151	4 297 7 281 73 405 82 099 37 811 74 969 12 799 23 615 132 795 7 226 107 699 16 578 67 593 20 964 34 313 4 861 43 507
ADS ALV BAS BAYN BEI BMW CBK CON DAI DB1 DBK DPW DTE EOAN FME FRE HEI HEN3	30 921 283 18 160 26 195 15 945 25 793 33 676 26 077 54 762 19 627 36 681 3 406 15 898 1 266 12 382 28 444 18 116	35 286 394 23 046 31 442 18 433 30 810 40 120 29 178 63 187 22 824 34 372 4 140 21 367 1 755 14 521 26 874 20 956	39 968 575 28 044 36 851 21 030 35 998 41 088 32 502 71 882 26 454 42 140 5 000 27 264 2 364 16 831 24 332 23 910	Peak - 0.075 45 093 980 33 558 42 762 23 664 41 453 35 718 36 021 80 629 30 525 50 664 6 233 33 409 3 463 19 370 16 284 26 966	Peak - 0.100 50 575 1 663 39 700 49 519 26 402 47 254 31 174 39 907 90 099 35 270 59 908 7 871 39 635 5 560 22 244 5 360 30 117	Peak - 0.125 50 272 2 743 46 766 57 000 29 328 53 655 10 751 43 920 99 954 40 394 70 333 9 861 46 320 8 698 25 238 6 136 33 293	28 165 4 032 54 954 65 163 32 213 60 483 12 381 48 190 110 593 45 854 81 715 12 165 53 142 13 005 28 402 6 845 36 637	10 629 5 601 64 071 73 748 35 120 67 707 11 114 38 752 121 646 35 404 94 324 14 388 60 140 17 242 31 444 4 108 40 151	4 297 7 281 73 405 82 099 37 811 74 969 12 799 23 615 132 795 7 226 107 699 16 578 67 593 20 964 34 313 4 861 43 507
ADS ALV BAS BAYN BEI BMW CBK CON DAI DBI DBK DPW DTE EOAN FME FRE HEI HEN3 IFX	30 921 283 18 160 26 195 15 945 25 793 33 676 26 077 54 762 19 627 36 681 3 406 15 898 1 266 12 382 28 444 18 116	35 286 394 23 046 31 442 18 433 30 810 40 120 29 178 63 187 22 824 34 372 4 140 21 367 1 755 14 521 26 874 20 956 - 36 515	39 968 575 28 044 36 851 21 030 35 998 41 088 32 502 71 882 26 454 42 140 5 000 27 264 2 364 16 831 24 332 23 910 	Peak - 0.075 45 093 980 33 558 42 762 23 664 41 453 35 718 36 021 80 629 30 525 50 664 6 233 33 409 3 463 19 370 16 284 26 966 - 47 484	Peak - 0.100 50 575 1 663 39 700 49 519 26 402 47 254 31 174 39 907 90 099 35 270 59 908 7 871 39 635 5 560 22 244 5 360 30 117 54 301	Peak - 0.125 50 272 2 743 46 766 57 000 29 328 53 655 10 751 43 920 99 954 40 394 70 333 9 861 46 320 8 698 25 238 6 136 33 293 - 62 839	28 165 4 032 54 954 65 163 32 213 60 483 12 381 48 190 110 593 45 854 81 715 12 165 53 142 13 005 28 402 6 845 36 637 	10 629 5 601 64 071 73 748 35 120 67 707 11 114 38 752 121 646 35 404 94 324 14 388 60 140 17 242 31 444 4 108 40 151 	4 297 7 281 73 405 82 099 37 811 74 969 12 799 23 615 132 795 7 226 107 699 16 578 67 593 20 964 34 313 4 861 43 507 - 83 824
ADS AIV BAS BAYN BEI BMW CBK CON DAI DB1 DBK DPW DTE EOAN FME FRE HEI HEN3 IFX LHA	30 921 283 18 160 26 195 15 945 25 793 33 676 26 077 54 762 19 627 36 681 3 406 15 898 1 266 12 382 28 444 18 116 - 31 499 6 115	35 286 394 23 046 31 442 18 433 30 810 40 120 29 178 63 187 22 824 34 372 4 140 21 367 1 755 14 521 26 874 20 956 - 36 515 7 515	39 968 575 28 044 36 851 21 030 35 998 41 088 32 502 71 882 26 454 42 140 5 000 27 264 2 364 16 831 24 332 23 910 - 41 742 8 892	Peak - 0.075 45 093 980 33 558 42 762 23 664 41 453 35 718 36 021 80 629 30 525 50 664 6 233 33 409 3 463 19 370 16 284 26 966 - 47 484 10 548	Peak - 0.100 50 575 1 663 39 700 49 519 26 402 47 254 31 174 39 907 90 099 35 270 59 908 7 871 39 635 5 560 22 244 5 360 30 117 - 54 301 12 648	Peak - 0.125 50 272 2 743 46 766 57 000 29 328 53 655 10 751 43 920 99 954 40 394 70 333 9 861 46 320 8 698 25 238 6 136 33 293 - 62 839 15 196	28 165 4 032 54 954 65 163 32 213 60 483 12 381 48 190 110 593 45 854 81 715 12 165 53 142 13 005 28 402 6 845 36 637 -72 185 17 983	10 629 5 601 64 071 73 748 35 120 67 707 11 114 38 752 121 646 35 404 94 324 14 388 60 140 17 242 31 444 4 108 40 151 	4 297 7 281 73 405 82 099 37 811 74 969 12 799 23 615 132 795 7 226 107 699 16 578 67 593 20 964 34 313 4 861 43 507 - 83 824 23 714
ADS ALV BAS BAYN BEI BMW CBK CON DAI DB1 DBK DPW DTE EOAN FME FRE HEI HEN3 IFX LHA LIN	30 921 283 18 160 26 195 15 945 25 793 33 676 26 077 54 762 19 627 36 681 3 406 12 382 28 444 18 116 - - 31 499 6 115 1 422	35 286 394 23 046 31 442 18 433 30 810 40 120 29 178 63 187 22 824 34 372 4 140 21 367 1 755 14 521 26 874 20 956 - 36 515 7 515 1 767	39 968 575 28 044 36 851 21 030 35 998 41 088 32 502 71 882 26 454 42 140 5 000 27 264 2 364 16 831 24 332 23 910 - 41 742 8 892 2 166	Peak - 0.075 45 093 980 33 558 42 762 23 664 41 453 35 718 36 021 80 629 30 525 50 664 6 233 33 409 3 463 19 370 16 284 26 966 - 47 484 10 548 2 739	Peak - 0.100 50 575 1 663 39 700 49 519 26 402 47 254 31 174 39 907 90 099 35 270 59 908 7 871 39 635 5 560 22 244 5 360 30 117 - 54 301 12 648 3 705	Peak - 0.125 50 272 2 743 46 766 57 000 29 328 53 655 10 751 43 920 99 954 40 394 70 333 9 861 46 320 8 698 25 238 6 136 33 293 - 62 839 15 196 5 053	28 165 4 032 54 954 65 163 32 213 60 483 12 381 48 190 110 593 45 854 81 715 12 165 53 142 13 005 28 402 6 845 36 637 	10 629 5 601 64 071 73 748 35 120 67 707 11 114 38 752 121 646 35 404 94 324 14 388 60 140 17 242 31 444 4 108 40 151 	4 297 7 281 73 405 82 099 37 811 74 969 12 799 23 615 132 795 7 226 107 699 16 578 67 593 20 964 34 313 4 861 43 507 - 83 824 23 714 10 925
ADS AIV BAS BAYN BEI BMW CBK CON DAI DB1 DBK DPW DTE EOAN FME FRE HEI HEN3 IFX LHA LIN LXS	30 921 283 18 160 26 195 15 945 25 793 33 676 26 077 54 762 19 627 36 681 3 406 15 898 1 266 12 382 28 444 18 116 - 31 149 6 115 1 422 11 547	35 286 394 23 046 31 442 18 433 30 810 40 120 29 178 63 187 22 824 34 372 4 140 21 367 1 755 14 521 26 874 20 956 - 36 515 7 515 1 767 13 920	39 968 575 28 044 36 851 21 030 35 998 41 088 32 502 71 882 26 454 42 140 5 000 27 264 2 364 16 831 24 332 23 910 - 41 742 8 892 2 166 16 593	Peak - 0.075 45 093 980 33 558 42 762 23 664 41 453 35 718 36 021 80 629 30 525 50 664 6 233 33 409 3 463 19 370 16 284 26 966 - 47 484 10 548 2 739 19 606	Peak - 0.100 50 575 1 663 39 700 49 519 26 402 47 254 31 174 39 907 90 099 35 270 59 908 7 871 39 635 5 560 22 244 5 360 30 117 - 54 301 12 648 3 705 23 095	Peak - 0.125 50 272 2 743 46 766 57 000 29 328 53 655 10 751 43 920 99 954 40 394 70 333 9 861 46 320 8 698 25 238 6 136 33 293 - 62 839 15 196 5 053 26 695	28 165 4 032 54 954 65 163 32 213 60 483 12 381 48 190 110 593 45 854 81 715 12 165 53 142 13 005 28 402 6 845 36 637 - 72 185 17 983 6 810 30 538	10 629 5 601 64 071 73 748 35 120 67 707 11 114 38 752 121 646 35 404 94 324 14 388 60 140 17 242 31 444 4 108 40 151 - 80 774 20 867 8 821 34 767	4 297 7 281 73 405 82 099 37 811 74 969 12 799 23 615 132 795 7 226 107 699 16 578 67 593 20 964 34 313 4 861 43 507 - 83 824 23 714 10 925 39 377
ADS AIV BAS BAYN BEI BMW CBK CON DAI DBI DBK DPW DTE EOAN FME FRE HEI HEN3 IFX LHA LIN LXS MRK	30 921 283 18 160 26 195 15 945 25 793 33 676 26 077 54 762 19 627 36 681 3 406 15 898 1 266 12 382 28 444 18 116 - 31 499 6 115 1 422 11 547 1 657	35 286 394 23 046 31 442 18 433 30 810 40 120 29 178 63 187 22 824 34 372 4 140 21 367 1 755 14 521 26 874 20 956 36 515 7 515 1 767 13 920 2 028	39 968 575 28 044 36 851 21 030 35 998 41 088 32 502 71 882 26 454 42 140 5 000 27 264 2 364 16 831 24 332 23 910 - 41 742 8 892 2 166 16 593 2 490	Peak - 0.075 45 093 980 33 558 42 762 23 664 41 453 35 718 36 021 80 629 30 525 50 664 6 233 33 409 3 463 19 370 16 284 26 966 - 47 484 10 548 2 739 19 606 3 040	Peak - 0.100 50 575 1 663 39 700 49 519 26 402 47 254 31 174 39 907 90 099 35 270 59 908 7 871 39 635 5 560 22 244 5 360 30 117 - 54 301 12 648 3 705 23 095 3 691	Peak - 0.125 50 272 2 743 46 766 57 000 29 328 53 655 10 751 43 920 99 954 40 394 70 333 9 861 46 320 8 698 25 238 6 136 33 293 - 62 839 15 196 5 053 26 695 4 414	28 165 4 032 54 954 65 163 32 213 60 483 12 381 48 190 110 593 45 854 81 715 12 165 53 142 13 005 28 402 6 845 36 637 - 72 185 17 983 6 810 30 538 5 135	10 629 5 601 64 071 73 748 35 120 67 707 11 114 38 752 121 646 35 404 94 324 14 388 60 140 17 242 31 444 4 108 40 151 - 80 774 20 867 8 821 34 767 5 893	4 297 7 281 73 405 82 099 37 811 74 969 12 799 23 615 132 795 7 226 107 699 16 578 67 593 20 964 34 313 4 861 43 507 - 83 824 23 714 10 925 39 377 6 539
ADS ALV BAS BAYN BEI BMW CBK CON DAI DBI DBK DPW DTE EOAN FME FRE HEI HEN3 IFX LHA LIN LXS MRK MUV2	30 921 283 18 160 26 195 15 945 25 793 33 676 26 077 54 762 19 627 36 681 3 406 15 898 1 266 12 382 28 444 18 116 - 31 499 6 115 1 422 11 547 1 657 1 145	35 286 394 23 046 31 442 18 433 30 810 40 120 29 178 63 187 22 824 34 372 4 140 21 367 1 755 14 521 26 874 20 956 - 36 515 7 515 1 767 13 920 2 028 1 493	39 968 575 28 044 36 851 21 030 35 998 41 088 32 502 71 882 26 454 42 140 5 000 27 264 2 364 16 831 24 332 23 910 	Peak - 0.075 45 093 980 33 558 42 762 23 664 41 453 35 718 36 021 80 629 30 525 50 664 6 233 33 409 3 463 19 370 16 284 26 966 47 484 10 548 2 739 19 606 3 040 2 428	Peak - 0.100 50 575 1 663 39 700 49 519 26 402 47 254 31 174 39 907 90 099 35 270 59 908 7 871 39 635 5 560 22 244 5 360 30 117 - 54 301 12 648 3 705 23 095 3 691 3 318	Peak - 0.125 50 272 2 743 46 766 57 000 29 328 53 655 10 751 43 920 99 954 40 394 70 333 9 861 46 320 8 698 25 238 6 136 33 293 62 839 15 196 5 053 26 695 4 414 4 573	28 165 4 032 54 954 65 163 32 213 60 483 12 381 48 190 110 593 45 854 81 715 12 165 53 142 13 005 28 402 6 845 36 637 - 72 185 17 983 6 810 30 538 5 135 6 239	10 629 5 601 64 071 73 748 35 120 67 707 11 114 38 752 121 646 35 404 94 324 14 388 60 140 17 242 31 444 4 108 40 151 	4 297 7 281 73 405 82 099 37 811 74 969 12 799 23 615 132 795 7 226 107 699 16 578 67 593 20 964 34 313 4 861 43 507 - 83 824 23 714 10 925 39 377 6 539 10 290
ADS ALV BAS BAYN BEI BMW CBK CON DAI DB1 DBK DPW DTE EOAN FME FRE HEI HEN3 IFX LHA LIN LXS MRK MUV2 RWE	30 921 283 18 160 26 195 15 945 25 793 33 676 26 077 54 762 19 627 36 681 3 406 15 898 1 266 12 382 28 444 18 116 - 31 499 6 115 1 422 11 547 1 657 1 145 17 519	35 286 394 23 046 31 442 18 433 30 810 40 120 29 178 63 187 22 824 34 372 4 140 21 367 1 755 14 521 26 874 20 956 - 36 515 7 515 1 767 13 920 2 028 1 493 21 529	39 968 575 28 044 36 851 21 030 35 998 41 088 32 502 71 882 26 454 42 140 5 000 27 264 2 364 16 831 24 332 23 910 - 41 742 8 892 2 166 16 593 2 490 1 866 25 494	Peak - 0.075 45 093 980 33 558 42 762 23 664 41 453 35 718 36 021 80 629 30 525 50 664 6 233 33 409 3 463 19 370 16 284 26 966 - 47 484 10 548 2 739 19 606 3 040 2 428 29 483	Peak - 0.100 50 575 1 663 39 700 49 519 26 402 47 254 31 174 39 907 90 099 35 270 59 908 7 871 39 635 5 560 22 244 5 360 30 117 - 54 301 12 648 3 705 23 095 3 691 3 318 34 003	Peak - 0.125 50 272 2 743 46 766 57 000 29 328 53 655 10 751 43 920 99 954 40 394 70 333 9 861 46 320 8 698 25 238 6 136 33 293 - 62 839 15 196 5 053 26 695 4 414 4 573 38 907	28 165 4 032 54 954 65 163 32 213 60 483 12 381 48 190 110 593 45 854 81 715 12 165 53 142 13 005 28 402 6 845 36 637 - 72 185 17 983 6 810 30 538 5 135 6 239 44 709	10 629 5 601 64 071 73 748 35 120 67 707 11 114 38 752 121 646 35 404 94 324 14 388 60 140 17 242 31 444 4 108 40 151 - 80 774 20 867 8 821 34 767 5 893 8 210 51 344	4 297 7 281 73 405 82 099 37 811 74 969 12 799 23 615 132 795 7 226 107 699 16 578 67 593 20 964 34 313 4 861 43 507 - 83 824 23 714 10 925 39 377 6 539 10 290 58 359
ADS ALV BAS BAYN BEI BMW CBK CON DAI DB1 DBK DPW DTE EOAN FME FRE HEI HEN3 IFX LHA LIN LXS MRK MUV2 RWE SAP	30 921 283 18 160 26 195 15 945 25 793 33 676 26 077 54 762 19 627 36 681 3 406 12 382 28 444 18 116 - 31 499 6 115 1 422 11 547 1 657 1 145 17 519 13 213	35 286 394 23 046 31 442 18 433 30 810 40 120 29 178 63 187 22 824 34 372 4 140 21 367 1 755 14 521 26 874 20 956 - 36 515 7 515 1 767 13 920 2 028 1 493 21 529 15 657	39 968 575 28 044 36 851 21 030 35 998 41 088 32 502 71 882 26 454 42 140 5 000 27 264 2 364 16 831 24 332 23 910 - 41 742 8 892 2 166 16 593 2 490 1 866 25 494 18 212	Peak - 0.075 45 093 980 33 558 42 762 23 664 41 453 35 718 36 021 80 629 30 525 50 664 6 233 33 409 3 463 19 370 16 284 26 966 - 47 484 10 548 2 739 19 606 3 040 2 428 29 483 21 188	Peak - 0.100 50 575 1 663 39 700 49 519 26 402 47 254 31 174 39 907 90 099 35 270 59 908 7 871 39 635 5 560 22 244 5 360 30 117 54 301 12 648 3 705 23 095 3 691 3 318 34 003 24 919	Peak - 0.125 50 272 2 743 46 766 57 000 29 328 53 655 10 751 43 920 99 954 40 394 70 333 9 861 46 320 8 698 25 238 6 136 33 293 - 62 839 15 196 5 053 26 695 4 414 4 573 38 907 29 452	28 165 4 032 54 954 65 163 32 213 60 483 12 381 48 190 110 593 45 854 81 715 12 165 53 142 13 005 28 402 6 845 36 637 - 72 185 17 983 6 810 30 538 5 135 6 239 44 709 34 764	10 629 5 601 64 071 73 748 35 120 67 707 11 114 38 752 121 646 35 404 94 324 14 388 60 140 17 242 31 444 4 108 40 151 - 80 774 20 867 8 821 34 767 5 893 8 210 51 344 40 652	4 297 7 281 73 405 82 099 37 811 74 969 12 799 23 615 132 795 7 226 107 699 16 578 67 593 20 964 34 313 4 861 43 507 - 83 824 23 714 10 925 39 377 6 539 10 290 58 359 46 600
ADS AIV BAS AIV BAS BAYN BEI BMW CBK CON DAI DB1 DBK DPW DTE EOAN FME FRE HEI HEN3 IFX LHA LIN LXS MRK MUV2 RWE SAP SIE	30 921 283 18 160 26 195 15 945 25 793 33 676 26 077 54 762 19 627 36 681 3 406 12 382 28 444 18 116 - 31 499 6 115 1 422 11 547 1 657 1 145 17 519 13 213 18 183	35 286 394 23 046 31 442 18 433 30 810 40 120 29 178 63 187 22 824 34 372 4 140 21 367 1 755 14 521 26 874 20 956 - 36 515 7 515 1 767 13 920 2 028 1 493 21 529 15 657 22 674	39 968 575 28 044 36 851 21 030 35 998 41 088 32 502 71 882 26 454 42 140 5 000 27 264 2 364 16 831 24 332 23 910 - 41 742 8 892 2 166 16 593 2 490 1 866 25 494 18 212 27 466	Peak - 0.075 45 093 980 33 558 42 762 23 664 41 453 35 718 36 021 80 629 30 525 50 664 6 233 33 409 3 463 19 370 16 284 26 966 - 47 484 10 548 2 739 19 606 3 040 2 428 29 483 21 188 32 574	Peak - 0.100 50 575 1 663 39 700 49 519 26 402 47 254 31 174 39 907 90 099 35 270 59 908 7 871 39 635 5 560 22 244 5 360 30 117 - 54 301 12 648 3 705 23 095 3 691 3 318 34 003 24 919 38 546	Peak - 0.125 50 272 2 743 46 766 57 000 29 328 53 655 10 751 43 920 99 954 40 394 70 333 9 861 46 320 8 698 25 238 6 136 33 293 - 62 839 15 196 5 053 26 695 4 414 4 573 38 907 29 452 45 283	28 165 4 032 54 954 65 163 32 213 60 483 12 381 48 190 110 593 45 854 81 715 12 165 53 142 13 005 28 402 6 845 36 637 - 72 185 17 983 6 810 30 538 5 135 6 239 44 709 34 764 52 742	10 629 5 601 64 071 73 748 35 120 67 707 11 114 38 752 121 646 35 404 94 324 14 388 60 140 17 242 31 444 4 108 40 151 - 80 774 20 867 8 821 34 767 5 893 8 210 51 344 40 652 60 341	4 297 7 281 73 405 82 099 37 811 74 969 12 799 23 615 132 795 7 226 107 699 16 578 67 593 20 964 34 313 4 861 43 507 83 824 23 714 10 925 39 377 6 539 10 290 58 359 46 600 67 885
ADS ALV BAS BAYN BEI BMW CBK CON DAI DB1 DBK DPW DTE EOAN FME FRE HEI HEN3 IFX LHA LIN LXS MRK MUV2 RWE SAP	30 921 283 18 160 26 195 15 945 25 793 33 676 26 077 54 762 19 627 36 681 3 406 12 382 28 444 18 116 - 31 499 6 115 1 422 11 547 1 657 1 145 17 519 13 213	35 286 394 23 046 31 442 18 433 30 810 40 120 29 178 63 187 22 824 34 372 4 140 21 367 1 755 14 521 26 874 20 956 - 36 515 7 515 1 767 13 920 2 028 1 493 21 529 15 657	39 968 575 28 044 36 851 21 030 35 998 41 088 32 502 71 882 26 454 42 140 5 000 27 264 2 364 16 831 24 332 23 910 - 41 742 8 892 2 166 16 593 2 490 1 866 25 494 18 212	Peak - 0.075 45 093 980 33 558 42 762 23 664 41 453 35 718 36 021 80 629 30 525 50 664 6 233 33 409 3 463 19 370 16 284 26 966 - 47 484 10 548 2 739 19 606 3 040 2 428 29 483 21 188	Peak - 0.100 50 575 1 663 39 700 49 519 26 402 47 254 31 174 39 907 90 099 35 270 59 908 7 871 39 635 5 560 22 244 5 360 30 117 54 301 12 648 3 705 23 095 3 691 3 318 34 003 24 919	Peak - 0.125 50 272 2 743 46 766 57 000 29 328 53 655 10 751 43 920 99 954 40 394 70 333 9 861 46 320 8 698 25 238 6 136 33 293 - 62 839 15 196 5 053 26 695 4 414 4 573 38 907 29 452	28 165 4 032 54 954 65 163 32 213 60 483 12 381 48 190 110 593 45 854 81 715 12 165 53 142 13 005 28 402 6 845 36 637 - 72 185 17 983 6 810 30 538 5 135 6 239 44 709 34 764	10 629 5 601 64 071 73 748 35 120 67 707 11 114 38 752 121 646 35 404 94 324 14 388 60 140 17 242 31 444 4 108 40 151 - 80 774 20 867 8 821 34 767 5 893 8 210 51 344 40 652	4 297 7 281 73 405 82 099 37 811 74 969 12 799 23 615 132 795 7 226 107 699 16 578 67 593 20 964 34 313 4 861 43 507 - 83 824 23 714 10 925 39 377 6 539 10 290 58 359 46 600

Table 20: ADLMLR bid price process direction predictions computed on six months of data for each ticker at BATS and multiple Ks.

					Accuracy				
Ticker \K	Peak					Peak - 0.125			
ADS	76.02%	76.27%	76.45%	76.05%	75.55%	74.97%	74.13%	73.87%	73.42%
\mathbf{ALV}	79.26%	79.19%	79.01%	78.89%	78.44%	77.96%	77.51%	76.68%	75.78%
BAS	79.29%	79.67%	79.58%	79.28%	78.88%	78.11%	77.20%	76.17%	75.11%
BAYN	78.90%	79.05%	78.97%	78.67%	78.24%	77.70%	77.06%	76.15%	75.24%
BEI	80.07%	79.66%	79.11%	78.32%	77.30%	76.08%	74.28%	72.27%	69.60%
BMW	79.18%	79.14%	78.95%	78.87%	78.53%	78.28%	77.88%	77.30%	76.51%
CBK	69.38%	70.46%	71.52%	71.85%	72.06%	71.94%	71.80%	71.44%	71.17%
CON	75.42%	75.39%	75.48%	75.38%	75.19%	74.91%	75.41%	74.41%	74.14%
DAI DB1	74.64% 78.16%	74.59% $77.98%$	74.55% 78.01%	74.25% $77.76%$	73.99% $77.31%$	73.58% $76.92%$	73.07% $76.53%$	72.31% $75.63%$	72.17% $74.78%$
DBI	86.20%	82.93%	83.27%	83.32%	83.26%	83.05%	82.70%	82.32%	81.77%
DPW	77.03%	76.77%	76.52%	75.68%	74.60%	73.29%	71.85%	70.60%	69.09%
DTE	83.86%	83.44%	82.96%	82.33%	81.55%	80.63%	79.69%	78.63%	77.47%
EOAN	84.17%	83.09%	82.33%	81.35%	80.37%	79.42%	79.20%	78.44%	77.66%
FME	76.99%	76.88%	76.83%	76.27%	75.59%	74.32%	72.88%	71.37%	70.67%
FRE	78.26%	78.03%	77.46%	76.90%	73.93%	75.86%	71.98%	71.87%	72.15%
HEI	79.79%	79.26%	78.85%	77.98%	77.30%	76.56%	75.81%	74.77%	73.68%
HEN3	76.69%	76.60%	76.05%	75.30%	74.46%	73.85%	73.13%	72.11%	72.91%
IFX	78.26%	78.23%	78.03%	77.62%	76.98%	76.11%	74.81%	72.17%	69.50%
$_{ m LHA}$	86.66%	87.12%	87.05%	86.20%	85.49%	84.76%	84.09%	83.19%	82.35%
LIN	78.68%	78.31%	78.45%	78.27%	77.95%	77.45%	76.89%	76.19%	75.22%
LXS	80.46%	80.86%	80.83%	81.04%	80.98%	80.67%	79.94%	78.94%	78.07%
MRK	75.78%	75.82%	75.24%	74.69%	73.31%	72.02%	70.73%	69.68%	68.25%
MUV2	79.79%	79.21%	79.27%	78.82%	78.13%	77.57%	76.93%	76.09%	74.94%
RWE	-	-	-	-	-	-	-	-	-
SAP	78.35%	78.11%	77.70%	77.18%	76.54%	75.94%	75.04%	73.63%	71.73%
SIE	78.00%	78.10%	77.83%	77.33%	76.66%	75.80%	74.56%	73.28%	72.07%
TKA VOW3	84.76% 76.87%	84.89% 76.15%	84.07% 75.41%	83.90% $74.32%$	83.30% $73.35%$	82.59% $72.44%$	81.60% 71.61%	80.62% 70.89%	79.39% $69.98%$
VOWS	10.0170	10.1570	10.41/0	14.34/0	10.00/0	12.44/0	11.01/0	10.0970	09.90/0
				P					-
Ticker \K	Peak	Peak - 0.025	Peak - 0.050	Peak - 0.075	otential Oppor	rtunities		Peak - 0.175	Peak - 0.200
Ticker \K ADS	Peak 16 658	Peak - 0.025 19 906	Peak - 0.050 23 755	Peak - 0.075 28 191	otential Oppor			Peak - 0.175 23 346	Peak - 0.200 7 419
Ticker \K ADS ALV				Peak - 0.075	otential Oppor Peak - 0.100	rtunities Peak - 0.125	Peak - 0.150		
ADS ALV BAS	16 658	19 906	23755	Peak - 0.075 28 191 8 206 36 608	Peak - 0.100 30 847 8 709 43 650	Peak - 0.125 33 653	Peak - 0.150 39 495	23 346	7 419
ADS ALV BAS BAYN	16 658 4 870 20 357 25 715	19 906 6 344 24 871 31 102	23 755 7 446 30 271 37 115	Peak - 0.075 28 191 8 206 36 608 43 786	otential Oppor Peak - 0.100 30 847 8 709 43 650 51 053	Peak - 0.125 33 653 9 071 51 218 59 118	Peak - 0.150 39 495 9 351 59 218 68 008	23 346 9 677 68 748 77 702	7 419 10 098 79 569 87 659
ADS ALV BAS BAYN BEI	16 658 4 870 20 357 25 715 14 178	19 906 6 344 24 871 31 102 16 890	23 755 7 446 30 271 37 115 19 827	Peak - 0.075 28 191 8 206 36 608 43 786 23 281	otential Oppor Peak - 0.100 30 847 8 709 43 650 51 053 27 085	Peak - 0.125 33 653 9 071 51 218 59 118 26 959	Peak - 0.150 39 495 9 351 59 218 68 008 29 558	23 346 9 677 68 748 77 702 31 972	7 419 10 098 79 569 87 659 31 720
ADS ALV BAS BAYN BEI BMW	16 658 4 870 20 357 25 715 14 178 16 988	19 906 6 344 24 871 31 102 16 890 20 273	23 755 7 446 30 271 37 115 19 827 24 103	Peak - 0.075 28 191 8 206 36 608 43 786 23 281 28 490	otential Oppor Peak - 0.100 30 847 8 709 43 650 51 053 27 085 33 255	Peak - 0.125 33 653 9 071 51 218 59 118 26 959 38 726	Peak - 0.150 39 495 9 351 59 218 68 008 29 558 44 826	23 346 9 677 68 748 77 702 31 972 51 328	7 419 10 098 79 569 87 659 31 720 58 495
ADS ALV BAS BAYN BEI BMW CBK	16 658 4 870 20 357 25 715 14 178 16 988 6 026	19 906 6 344 24 871 31 102 16 890 20 273 7 875	23 755 7 446 30 271 37 115 19 827 24 103 9 899	Peak - 0.075 28 191 8 206 36 608 43 786 23 281 28 490 12 208	otential Oppor Peak - 0.100 30 847 8 709 43 650 51 053 27 085 33 255 14 584	runities Peak - 0.125 33 653 9 071 51 218 59 118 26 959 38 726 17 098	Peak - 0.150 39 495 9 351 59 218 68 008 29 558 44 826 19 777	23 346 9 677 68 748 77 702 31 972 51 328 22 585	7 419 10 098 79 569 87 659 31 720 58 495 25 456
ADS ALV BAS BAYN BEI BMW CBK CON	16 658 4 870 20 357 25 715 14 178 16 988 6 026 18 493	19 906 6 344 24 871 31 102 16 890 20 273 7 875 21 154	23 755 7 446 30 271 37 115 19 827 24 103 9 899 24 325	Peak - 0.075 28 191 8 206 36 608 43 786 23 281 28 490 12 208 27 894	otential Oppor Peak - 0.100 30 847 8 709 43 650 51 053 27 085 33 255 14 584 31 800	runities Peak - 0.125 33 653 9 071 51 218 59 118 26 959 38 726 17 098 36 206	Peak - 0.150 39 495 9 351 59 218 68 008 29 558 44 826 19 777 7 939	23 346 9 677 68 748 77 702 31 972 51 328 22 585 7 339	7 419 10 098 79 569 87 659 31 720 58 495 25 456 7 502
ADS ALV BAS BAYN BEI BMW CBK CON DAI	16 658 4 870 20 357 25 715 14 178 16 988 6 026 18 493 27 757	19 906 6 344 24 871 31 102 16 890 20 273 7 875 21 154 32 729	23 755 7 446 30 271 37 115 19 827 24 103 9 899 24 325 38 415	Peak - 0.075 28 191 8 206 36 608 43 786 23 281 28 490 12 208 27 894 44 663	otential Oppor Peak - 0.100 30 847 8 709 43 650 51 053 27 085 33 255 14 584 31 800 51 605	runities Peak - 0.125 33 653 9 071 51 218 59 118 26 959 38 726 17 098 36 206 59 466	Peak - 0.150 39 495 9 351 59 218 68 008 29 558 44 826 19 777 7 939 68 222	23 346 9 677 68 748 77 702 31 972 51 328 22 585 7 339 78 085	7 419 10 098 79 569 87 659 31 720 58 495 25 456 7 502 62 966
ADS ALV BAS BAYN BEI BMW CBK CON DAI DB1	16 658 4 870 20 357 25 715 14 178 16 988 6 026 18 493 27 757 7 293	19 906 6 344 24 871 31 102 16 890 20 273 7 875 21 154 32 729 8 680	23 755 7 446 30 271 37 115 19 827 24 103 9 899 24 325 38 415 10 281	Peak - 0.075 28 191 8 206 36 608 43 786 23 281 28 490 12 208 27 894 44 663 12 158	otential Oppor Peak - 0.100 30 847 8 709 43 650 51 053 27 085 33 255 14 584 31 800 51 605 14 211	Peak - 0.125 33 653 9 071 51 218 59 118 26 959 38 726 17 098 36 206 59 466 16 655	Peak - 0.150 39 495 9 351 59 218 68 008 29 558 44 826 19 777 7 939 68 222 19 480	23 346 9 677 68 748 77 702 31 972 51 328 22 585 7 339 78 085 22 834	7 419 10 098 79 569 87 659 31 720 58 495 25 456 7 502 62 966 26 717
ADS ALV BAS BAYN BEI BMW CBK CON DAI DB1 DBK	16 658 4 870 20 357 25 715 14 178 16 988 6 026 18 493 27 757 7 293 30 084	19 906 6 344 24 871 31 102 16 890 20 273 7 875 21 154 32 729 8 680 26 839	23 755 7 446 30 271 37 115 19 827 24 103 9 899 24 325 38 415 10 281 33 668	Peak - 0.075 28 191 8 206 36 608 43 786 23 281 28 490 12 208 27 894 44 663 12 158 41 185	otential Oppor Peak - 0.100 30 847 8 709 43 650 51 053 27 085 33 255 14 584 31 800 51 605 14 211 49 402	Peak - 0.125 33 653 9 071 51 218 59 118 26 959 38 726 17 098 36 206 59 466 16 655 58 302	Peak - 0.150 39 495 9 351 59 218 68 008 29 558 44 826 19 777 7 939 68 222 19 480 68 056	23 346 9 677 68 748 77 702 31 972 51 328 22 585 7 339 78 085 22 834 78 582	7 419 10 098 79 569 87 659 31 720 58 495 25 456 7 502 62 966 26 717 89 943
ADS ALV BAS BAYN BEI BMW CBK CON DAI DBI DBK DPW	16 658 4 870 20 357 25 715 14 178 16 988 6 026 18 493 27 757 7 293 30 084 6 952	19 906 6 344 24 871 31 102 16 890 20 273 7 875 21 154 32 729 8 680 26 839 8 389	23 755 7 446 30 271 37 115 19 827 24 103 9 899 24 325 38 415 10 281 33 668 9 972	Peak - 0.075 28 191 8 206 36 608 43 786 23 281 28 490 12 208 27 894 44 663 12 158 41 185 11 647	otential Oppor Peak - 0.100 30 847 8 709 43 650 51 053 27 085 33 255 14 584 31 800 51 605 14 211 49 402 13 573	Peak - 0.125 33 653 9 071 51 218 59 118 26 959 38 726 17 098 36 206 59 466 16 655 58 302 15 775	Peak - 0.150 39 495 9 351 59 218 68 008 29 558 44 826 19 777 7 939 68 222 19 480 68 056 17 121	23 346 9 677 68 748 77 702 31 972 51 328 22 585 7 339 78 085 22 834 78 582 18 375	7 419 10 098 79 569 87 659 31 720 58 495 25 456 7 502 62 966 26 717 89 943 20 361
ADS ALV BAS BAYN BEI BMW CBK CON DAI DB1 DBK DPW DTE	16 658 4 870 20 357 25 715 14 178 16 988 6 026 18 493 27 757 7 293 30 084 6 952 19 527	19 906 6 344 24 871 31 102 16 890 20 273 7 875 21 154 32 729 8 680 26 839 8 389 24 681	23 755 7 446 30 271 37 115 19 827 24 103 9 899 24 325 38 415 10 281 33 668 9 972 30 420	Peak - 0.075 28 191 8 206 36 608 43 786 23 281 28 490 12 208 27 894 44 663 12 158 41 185 11 647 36 474	otential Oppor Peak - 0.100 30 847 8 709 43 650 51 053 27 085 33 255 14 584 31 800 51 605 14 211 49 402 13 573 42 941	Peak - 0.125 33 653 9 071 51 218 59 118 26 959 38 726 17 098 36 206 59 466 16 655 58 302 15 775 49 656	Peak - 0.150 39 495 9 351 59 218 68 008 29 558 44 826 19 777 7 939 68 222 19 480 68 056 17 121 56 636	23 346 9 677 68 748 77 702 31 972 51 328 22 585 7 339 78 085 22 834 78 582 18 375 63 938	7 419 10 098 79 569 87 659 31 720 58 495 25 456 7 502 62 966 26 717 89 943 20 361 71 807
ADS ALV BAS BAYN BEI BMW CBK CON DAI DBI DBK DPW DTE EOAN FME	16 658 4 870 20 357 25 715 14 178 16 988 6 026 18 493 27 757 7 293 30 084 6 952	19 906 6 344 24 871 31 102 16 890 20 273 7 875 21 154 32 729 8 680 26 839 8 389	23 755 7 446 30 271 37 115 19 827 24 103 9 899 24 325 38 415 10 281 33 668 9 972 30 420 7 070 15 681	Peak - 0.075 28 191 8 206 36 608 43 786 23 281 28 490 12 208 27 894 44 663 12 158 41 185 11 647	otential Oppor Peak - 0.100 30 847 8 709 43 650 51 053 27 085 33 255 14 584 31 800 51 605 14 211 49 402 13 573	Peak - 0.125 33 653 9 071 51 218 59 118 26 959 38 726 17 098 36 206 59 466 16 655 58 302 15 775	Peak - 0.150 39 495 9 351 59 218 68 008 29 558 44 826 19 777 7 939 68 222 19 480 68 056 17 121	23 346 9 677 68 748 77 702 31 972 51 328 22 585 7 339 78 085 22 834 78 582 18 375	7 419 10 098 79 569 87 659 31 720 58 495 25 456 7 502 62 966 26 717 89 943 20 361
ADS ALV BAS BAYN BEI BMW CBK CON DAI DBI DBK DPW DTE EOAN FME	16 658 4 870 20 357 25 715 14 178 16 988 6 026 18 493 27 757 7 293 30 084 6 952 19 527 2 091	19 906 6 344 24 871 31 102 16 890 20 273 7 875 21 154 32 729 8 680 26 839 8 389 24 681 4 359	23 755 7 446 30 271 37 115 19 827 24 103 9 899 24 325 38 415 10 281 33 668 9 972 30 420 7 070 15 681	Peak - 0.075 28 191 8 206 36 608 43 786 23 281 28 490 12 208 27 894 44 663 12 158 41 185 11 647 36 474 9 811 18 746	otential Oppor Peak - 0.100 30 847 8 709 43 650 51 053 27 085 33 255 14 584 31 800 51 605 14 211 49 402 13 573 42 941 12 817	Peak - 0.125 33 653 9 071 51 218 59 118 26 959 38 726 17 098 36 206 59 466 16 655 58 302 15 775 49 656 14 278	Peak - 0.150 39 495 9 351 59 218 68 008 29 558 44 826 19 777 7 939 68 222 19 480 68 056 17 121 56 636 15 315	23 346 9 677 68 748 77 702 31 972 51 328 22 585 7 339 78 085 22 834 78 582 18 375 63 938 16 757	7 419 10 098 79 569 87 659 31 720 58 495 25 456 7 502 62 966 26 717 89 943 20 361 71 807 18 021
ADS AIV BAS BAYN BEI BMW CBK CON DAI DBI DBK DPW DTE EOAN FME FRE HEI	16 658 4 870 20 357 25 715 14 178 16 988 6 026 18 493 27 757 7 293 30 084 6 952 19 522 2 091 10 772	19 906 6 344 24 871 31 102 16 890 20 273 7 875 21 154 32 729 8 680 26 839 8 389 24 681 4 359 13 039	23 755 7 446 30 271 37 115 19 827 24 103 9 899 24 325 38 415 10 281 33 668 9 972 30 420 7 070	Peak - 0.075 28 191 8 206 36 608 43 786 23 281 28 490 12 208 27 894 44 663 12 158 41 185 11 647 36 474 9 811	otential Oppor Peak - 0.100 30 847 8 709 43 650 51 053 27 085 33 255 14 584 31 800 51 605 14 211 49 402 13 573 42 941 12 817 22 141	Peak - 0.125 33 653 9 071 51 218 59 118 26 959 38 726 17 098 36 206 59 466 16 655 58 302 15 775 49 656 14 278 26 056	Peak - 0.150 39 495 9 351 59 218 68 008 29 558 44 826 19 777 7 939 68 222 19 480 68 056 17 121 56 636 15 315 30 596	23 346 9 677 68 748 77 702 31 972 51 328 22 585 7 339 78 085 22 834 78 582 18 375 63 938 16 757 35 639	7 419 10 098 79 569 87 659 31 720 58 495 25 456 7 502 62 966 26 717 89 943 20 361 71 807 18 021 33 514
ADS ALV BAS BAYN BEI BMW CBK CON DAI DBI DBK DPW DTE EOAN FME FRE HEI HEN3	16 658 4 870 20 357 25 715 14 178 16 988 6 026 18 493 27 757 7 293 30 084 6 952 19 527 2 091 10 772 16 801	19 906 6 344 24 871 31 102 16 890 20 273 7 875 21 154 32 729 8 680 26 839 8 389 24 681 4 359 13 039 19 567 11 770 13 663	23 755 7 446 30 271 37 115 19 827 24 103 9 899 24 325 38 415 10 281 33 668 9 972 30 420 7 070 15 681 21 713	Peak - 0.075 28 191 8 206 36 608 43 786 23 281 28 490 12 208 27 894 44 663 12 158 41 185 11 647 36 474 9 811 18 746 25 015	otential Oppor Peak - 0.100 30 847 8 709 43 650 51 053 27 085 33 255 14 584 31 800 51 605 14 211 49 402 13 573 42 941 12 817 22 141 18 485	Peak - 0.125 33 653 9 071 51 218 59 118 26 959 38 726 17 098 36 206 59 466 16 655 58 302 15 775 49 656 14 278 26 056 8 513	Peak - 0.150 39 495 9 351 59 218 68 008 29 558 44 826 19 777 7 939 68 222 19 480 68 056 17 121 56 636 15 315 30 596 4 575	23 346 9 677 68 748 77 702 31 972 51 328 22 585 7 339 78 085 22 834 78 582 18 375 63 938 16 757 35 639 2 574	7 419 10 098 79 569 87 659 31 720 58 495 25 456 7 502 62 966 26 717 89 943 20 361 71 807 18 021 33 514 3 163
ADS ALV BAS BAYN BEI BMW CBK CON DAI DB1 DBK DPW DTE EOAN FME FRE HEI HEN3 IFX	16 658 4 870 20 357 25 715 14 178 16 988 6 026 18 493 27 757 7 293 30 084 6 952 19 527 2 091 10 772 16 801 10 130 12 073 24 511	19 906 6 344 24 871 31 102 16 890 20 273 7 875 21 154 32 729 8 680 26 839 8 389 24 681 4 359 13 039 19 567 11 770 13 663 29 214	23 755 7 446 30 271 37 115 19 827 24 103 9 899 24 325 38 415 10 281 33 668 9 972 30 420 7 070 15 681 21 713 13 553 15 491 34 819	Peak - 0.075 28 191 8 206 36 608 43 786 23 281 28 490 12 208 27 894 44 663 12 158 41 185 11 647 36 474 9 811 18 746 25 015 15 539 17 561 41 175	otential Oppor Peak - 0.100 30 847 8 709 43 650 51 053 27 085 33 255 14 584 31 800 51 605 14 211 49 402 13 573 42 941 12 817 22 141 18 485 17 796 19 849 48 318	Peak - 0.125 33 653 9 071 51 218 59 118 26 959 38 726 17 098 36 206 59 466 16 655 58 302 15 775 49 656 14 278 26 056 8 513 20 102 22 378 56 331	Peak - 0.150 39 495 9 351 59 218 68 008 29 558 44 826 19 777 7 939 68 222 19 480 68 056 17 121 56 636 15 315 30 596 4 575 22 509 20 441 58 735	23 346 9 677 68 748 77 702 31 972 51 328 22 585 7 339 78 085 22 834 78 582 18 375 63 938 16 757 35 639 2 574 25 152 21 923 56 609	7 419 10 098 79 569 87 659 31 720 58 495 25 456 7 502 62 966 26 717 89 943 20 361 71 807 18 021 33 514 3 163 28 017 20 310 37 044
ADS AIV BAS BAYN BEI BMW CBK CON DAI DB1 DBK DPW DTE EOAN FME FRE HEI HEN3 IFX LHA	16 658 4 870 20 357 25 715 14 178 16 988 6 026 18 493 27 757 7 293 30 084 6 952 19 527 2 091 10 772 16 801 10 130 12 073 24 511 3 906	19 906 6 344 24 871 31 102 16 890 20 273 7 875 21 154 32 729 8 680 26 839 8 389 24 681 4 359 13 039 19 567 11 770 13 663 29 214 5 705	23 755 7 446 30 271 37 115 19 827 24 103 9 899 24 325 38 415 10 281 33 668 9 972 30 420 7 070 15 681 21 713 13 553 15 491 34 819 7 584	Peak - 0.075 28 191 8 206 36 608 43 786 23 281 28 490 12 208 27 894 44 663 12 158 41 185 11 647 36 474 9 811 18 746 25 015 15 539 17 561 41 175 9 524	otential Oppor Peak - 0.100 30 847 8 709 43 650 51 053 27 085 33 255 14 584 31 800 51 605 14 211 49 402 13 573 42 941 12 817 22 141 18 485 17 796 19 849 48 318 11 398	Peak - 0.125 33 653 9 071 51 218 59 118 26 959 38 726 17 098 36 206 59 466 16 655 58 302 15 775 49 656 14 278 26 056 8 513 20 102 22 378 56 331 13 261	Peak - 0.150 39 495 9 351 59 218 68 008 29 558 44 826 19 777 7 939 68 222 19 480 68 056 17 121 56 636 15 315 30 596 4 575 22 509 20 441 58 735 15 265	23 346 9 677 68 748 77 702 31 972 51 328 22 585 7 339 78 085 22 834 78 582 18 375 63 938 16 757 35 639 2 574 25 152 21 923 56 609 17 372	7 419 10 098 79 569 87 659 31 720 58 495 25 456 7 502 62 966 26 717 89 943 20 361 71 807 18 021 33 514 3 163 28 017 20 310 37 044 19 775
ADS ALV BAS BAYN BEI BMW CBK CON DAI DB1 DBK DPW DTE EOAN FME FRE HEI HEN3 IFX LHA LIN	16 658 4 870 20 357 25 715 14 178 16 988 6 026 18 493 27 757 7 293 30 084 6 952 2 091 10 772 16 801 10 130 12 073 24 511 3 906 5 484	19 906 6 344 24 871 31 102 16 890 20 273 7 875 21 154 32 729 8 680 26 839 8 389 24 681 4 359 13 039 19 567 11 770 13 663 29 214 5 705 7 013	23 755 7 446 30 271 37 115 19 827 24 103 9 899 24 325 38 415 10 281 33 668 9 972 30 420 7 070 15 681 21 713 13 553 15 491 34 819 7 584 8 264	Peak - 0.075 28 191 8 206 36 608 43 786 23 281 28 490 12 208 27 894 44 663 12 158 41 185 11 647 36 474 9 811 18 746 25 015 15 539 17 561 41 175 9 524 9 260	otential Oppor Peak - 0.100 30 847 8 709 43 650 51 053 27 085 33 255 14 584 31 800 51 605 14 211 49 402 13 573 42 941 12 817 22 141 18 485 17 796 19 849 48 318 11 398 10 026	Peak - 0.125 33 653 9 071 51 218 59 118 26 959 38 726 17 098 36 206 59 466 16 655 58 302 15 775 49 656 14 278 26 056 8 513 20 102 22 378 56 331 13 261 10 618	Peak - 0.150 39 495 9 351 59 218 68 008 29 558 44 826 19 777 7 939 68 222 19 480 68 056 17 121 56 636 15 315 30 596 4 575 22 509 20 441 58 735 15 265 11 162	23 346 9 677 68 748 77 702 31 972 51 328 22 585 7 339 78 085 22 834 78 582 18 375 63 938 16 757 35 639 2 574 25 152 21 923 56 609 17 372 11 695	7 419 10 098 79 569 87 659 31 720 58 495 25 456 7 502 62 966 26 717 89 943 20 361 71 807 18 021 33 514 3 163 28 017 20 310 37 044 19 775 12 327
ADS AIV BAS BAYN BEI BMW CBK CON DAI DBI DBK DPW DTE EOAN FME FRE HEI HEN3 IFX LHA LIN LXS	16 658 4 870 20 357 25 715 14 178 16 988 6 026 18 493 27 757 7 293 30 084 6 952 19 527 2 091 10 772 2 16 801 10 130 12 073 24 511 3 906 5 484 4 135	19 906 6 344 24 871 31 102 16 890 20 273 7 875 21 154 32 729 8 680 26 839 8 389 24 681 4 359 13 039 19 567 11 770 13 663 29 214 5 705 7 013 5 163	23 755 7 446 30 271 37 115 19 827 24 103 9 899 24 325 38 415 10 281 33 668 9 972 30 420 7 070 15 681 21 713 13 553 15 491 34 819 7 584 8 264 6 347	Peak - 0.075 28 191 8 206 36 608 43 786 23 281 28 490 12 208 27 894 44 663 12 158 41 185 11 647 36 474 9 811 18 746 25 015 15 539 17 561 41 175 9 524 9 260 7 658	otential Oppor Peak - 0.100 30 847 8 709 43 650 51 053 27 085 33 255 14 584 31 800 51 605 14 211 49 402 13 573 42 941 12 817 22 141 18 485 17 796 19 849 48 318 11 398 10 026 9 341	Peak - 0.125 33 653 9 071 51 218 59 118 26 959 38 726 17 098 36 206 59 466 16 655 58 302 15 775 49 656 14 278 26 056 8 513 20 102 22 378 56 331 13 261 10 618 11 274	Peak - 0.150 39 495 9 351 59 218 68 008 29 558 44 826 19 777 7 939 68 222 19 480 68 056 17 121 56 636 15 315 30 596 4 575 22 509 20 441 58 735 15 265 11 162 13 570	23 346 9 677 68 748 77 702 31 972 51 328 22 585 7 339 78 085 22 834 78 582 18 375 63 938 16 757 35 639 2 574 25 152 21 923 56 609 17 372 11 695 16 139	7 419 10 098 79 569 87 659 31 720 58 495 25 456 7 502 62 966 26 717 89 943 20 361 71 807 18 021 33 514 3 163 28 017 20 310 37 044 19 775 12 327 19 026
ADS AIV BAS BAYN BEI BMW CBK CON DAI DBI DBK DPW DTE EOAN FME FRE HEI HEN3 IFX LHA LIN LXS MRK	16 658 4 870 20 357 25 715 14 178 16 988 6 026 18 493 27 757 7 293 30 084 6 952 19 527 2 091 10 772 16 801 10 130 12 073 24 511 3 906 5 484 4 135 3 030	19 906 6 344 24 871 31 102 16 890 20 273 7 875 21 154 32 729 8 680 26 839 8 389 24 681 4 359 13 039 19 567 11 770 13 663 29 214 5 705 7 013 5 163 3 581	23 755 7 446 30 271 37 115 19 827 24 103 9 899 24 325 38 415 10 281 33 668 9 972 30 420 7 070 15 681 21 713 13 553 15 491 34 819 7 584 8 264 6 347 4 132	Peak - 0.075 28 191 8 206 36 608 43 786 23 281 28 490 12 208 27 894 44 663 12 158 41 185 11 647 36 474 9 811 18 746 25 015 15 539 17 561 41 175 9 524 9 260 7 658 4 626	otential Oppor Peak - 0.100 30 847 8 709 43 650 51 053 27 085 33 255 14 584 31 800 51 605 14 211 49 402 13 573 42 941 12 817 22 141 18 485 17 796 19 849 48 318 11 398 10 026 9 341 5 181	Peak - 0.125 33 653 9 071 51 218 59 118 26 959 38 726 17 098 36 206 59 466 16 655 58 302 15 775 49 656 14 278 26 056 8 513 20 102 22 378 56 331 13 261 10 618 11 274 5 722	Peak - 0.150 39 495 9 351 59 218 68 008 29 558 44 826 19 777 7 939 68 222 19 480 68 056 17 121 56 636 15 315 30 596 4 575 22 509 20 441 58 735 15 265 11 162 13 570 6 369	23 346 9 677 68 748 77 702 31 972 51 328 22 585 7 339 78 085 22 834 78 582 18 375 63 938 16 757 35 639 2 574 25 152 21 923 56 609 17 372 11 695 16 139 6 976	7 419 10 098 79 569 87 659 31 720 58 495 25 456 7 502 62 966 26 717 89 943 20 361 71 807 18 021 33 514 3 163 28 017 20 310 37 044 19 775 12 327 19 026 7 707
ADS ALV BAS BAYN BEI BMW CBK CON DAI DBI DBK DPW DTE EOAN FME FRE HEI HEN3 IFX LHA LIN LXS MRK MUV2	16 658 4 870 20 357 25 715 14 178 16 988 6 026 18 493 27 757 7 293 30 084 6 952 19 527 2 091 10 772 16 801 10 130 12 073 24 511 3 906 5 484 4 135 3 030 3 617	19 906 6 344 24 871 31 102 16 890 20 273 7 875 21 154 32 729 8 680 26 839 8 389 24 681 4 359 13 039 19 567 11 770 13 663 29 214 5 705 7 013 5 163 3 581 5 042	23 755 7 446 30 271 37 115 19 827 24 103 9 899 24 325 38 415 10 281 33 668 9 972 30 420 7 070 15 681 21 713 13 553 15 491 34 819 7 584 8 264 6 347 4 132 6 265	Peak - 0.075 28 191 8 206 36 608 43 786 23 281 28 490 12 208 27 894 44 663 12 158 41 185 11 647 36 474 9 811 18 746 25 015 15 539 17 561 41 175 9 524 9 260 7 658 4 626 7 312	otential Oppor Peak - 0.100 30 847 8 709 43 650 51 053 27 085 33 255 14 584 31 800 51 605 14 211 49 402 13 573 42 941 12 817 22 141 18 485 17 796 19 849 48 318 11 398 10 026 9 341 5 181 8 176	Peak - 0.125 33 653 9 071 51 218 59 118 26 959 38 726 17 098 36 206 59 466 16 655 58 302 15 775 49 656 14 278 26 056 8 513 20 102 22 378 56 331 13 261 10 618 11 274 5 722 8 885	Peak - 0.150 39 495 9 351 59 218 68 008 29 558 44 826 19 777 7 939 68 222 19 480 68 056 17 121 56 636 15 315 30 596 4 575 22 509 20 441 58 735 15 265 11 162 13 570 6 369 9 537	23 346 9 677 68 748 77 702 31 972 51 328 22 585 7 339 78 085 22 834 78 582 18 375 63 938 16 757 35 639 2 574 25 152 21 923 56 609 17 372 11 695 16 139 6 976 10 194	7 419 10 098 79 569 87 659 31 720 58 495 25 456 7 502 62 966 26 717 89 943 20 361 71 807 18 021 33 514 3 163 28 017 20 310 37 044 19 775 12 327 19 026 7 707 10 932
ADS ALV BAS BAYN BEI BMW CBK CON DAI DB1 DBK DPW DTE EOAN FME FRE HEI HEN3 IFX LHA LIN LXS MRK MUV2 RWE	16 658 4 870 20 357 25 715 14 178 16 988 6 026 18 493 27 757 7 293 30 084 6 952 19 527 2 091 10 772 16 801 10 130 12 073 24 511 3 906 5 484 4 135 3 030 3 617	19 906 6 344 24 871 31 102 16 890 20 273 7 875 21 154 32 729 8 680 26 839 8 389 24 681 4 359 13 039 19 567 11 770 13 663 29 214 5 705 7 013 5 163 3 581 5 042	23 755 7 446 30 271 37 115 19 827 24 103 9 899 24 325 38 415 10 281 33 668 9 972 30 420 7 070 15 681 21 713 13 553 15 491 34 819 7 584 8 264 6 347 4 132 6 265	Peak - 0.075 28 191 8 206 36 608 43 786 23 281 28 490 12 208 27 894 44 663 12 158 41 185 11 647 36 474 9 811 18 746 25 015 15 539 17 561 41 175 9 524 9 260 7 658 4 626 7 312	Otential Oppor Peak - 0.100 30 847 8 709 43 650 51 053 27 085 33 255 14 584 31 800 51 605 14 211 49 402 13 573 42 941 12 817 22 141 18 485 17 796 19 849 48 318 11 398 10 026 9 341 5 181 8 176 -	Peak - 0.125 33 653 9 071 51 218 59 118 26 959 38 726 17 098 36 206 59 466 16 655 58 302 15 775 49 656 14 278 26 056 8 513 20 102 22 378 56 331 13 261 10 618 11 274 5 722 8 885	Peak - 0.150 39 495 9 351 59 218 68 008 29 558 44 826 19 777 7 939 68 222 19 480 68 056 17 121 56 636 15 315 30 596 4 575 22 509 20 441 58 735 15 265 11 162 13 570 6 369 9 537	23 346 9 677 68 748 77 702 31 972 51 328 22 585 7 339 78 085 22 834 78 582 18 375 63 938 16 757 35 639 2 574 25 152 21 923 56 609 17 372 11 695 16 139 6 976 10 194	7 419 10 098 79 569 87 659 31 720 58 495 25 456 7 502 62 966 26 717 89 943 20 361 71 807 18 021 33 514 3 163 28 017 20 310 37 044 19 775 12 327 19 026 7 707 10 932
ADS ALV BAS BAYN BEI BMW CBK CON DAI DB1 DBK DPW DTE EOAN FME FRE HEI HEN3 IFX LHA LIN LXS MRK MUV2 RWE SAP	16 658 4 870 20 357 25 715 14 178 16 988 6 026 18 493 27 757 7 293 30 084 6 952 19 527 2 091 10 772 16 801 10 130 12 073 24 511 3 906 5 484 4 135 3 030 3 617 15 259	19 906 6 344 24 871 31 102 16 890 20 273 7 875 21 154 32 729 8 680 26 839 8 389 24 681 4 359 13 039 19 567 11 770 13 663 29 214 5 705 7 013 5 163 3 581 5 042 - 19 120	23 755 7 446 30 271 37 115 19 827 24 103 9 899 24 325 38 415 10 281 33 668 9 972 30 420 7 070 15 681 21 713 13 553 15 491 34 819 7 584 8 264 6 347 4 132 6 265 22 756	Peak - 0.075 28 191 8 206 36 608 43 786 23 281 28 490 12 208 27 894 44 663 12 158 41 185 11 647 36 474 9 811 18 746 25 015 15 539 17 561 41 175 9 524 9 260 7 658 4 626 7 312 - 26 421	otential Oppor Peak - 0.100 30 847 8 709 43 650 51 053 27 085 33 255 14 584 31 800 51 605 14 211 49 402 13 573 42 941 12 817 22 141 18 485 17 796 19 849 48 318 11 398 10 026 9 341 5 181 8 176 - 30 150	Peak - 0.125 33 653 9 071 51 218 59 118 26 959 38 726 17 098 36 206 59 466 16 655 58 302 15 775 49 656 14 278 26 056 8 513 20 102 22 378 56 331 13 261 10 618 11 274 5 722 8 885 - 34 157	Peak - 0.150 39 495 9 351 59 218 68 008 29 558 44 826 19 777 7 939 68 222 19 480 68 056 17 121 56 636 15 315 30 596 4 575 22 509 20 441 58 735 15 265 11 162 13 570 6 369 9 537 - 38 404	23 346 9 677 68 748 77 702 31 972 51 328 22 585 7 339 78 085 22 834 78 582 18 375 63 938 16 757 35 639 2 574 25 152 21 923 56 609 17 372 11 695 16 139 6 976 10 194 - - - - - - - - - - - - -	7 419 10 098 79 569 87 659 31 720 58 495 25 456 7 502 62 966 26 717 89 943 20 361 71 807 18 021 33 514 3 163 28 017 20 310 37 044 19 775 12 327 19 026 7 707 10 932 - 50 664
ADS AIV BAS AIV BAS BAYN BEI BMW CBK CON DAI DB1 DBK DPW DTE EOAN FME FRE HEI HEN3 IFX LHA LIN LXS MRK MUV2 RWE SAP SIE	16 658 4 870 20 357 25 715 14 178 16 988 6 026 18 493 27 757 7 293 30 084 6 952 2 091 10 772 16 801 10 130 12 073 24 511 3 906 5 484 4 135 3 030 3 617 	19 906 6 344 24 871 31 102 16 890 20 273 7 875 21 154 32 729 8 680 26 839 8 389 24 681 4 359 13 039 19 567 11 770 13 663 29 214 5 705 7 013 5 163 3 581 5 042 	23 755 7 446 30 271 37 115 19 827 24 103 9 899 24 325 38 415 10 281 33 668 9 972 30 420 7 070 15 681 21 713 13 553 15 491 34 819 7 584 8 264 6 347 4 132 6 265 - 22 756 25 579	Peak - 0.075 28 191 8 206 36 608 43 786 23 281 28 490 12 208 27 894 44 663 12 158 41 185 11 647 36 474 9 811 18 746 25 015 15 539 17 561 41 175 9 524 9 260 7 658 4 626 7 312 - 26 421 31 271	otential Oppor Peak - 0.100 30 847 8 709 43 650 51 053 27 085 33 255 14 584 31 800 51 605 14 211 49 402 13 573 42 941 12 817 22 141 18 485 17 796 19 849 48 318 11 398 10 026 9 341 5 181 8 176 - 30 150 37 625	Peak - 0.125 33 653 9 071 51 218 59 118 26 959 38 726 17 098 36 206 59 466 16 655 58 302 15 775 49 656 14 278 26 056 8 513 20 102 22 378 56 331 13 261 10 618 11 274 5 722 8 885 - 34 157 44 290	Peak - 0.150 39 495 9 351 59 218 68 008 29 558 44 826 19 777 7 939 68 222 19 480 68 056 17 121 56 636 15 315 30 596 4 575 22 509 20 441 58 735 15 265 11 162 13 570 6 369 9 537 - 38 404 51 478	23 346 9 677 68 748 77 702 31 972 51 328 22 585 7 339 78 085 22 834 78 582 18 375 63 938 16 757 35 639 2 574 25 152 21 923 56 609 17 372 11 695 16 139 6 976 10 194 	7 419 10 098 79 569 87 659 31 720 58 495 25 456 7 502 62 966 26 717 89 943 20 361 71 807 18 021 33 514 3 163 28 017 20 310 37 044 19 775 12 327 19 026 7 707 10 932 - 50 664 66 880
ADS ALV BAS BAYN BEI BMW CBK CON DAI DB1 DBK DPW DTE EOAN FME FRE HEI HEN3 IFX LHA LIN LXS MRK MUV2 RWE SAP	16 658 4 870 20 357 25 715 14 178 16 988 6 026 18 493 27 757 7 293 30 084 6 952 19 527 2 091 10 772 16 801 10 130 12 073 24 511 3 906 5 484 4 135 3 030 3 617 15 259	19 906 6 344 24 871 31 102 16 890 20 273 7 875 21 154 32 729 8 680 26 839 8 389 24 681 4 359 13 039 19 567 11 770 13 663 29 214 5 705 7 013 5 163 3 581 5 042 - 19 120	23 755 7 446 30 271 37 115 19 827 24 103 9 899 24 325 38 415 10 281 33 668 9 972 30 420 7 070 15 681 21 713 13 553 15 491 34 819 7 584 8 264 6 347 4 132 6 265 22 756	Peak - 0.075 28 191 8 206 36 608 43 786 23 281 28 490 12 208 27 894 44 663 12 158 41 185 11 647 36 474 9 811 18 746 25 015 15 539 17 561 41 175 9 524 9 260 7 658 4 626 7 312 - 26 421	otential Oppor Peak - 0.100 30 847 8 709 43 650 51 053 27 085 33 255 14 584 31 800 51 605 14 211 49 402 13 573 42 941 12 817 22 141 18 485 17 796 19 849 48 318 11 398 10 026 9 341 5 181 8 176 - 30 150	Peak - 0.125 33 653 9 071 51 218 59 118 26 959 38 726 17 098 36 206 59 466 16 655 58 302 15 775 49 656 14 278 26 056 8 513 20 102 22 378 56 331 13 261 10 618 11 274 5 722 8 885 - 34 157	Peak - 0.150 39 495 9 351 59 218 68 008 29 558 44 826 19 777 7 939 68 222 19 480 68 056 17 121 56 636 15 315 30 596 4 575 22 509 20 441 58 735 15 265 11 162 13 570 6 369 9 537 - 38 404	23 346 9 677 68 748 77 702 31 972 51 328 22 585 7 339 78 085 22 834 78 582 18 375 63 938 16 757 35 639 2 574 25 152 21 923 56 609 17 372 11 695 16 139 6 976 10 194 - - - - - - - - - - - - -	7 419 10 098 79 569 87 659 31 720 58 495 25 456 7 502 62 966 26 717 89 943 20 361 71 807 18 021 33 514 3 163 28 017 20 310 37 044 19 775 12 327 19 026 7 707 10 932 - 50 664

Table 21: ADLMLR ask price process direction predictions computed on six months of data for each ticker at Xetra and multiple Ks.

					Accuracy	7			
Ticker \K	Peak			Peak - 0.075					
ADS	80.93%	80.70%	80.31%	79.77%	79.07%	78.12%	77.15%	76.30%	71.59%
\mathbf{ALV}	76.67%	75.88%	75.05%	73.24%	70.24%	68.91%	67.52%	66.33%	65.63%
BAS	86.35%	86.17%	85.55%	84.68%	83.39%	82.18%	80.90%	79.67%	78.53%
BAYN	84.84%	84.50%	83.97%	83.53%	82.73%	81.97%	80.95%	79.85%	78.75%
BEI	86.76%	86.66%	86.26%	85.87%	85.24%	84.56%	83.80%	82.85%	82.44%
BMW	87.94%	87.72%	87.34%	86.69%	85.86%	84.81%	83.78%	82.68%	81.61%
CBK	82.25%	72.07%	72.24%	72.32%	72.67%	72.49%	72.39%	72.33%	72.30%
CON	80.06%	80.13%	80.08%	79.89%	79.51%	78.80%	78.00%	76.70%	73.93%
DAI	84.60%	84.50%	84.28%	83.81%	83.25%	82.49%	81.67%	80.69%	79.84%
DB1	80.54%	80.27%	79.80%	79.52%	78.94%	78.38%	77.57%	76.78%	71.94%
DBK	86.07%	86.07%	85.72%	85.35%	84.76%	84.16%	83.43%	82.62%	81.84%
$\begin{array}{c} ext{DPW} \\ ext{DTE} \end{array}$	85.17%	85.04%	84.45%	83.83%	82.28% 87.56%	80.88%	79.68% 85.24%	78.67%	77.89%
EOAN	89.66%	89.47% 85.34%	89.04%	88.35% 80.45%		86.40% 74.60%	72.32%	84.20% 70.48%	83.18% 68.98%
FME	85.81% 83.81%	84.17%	83.16%	84.19%	76.95%	83.18%	82.77%	82.27%	81.69%
FRE	77.17%	77.40%	84.15% 76.43%	75.08%	83.77% 71.96%	71.22%	68.70%	69.45%	69.93%
HEI	85.62%	85.64%	85.40%	85.10%	84.55%	83.88%	83.02%	82.21%	81.23%
HEN3	-	-	-	-	-	-	-	-	-
IFX	86.37%	86.15%	85.93%	85.59%	85.21%	84.93%	84.64%	84.27%	83.75%
LHA	86.46%	86.32%	85.82%	85.38%	84.59%	83.56%	82.65%	81.79%	80.80%
LIN	81.37%	80.72%	79.17%	77.35%	75.54%	73.91%	72.37%	71.00%	69.78%
LXS	80.99%	81.36%	81.38%	81.35%	81.13%	80.64%	80.16%	79.63%	78.83%
MRK	78.51%	78.30%	78.86%	79.60%	78.80%	78.39%	77.71%	77.50%	76.88%
MUV2	82.58%	82.21%	81.91%	80.51%	79.26%	76.54%	74.53%	72.91%	70.84%
\mathbf{RWE}	83.42%	83.44%	83.38%	82.92%	82.06%	81.22%	80.30%	79.30%	78.37%
SAP	85.16%	84.90%	84.10%	83.09%	81.79%	80.69%	79.47%	78.25%	77.23%
SIE	86.55%	86.82%	86.51%	85.89%	84.89%	83.93%	82.95%	82.04%	81.08%
TKA	85.78%	85.86%	85.55%	84.95%	84.12%	83.15%	82.12%	81.07%	79.77%
VOW3	85.55%	85.74%	85.15%	83.91%	82.54%	80.97%	79.43%	77.85%	76.76%
					otential Oppor		7	-	-
Ticker \K	Peak			Peak - 0.075	Peak - 0.100	Peak - 0.125			
ADS `	28 608	32698	37 266	Peak - 0.075 42 006	Peak - 0.100 47 189	Peak - 0.125 52 778	58 452	29 678	7 789
ADS ALV	28 608 643	32 698 937	37 266 1 511	Peak - 0.075 42 006 2 590	Peak - 0.100 47 189 4 295	Peak - 0.125 52 778 6 461	58 452 9 008	29 678 11 716	7 789 14 293
ADS ALV BAS	28 608 643 20 883	32 698 937 25 677	37 266 1 511 30 490	Peak - 0.075 42 006 2 590 35 730	Peak - 0.100 47 189 4 295 42 148	Peak - 0.125 52 778 6 461 49 724	58 452 9 008 58 185	29 678 11 716 67 347	7 789 14 293 76 681
ADS ALV BAS BAYN	28 608 643 20 883 21 160	32 698 937 25 677 25 974	37 266 1 511 30 490 31 020	Peak - 0.075 42 006 2 590 35 730 36 515	Peak - 0.100 47 189 4 295 42 148 42 747	Peak - 0.125 52 778 6 461 49 724 49 702	58 452 9 008 58 185 57 503	29 678 11 716 67 347 66 176	7 789 14 293 76 681 75 580
ADS ALV BAS BAYN BEI	28 608 643 20 883 21 160 17 641	32 698 937 25 677 25 974 20 042	37 266 1 511 30 490 31 020 22 644	Peak - 0.075 42 006 2 590 35 730 36 515 25 499	Peak - 0.100 47 189 4 295 42 148 42 747 28 429	Peak - 0.125 52 778 6 461 49 724 49 702 31 471	58 452 9 008 58 185 57 503 34 480	29 678 11 716 67 347 66 176 37 391	7 789 14 293 76 681 75 580 35 580
ADS ALV BAS BAYN BEI BMW	28 608 643 20 883 21 160 17 641 24 655	32 698 937 25 677 25 974 20 042 29 771	37 266 1 511 30 490 31 020 22 644 34 987	Peak - 0.075 42 006 2 590 35 730 36 515 25 499 40 413	Peak - 0.100 47 189 4 295 42 148 42 747 28 429 46 077	Feak - 0.125 52 778 6 461 49 724 49 702 31 471 52 271	58 452 9 008 58 185 57 503 34 480 58 846	29 678 11 716 67 347 66 176 37 391 65 856	7 789 14 293 76 681 75 580 35 580 73 228
ADS ALV BAS BAYN BEI BMW CBK	28 608 643 20 883 21 160 17 641 24 655 13 372	32 698 937 25 677 25 974 20 042 29 771 4 758	37 266 1 511 30 490 31 020 22 644 34 987 5 655	Peak - 0.075 42 006 2 590 35 730 36 515 25 499 40 413 6 614	Peak - 0.100 47 189 4 295 42 148 42 747 28 429 46 077 7 666	Peak - 0.125 52 778 6 461 49 724 49 702 31 471 52 271 8 691	58 452 9 008 58 185 57 503 34 480 58 846 9 886	29 678 11 716 67 347 66 176 37 391 65 856 11 214	7 789 14 293 76 681 75 580 35 580 73 228 12 760
ADS ALV BAS BAYN BEI BMW CBK CON	28 608 643 20 883 21 160 17 641 24 655 13 372 25 429	32 698 937 25 677 25 974 20 042 29 771 4 758 28 756	37 266 1 511 30 490 31 020 22 644 34 987 5 655 32 516	Peak - 0.075 42 006 2 590 35 730 36 515 25 499 40 413 6 614 36 670	Peak - 0.100 47 189 4 295 42 148 42 747 28 429 46 077 7 666 41 169	Peak - 0.125 52 778 6 461 49 724 49 702 31 471 52 271 8 691 45 994	58 452 9 008 58 185 57 503 34 480 58 846 9 886 40 291	29 678 11 716 67 347 66 176 37 391 65 856 11 214 21 207	7 789 14 293 76 681 75 580 35 580 73 228 12 760 3 126
ADS ALV BAS BAYN BEI BMW CBK CON DAI	28 608 643 20 883 21 160 17 641 24 655 13 372 25 429 55 247	32 698 937 25 677 25 974 20 042 29 771 4 758 28 756 64 215	37 266 1 511 30 490 31 020 22 644 34 987 5 655 32 516 73 575	Peak - 0.075 42 006 2 590 35 730 36 515 25 499 40 413 6 614 36 670 83 238	Peak - 0.100 47 189 4 295 42 148 42 747 28 429 46 077 7 666 41 169 93 416	Peak - 0.125 52 778 6 461 49 724 49 702 31 471 52 271 8 691 45 994 104 200	58 452 9 008 58 185 57 503 34 480 58 846 9 886 40 291 116 037	29 678 11 716 67 347 66 176 37 391 65 856 11 214 21 207 128 391	7 789 14 293 76 681 75 580 35 580 73 228 12 760 3 126 126 253
ADS ALV BAS BAYN BEI BMW CBK CON	28 608 643 20 883 21 160 17 641 24 655 13 372 25 429 55 247 19 476	32 698 937 25 677 25 974 20 042 29 771 4 758 28 756 64 215 22 574	37 266 1 511 30 490 31 020 22 644 34 987 5 655 32 516 73 575 26 268	Peak - 0.075 42 006 2 590 35 730 36 515 25 499 40 413 6 614 36 670 83 238 30 435	Peak - 0.100 47 189 4 295 42 148 42 747 28 429 46 077 7 666 41 169 93 416 35 137	Peak - 0.125 52 778 6 461 49 724 49 702 31 471 52 271 8 691 45 994 104 200 40 248	58 452 9 008 58 185 57 503 34 480 58 846 9 886 40 291 116 037 45 788	29 678 11 716 67 347 66 176 37 391 65 856 11 214 21 207 128 391 32 260	7 789 14 293 76 681 75 580 35 580 73 228 12 760 3 126
ADS ALV BAS BAYN BEI BMW CBK CON DAI DB1	28 608 643 20 883 21 160 17 641 24 655 13 372 25 429 55 247	32 698 937 25 677 25 974 20 042 29 771 4 758 28 756 64 215	37 266 1 511 30 490 31 020 22 644 34 987 5 655 32 516 73 575	Peak - 0.075 42 006 2 590 35 730 36 515 25 499 40 413 6 614 36 670 83 238 30 435 50 449	Peak - 0.100 47 189 4 295 42 148 42 747 28 429 46 077 7 666 41 169 93 416 35 137 59 533	Peak - 0.125 52 778 6 461 49 724 49 702 31 471 52 271 8 691 45 994 104 200	58 452 9 008 58 185 57 503 34 480 58 846 9 886 40 291 116 037	29 678 11 716 67 347 66 176 37 391 65 856 11 214 21 207 128 391	7 789 14 293 76 681 75 580 35 580 73 228 12 760 3 126 126 253 9 796
ADS ALV BAS BAYN BEI BMW CBK CON DAI DB1 DBK	28 608 643 20 883 21 160 17 641 24 655 13 372 25 429 55 247 19 476 27 432	32 698 937 25 677 25 974 20 042 29 771 4 758 28 756 64 215 22 574 34 604	37 266 1 511 30 490 31 020 22 644 34 987 5 655 32 516 73 575 26 268 42 219	Peak - 0.075 42 006 2 590 35 730 36 515 25 499 40 413 6 614 36 670 83 238 30 435	Peak - 0.100 47 189 4 295 42 148 42 747 28 429 46 077 7 666 41 169 93 416 35 137	Peak - 0.125 52 778 6 461 49 724 49 702 31 471 52 271 8 691 45 994 104 200 40 248 69 492	58 452 9 008 58 185 57 503 34 480 58 846 9 886 40 291 116 037 45 788 80 640	29 678 11 716 67 347 66 176 37 391 65 856 11 214 21 207 128 391 32 260 92 856 12 804 63 660	7 789 14 293 76 681 75 580 35 580 73 228 12 760 3 126 126 253 9 796 105 613
ADS ALV BAS BAYN BEI BMW CBK CON DAI DBI DBK DPW	28 608 643 20 883 21 160 17 641 24 655 13 372 25 429 55 247 19 476 27 432 2 934	32 698 937 25 677 25 974 20 042 29 771 4 758 28 756 64 215 22 574 34 604 3 602	37 266 1 511 30 490 31 020 22 644 34 987 5 655 32 516 73 575 26 268 42 219 4 314	Peak - 0.075 42 006 2 590 35 730 36 515 25 499 40 413 6 614 36 670 83 238 30 435 50 449 5 311	Peak - 0.100 47 189 4 295 42 148 42 747 28 429 46 077 7 666 41 169 93 416 35 137 59 533 6 789	Peak - 0.125 52 778 6 461 49 724 49 702 31 471 52 271 8 691 45 994 104 200 40 248 69 492 8 567	58 452 9 008 58 185 57 503 34 480 58 846 9 886 40 291 116 037 45 788 80 640 10 623	29 678 11 716 67 347 66 176 37 391 65 856 11 214 21 207 128 391 32 260 92 856 12 804	7 789 14 293 76 681 75 580 35 580 73 228 12 760 3 126 126 253 9 796 105 613 14 900
ADS ALV BAS BAYN BEI BMW CBK CON DAI DBI DBK DPW DTE EOAN FME	28 608 643 20 883 21 160 17 641 24 655 13 372 25 429 55 247 19 476 27 432 2 934 19 116	32 698 937 25 677 25 974 20 042 29 771 4 758 28 756 64 215 22 574 34 604 3 602 24 869	37 266 1 511 30 490 31 020 22 644 34 987 5 655 32 516 73 575 26 268 42 219 4 314 30 456	Peak - 0.075 42 006 2 590 35 730 36 515 25 499 40 413 6 614 36 670 83 238 30 435 50 449 5 311 36 400	Peak - 0.100 47 189 4 295 42 148 42 747 28 429 46 077 7 666 41 169 93 416 35 137 59 533 6 789 42 540	Peak - 0.125 52 778 6 461 49 724 49 702 31 471 52 271 8 691 45 994 104 200 40 248 69 492 8 567 49 112 7 866 25 328	58 452 9 008 58 185 57 503 34 480 58 846 9 886 40 291 116 037 45 788 80 640 10 623 56 183 10 960 28 525	29 678 11 716 67 347 66 176 37 391 65 856 11 214 21 207 128 391 32 260 92 856 12 804 63 660 14 473 31 738	7 789 14 293 76 681 75 580 35 580 73 228 12 760 3 126 126 253 9 796 105 613 14 900 71 108 18 096 34 802
ADS ALV BAS BAYN BEI BMW CBK CON DAI DBI DBK DPW DTE EOAN FME FRE	28 608 643 20 883 21 160 17 641 24 655 13 372 25 429 55 247 19 476 27 432 2 934 19 116 1 1 283 11 992 20 999	32 698 937 25 677 25 974 20 042 29 771 4 758 28 756 64 215 22 574 34 604 3 602 24 869 1 848	37 266 1 511 30 490 31 020 22 644 34 987 5 655 32 516 73 575 26 268 42 219 4 314 30 456 2 560 16 433 21 715	Peak - 0.075 42 006 2 590 35 730 36 515 25 499 40 413 6 614 36 670 83 238 30 435 50 449 5 311 36 400 3 549 19 057 13 417	Peak - 0.100 47 189 4 295 42 148 42 747 28 429 46 077 7 666 41 169 93 416 35 137 59 533 6 789 42 540 5 301	Peak - 0.125 52 778 6 461 49 724 49 702 31 471 52 271 8 691 45 994 104 200 40 248 69 492 8 567 49 112 7 866 25 328 6 314	58 452 9 008 58 185 57 503 34 480 58 846 9 886 40 291 116 037 45 788 80 640 10 623 56 183 10 960 28 525 2 361	29 678 11 716 67 347 66 176 37 391 65 856 11 214 21 207 128 391 32 260 92 856 12 804 63 660 14 473 31 738 2 959	7 789 14 293 76 681 75 580 35 580 73 228 12 760 3 126 126 253 9 796 105 613 14 900 71 108 18 096
ADS ALV BAS BAYN BEI BMW CBK CON DAI DBI DBK DPW DTE EOAN FME FRE HEI	28 608 643 20 883 21 160 17 641 24 655 13 372 25 429 55 247 19 476 27 432 2 934 19 116 1 283 11 992 20 999 18 568	32 698 937 25 677 25 974 20 042 29 771 4 758 28 756 64 215 22 574 34 604 3 602 24 869 1 848 14 147 22 862 21 667	37 266 1 511 30 490 31 020 22 644 34 987 5 655 32 516 73 575 26 268 42 219 4 314 30 456 2 560 16 433 21 715 24 912	Peak - 0.075 42 006 2 590 35 730 36 515 25 499 40 413 6 614 36 670 83 238 30 435 50 449 5 311 36 400 3 549 19 057 13 417 28 208	Peak - 0.100 47 189 4 295 42 148 42 747 28 429 46 077 7 666 41 169 93 416 35 137 59 533 6 789 42 540 5 301 22 004 5 556 31 675	Peak - 0.125 52 778 6 461 49 724 49 702 31 471 52 271 8 691 45 994 104 200 40 248 69 492 8 567 49 112 7 866 25 328 6 314 35 262	58 452 9 008 58 185 57 503 34 480 58 846 9 886 40 291 116 037 45 788 80 640 10 623 56 183 10 960 28 525 2 361 38 996	29 678 11 716 67 347 66 176 37 391 65 856 11 214 21 207 128 391 32 260 92 856 12 804 63 660 14 473 31 738 2 959 42 720	7 789 14 293 76 681 75 580 35 580 73 228 12 760 3 126 126 253 9 796 105 613 14 900 71 108 18 096 34 802 3 495 46 319
ADS ALV BAS BAYN BEI BMW CBK CON DAI DBI DBK DPW DTE EOAN FME FRE HEI HEN3	28 608 643 20 883 21 160 17 641 24 655 13 372 25 429 55 247 19 476 27 432 2 934 19 116 1 283 11 992 20 999 18 568	32 698 937 25 677 25 974 20 042 29 771 4 758 28 756 64 215 22 574 34 604 3 602 24 869 1 848 14 147 22 862 21 667	37 266 1 511 30 490 31 020 22 644 34 987 5 655 32 516 73 575 26 268 42 219 4 314 30 456 2 560 16 433 21 715 24 912	Peak - 0.075 42 006 2 590 35 730 36 515 25 499 40 413 6 614 36 670 83 238 30 435 50 449 5 311 36 400 3 549 19 057 13 417 28 208	Peak - 0.100 47 189 4 295 42 148 42 747 28 429 46 077 7 666 41 169 93 416 35 137 59 533 6 789 42 540 5 301 22 004 5 556 31 675	Peak - 0.125 52 778 6 461 49 724 49 702 31 471 52 271 8 691 45 994 104 200 40 248 69 492 8 567 49 112 7 866 25 328 6 314 35 262	58 452 9 008 58 185 57 503 34 480 58 846 9 886 40 291 116 037 45 788 80 640 10 623 56 183 10 960 28 525 2 361 38 996	29 678 11 716 67 347 66 176 37 391 65 856 11 214 21 207 128 391 32 260 92 856 12 804 63 660 14 473 31 738 2 959 42 720	7 789 14 293 76 681 75 580 35 580 73 228 12 760 3 126 126 253 9 796 105 613 14 900 71 108 18 096 34 802 3 495 46 319
ADS ALV BAS BAYN BEI BMW CBK CON DAI DB1 DBK DPW DTE EOAN FME FRE HEI HEN3 IFX	28 608 643 20 883 21 160 17 641 24 655 13 372 25 429 55 247 19 476 27 432 2 934 19 116 1 283 11 992 20 999 18 568 - 31 910	32 698 937 25 677 25 974 20 042 29 771 4 758 28 756 64 215 22 574 34 604 3 602 24 869 1 848 14 147 22 862 21 667 - 36 935	37 266 1 511 30 490 31 020 22 644 34 987 5 655 32 516 73 575 26 268 42 219 4 314 30 456 2 560 16 433 21 715 24 912	Peak - 0.075 42 006 2 590 35 730 36 515 25 499 40 413 6 614 36 670 83 238 30 435 50 449 5 311 36 400 3 549 19 057 13 417 28 208 - 47 211	Peak - 0.100 47 189 4 295 42 148 42 747 28 429 46 077 7 666 41 169 93 416 35 137 59 533 6 789 42 540 5 301 22 004 5 556 31 675 - 53 824	Peak - 0.125 52 778 6 461 49 724 49 702 31 471 52 271 8 691 45 994 104 200 40 248 69 492 8 567 49 112 7 866 25 328 6 314 35 262 - 62 397	58 452 9 008 58 185 57 503 34 480 58 846 9 886 40 291 116 037 45 788 80 640 10 623 56 183 10 960 28 525 2 361 38 996 - 71 723	29 678 11 716 67 347 66 176 37 391 65 856 11 214 21 207 128 391 32 260 92 856 12 804 63 660 14 473 31 738 2 959 42 720 - 80 246	7 789 14 293 76 681 75 580 35 580 73 228 12 760 3 126 126 253 9 796 105 613 14 900 71 108 18 096 34 802 3 495 46 319 - 86 962
ADS AIV BAS BAYN BEI BMW CBK CON DAI DB1 DBK DPW DTE EOAN FME FRE HEI HEN3 IFX LHA	28 608 643 20 883 21 160 17 641 24 655 13 372 25 429 55 247 19 476 27 432 2 934 19 116 1 283 11 992 20 999 18 568 - 31 910 6 181	32 698 937 25 677 25 974 20 042 29 771 4 758 28 756 64 215 22 574 34 604 3 602 24 869 1 848 14 147 22 862 21 667 - 36 935 7 661	37 266 1 511 30 490 31 020 22 644 34 987 5 655 32 516 73 575 26 268 42 219 4 314 30 456 2 560 16 433 21 715 24 912 - - - - - - - - - - - - -	Peak - 0.075 42 006 2 590 35 730 36 515 25 499 40 413 6 614 36 670 83 238 30 435 50 449 5 311 36 400 3 549 19 057 13 417 28 208 - 47 211 10 863	Peak - 0.100 47 189 4 295 42 148 42 747 28 429 46 077 7 666 41 169 93 416 35 137 59 533 6 789 42 540 5 301 22 004 5 556 31 675 - 53 824 13 014	Peak - 0.125 52 778 6 461 49 724 49 702 31 471 52 271 8 691 45 994 104 200 40 248 69 492 8 567 49 112 7 866 25 328 6 314 35 262 - 62 397 15 616	58 452 9 008 58 185 57 503 34 480 58 846 9 886 40 291 116 037 45 788 80 640 10 623 56 183 10 960 28 525 2 361 38 996 - 71 723 18 424	29 678 11 716 67 347 66 176 37 391 65 856 11 214 21 207 128 391 32 260 92 856 12 804 63 660 14 473 31 738 2 959 42 720 - 80 246 21 423	7 789 14 293 76 681 75 580 35 580 73 228 12 760 3 126 126 253 9 796 105 613 14 900 71 108 18 096 34 802 3 495 46 319 - 86 962 24 285
ADS ALV BAS BAYN BEI BMW CBK CON DAI DB1 DBK DPW DTE EOAN FME FRE HEI HEN3 IFX LHA LIN	28 608 643 20 883 21 160 17 641 24 655 13 372 25 429 55 247 19 476 27 432 2 934 19 116 1 283 11 992 20 999 18 568 - - 31 910 6 181 1 369	32 698 937 25 677 25 974 20 042 29 771 4 758 28 756 64 215 22 574 34 604 3 602 24 869 1 848 14 147 22 862 21 667 - 36 935 7 661 1 675	37 266 1 511 30 490 31 020 22 644 34 987 5 655 32 516 73 575 26 268 42 219 4 314 30 456 2 560 16 433 21 715 24 912 41 767 9 079 2 108	Peak - 0.075 42 006 2 590 35 730 36 515 25 499 40 413 6 614 36 670 83 238 30 435 50 449 5 311 36 400 3 549 19 057 13 417 28 208 - 47 211 10 863 2 804	Peak - 0.100 47 189 4 295 42 148 42 747 28 429 46 077 7 666 41 169 93 416 35 137 59 533 6 789 42 540 5 301 22 004 5 556 31 675 - 53 824 13 014 3 827	Peak - 0.125 52 778 6 461 49 724 49 702 31 471 52 271 8 691 45 994 104 200 40 248 69 492 8 567 49 112 7 866 25 328 6 314 35 262 - 62 397 15 616 5 208	58 452 9 008 58 185 57 503 34 480 58 846 9 886 40 291 116 037 45 788 80 640 10 623 56 183 10 960 28 525 2 361 38 996 - 71 723 18 424 6 891	29 678 11 716 67 347 66 176 37 391 65 856 11 214 21 207 128 391 32 260 92 856 12 804 63 660 14 473 31 738 2 959 42 720 80 246 21 423 8 716	7 789 14 293 76 681 75 580 35 580 73 228 12 760 3 126 126 253 9 796 105 613 14 900 71 108 18 096 34 802 3 495 46 319 - 86 962 24 285 10 637
ADS ALV BAS BAYN BEI BMW CBK CON DAI DBI DBK DPW DTE EOAN FME FRE HEI HEN3 IFX LHA LIN LXS	28 608 643 20 883 21 160 17 641 24 655 13 372 25 429 55 247 19 476 27 432 2 934 11 192 20 999 18 568 - 31 910 6 181 1 369 10 966	32 698 937 25 677 25 974 20 042 29 771 4 758 28 756 64 215 22 574 34 604 3 602 24 869 1 848 14 147 22 862 21 667 - 36 935 7 661 1 675 13 216	37 266 1 511 30 490 31 020 22 644 34 987 5 655 32 516 73 575 26 268 42 219 4 314 30 456 2 560 16 433 21 715 24 912 - 41 767 9 079 2 108 15 819	Peak - 0.075 42 006 2 590 35 730 36 515 25 499 40 413 6 614 36 670 83 238 30 435 50 449 5 311 36 400 3 549 19 057 13 417 28 208 - 47 211 10 863 2 804 18 753	Peak - 0.100 47 189 4 295 42 148 42 747 28 429 46 077 7 666 41 169 93 416 35 137 59 533 6 789 42 540 5 301 22 004 5 556 31 675 - 53 824 13 014 3 827 22 050	Peak - 0.125 52 778 6 461 49 724 49 702 31 471 52 271 8 691 45 994 104 200 40 248 69 492 8 567 49 112 7 866 25 328 6 314 35 262 - 62 397 15 616 5 208 25 553	58 452 9 008 58 185 57 503 34 480 58 846 9 886 40 291 116 037 45 788 80 640 10 623 56 183 10 960 28 525 2 361 38 996 - 71 723 18 424 6 891 29 378	29 678 11 716 67 347 66 176 37 391 65 856 11 214 21 207 128 391 32 260 92 856 12 804 63 660 14 473 31 738 2 959 42 720 - 80 246 21 423 8 716 33 623	7 789 14 293 76 681 75 580 35 580 73 228 12 760 3 126 126 253 9 796 105 613 14 900 71 108 18 096 34 802 3 495 46 319 - 86 962 24 285 10 637 38 364
ADS ALV BAS BAYN BEI BMW CBK CON DAI DBI DBK DPW DTE EOAN FME FRE HEI HEN3 IFX LHA LIN LXS MRK	28 608 643 20 883 21 160 17 641 24 655 13 372 25 429 55 247 19 476 27 432 2 934 19 116 1 283 11 992 20 999 18 568 - 31 910 6 181 1 369 10 966 2 634	32 698 937 25 677 25 974 20 042 29 771 4 758 28 756 64 215 22 574 34 604 3 602 24 869 1 848 14 147 22 862 21 667 - 36 935 7 661 1 675 13 216 3 102	37 266 1 511 30 490 31 020 22 644 34 987 5 655 32 516 73 575 26 268 42 219 4 314 30 456 2 560 16 433 21 715 24 912 - 41 767 9 079 2 108 15 819 3 141	Peak - 0.075 42 006 2 590 35 730 36 515 25 499 40 413 6 614 36 670 83 238 30 435 50 449 5 311 36 400 3 549 19 057 13 417 28 208 - 47 211 10 863 2 804 18 753 3 549	Peak - 0.100 47 189 4 295 42 148 42 747 28 429 46 077 7 666 41 169 93 416 35 137 59 533 6 789 42 540 5 301 22 004 5 556 31 675 - 53 824 13 014 3 827 22 050 4 245	Peak - 0.125 52 778 6 461 49 724 49 702 31 471 52 271 8 691 45 994 104 200 40 248 69 492 8 567 49 112 7 866 25 328 6 314 35 262 - 62 397 15 616 5 208 25 553 5 020	58 452 9 008 58 185 57 503 34 480 58 846 9 886 40 291 116 037 45 788 80 640 10 623 56 183 10 960 28 525 2 361 38 996 - 71 723 18 424 6 891 29 378 5 765	29 678 11 716 67 347 66 176 37 391 65 856 11 214 21 207 128 391 32 260 92 856 12 804 63 660 14 473 31 738 2 959 42 720 - 80 246 21 423 8 716 33 623 6 468	7 789 14 293 76 681 75 580 35 580 73 228 12 760 3 126 126 253 9 796 105 613 14 900 71 108 18 096 34 802 3 495 46 319 - 86 962 24 285 10 637 38 364 7 097
ADS ALV BAS BAYN BEI BMW CBK CON DAI DB1 DBK DPW DTE EOAN FME FRE HEI HEN3 IFX LHA LIN LXS MRK MUV2	28 608 643 20 883 21 160 17 641 24 655 13 372 25 429 55 247 19 476 27 432 2 934 19 116 1 283 11 992 20 999 18 568 - 31 910 6 181 1 369 10 966 2 634 1 039	32 698 937 25 677 25 974 20 042 29 771 4 758 28 756 64 215 22 574 34 604 3 602 24 869 1 848 14 147 22 862 21 667 36 935 7 661 1 675 13 216 3 102 1 321	37 266 1 511 30 490 31 020 22 644 34 987 5 655 32 516 73 575 26 268 42 219 4 314 30 456 2 560 16 433 21 715 24 912 - 41 767 9 079 2 108 15 819 3 141 1 658	Peak - 0.075 42 006 2 590 35 730 36 515 25 499 40 413 6 614 36 670 83 238 30 435 50 449 5 311 36 400 3 549 19 057 13 417 28 208 - 47 211 10 863 2 804 18 753 3 549 2 109	Peak - 0.100 47 189 4 295 42 148 42 747 28 429 46 077 7 666 41 169 93 416 35 137 59 533 6 789 42 540 5 301 22 004 5 556 31 675 - 53 824 13 014 3 827 22 050 4 245 2 714	Peak - 0.125 52 778 6 461 49 724 49 702 31 471 52 271 8 691 45 994 104 248 69 492 8 567 49 112 7 866 25 328 6 314 35 262 62 397 15 616 5 208 25 553 5 020 3 636	58 452 9 008 58 185 57 503 34 480 58 846 9 886 40 291 116 037 45 788 80 640 10 623 56 183 10 960 28 525 2 361 38 996 - 71 723 18 424 6 891 29 378 5 765 4 978	29 678 11 716 67 347 66 176 37 391 65 856 11 214 21 207 128 391 32 260 92 856 12 804 63 660 14 473 31 738 2 959 42 720 - 80 246 21 423 8 716 33 623 6 468 6 625	7 789 14 293 76 681 75 580 35 580 73 228 12 760 3 126 126 253 9 796 105 613 14 900 71 108 18 096 34 802 3 495 46 319 - 86 962 24 285 10 637 38 364 7 097 8 563
ADS ALV BAS BAYN BEI BMW CBK CON DAI DB1 DBK DPW DTE EOAN FME FRE HEI HEN3 IFX LHA LIN LXS MRK MUV2 RWE	28 608 643 20 883 21 160 17 641 24 655 13 372 25 429 55 247 19 476 27 432 2 934 19 116 1 283 11 992 20 999 18 568 - 31 910 6 181 1 369 10 966 2 634 1 039 16 029	32 698 937 25 677 25 974 20 042 29 771 4 758 28 756 64 215 22 574 34 604 3 602 24 869 1 848 14 147 22 862 21 667 - 36 935 7 661 1 675 13 216 3 102 1 321 19 631	37 266 1 511 30 490 31 020 22 644 34 987 5 655 32 516 73 575 26 268 42 219 4 314 30 456 2 560 16 433 21 715 24 912 - 41 767 9 079 2 108 15 819 3 141 1 658 23 356	Peak - 0.075 42 006 2 590 35 730 36 515 25 499 40 413 6 614 36 670 83 238 30 435 50 449 5 311 36 400 3 549 19 057 13 417 28 208 - 47 211 10 863 2 804 18 753 3 549 2 109 27 363	Peak - 0.100 47 189 4 295 42 148 42 747 28 429 46 077 7 666 41 169 93 416 35 137 59 533 6 789 42 540 5 301 22 004 5 556 31 675 - 53 824 13 014 3 827 22 050 4 245 2 714 31 711	Peak - 0.125 52 778 6 461 49 724 49 702 31 471 52 271 8 691 45 994 104 200 40 248 69 492 8 567 49 112 7 866 25 328 6 314 35 262 - 62 397 15 616 5 208 25 553 5 020 3 636 36 679	58 452 9 008 58 185 57 503 34 480 58 846 9 886 40 291 116 037 45 788 80 640 10 623 56 183 10 960 28 525 2 361 38 996 - 71 723 18 424 6 891 29 378 5 765 4 978 42 362	29 678 11 716 67 347 66 176 37 391 65 856 11 214 21 207 128 391 32 260 92 856 12 804 63 660 14 473 31 738 2 959 42 720 80 246 21 423 8 716 33 623 6 468 6 625 48 561	7 789 14 293 76 681 75 580 35 580 73 228 12 760 3 126 126 253 9 796 105 613 14 900 71 108 18 096 34 802 3 495 46 319 - 86 962 24 285 10 637 38 364 7 097 8 563 55 273
ADS ALV BAS BAYN BEI BMW CBK CON DAI DB1 DBK DPW DTE EOAN FME FRE HEI HEN3 IFX LHA LIN LXS MRK MUV2 RWE SAP	28 608 643 20 883 21 160 17 641 24 655 13 372 25 429 55 247 19 476 27 432 2 934 19 116 1 283 11 992 20 999 18 568 - 31 910 6 181 1 369 10 966 2 634 1 039 16 029 13 183	32 698 937 25 677 25 974 20 042 29 771 4 758 28 756 64 215 22 574 34 604 3 602 24 869 1 848 14 147 22 862 21 667 - 36 935 7 661 1 675 13 216 3 102 1 321 19 631 15 591	37 266 1 511 30 490 31 020 22 644 34 987 5 655 32 516 73 575 26 268 42 219 4 314 30 456 2 560 16 433 21 715 24 912 41 767 9 079 2 108 15 819 3 141 1 658 23 356 18 104	Peak - 0.075 42 006 2 590 35 730 36 515 25 499 40 413 6 614 36 670 83 238 30 435 50 449 5 311 36 400 3 549 19 057 13 417 28 208 - 47 211 10 863 2 804 18 753 3 549 2 109 27 363 21 135	Peak - 0.100 47 189 4 295 42 148 42 747 28 429 46 077 7 666 41 169 93 416 35 137 59 533 6 789 42 540 5 301 22 004 5 556 31 675 - 53 824 13 014 3 827 22 050 4 245 2 714 31 711 25 025	Peak - 0.125 52 778 6 461 49 724 49 702 31 471 52 271 8 691 45 994 104 200 40 248 69 492 8 567 49 112 7 866 25 328 6 314 35 262 - 62 397 15 616 5 208 25 553 5 020 3 636 36 679 29 603	58 452 9 008 58 185 57 503 34 480 58 846 9 886 40 291 116 037 45 788 80 640 10 623 56 183 10 960 28 525 2 361 38 996 - 71 723 18 424 6 891 29 378 5 765 4 978 42 362 34 963	29 678 11 716 67 347 66 176 37 391 65 856 11 214 21 207 128 391 32 260 92 856 12 804 63 660 14 473 31 738 2 959 42 720 80 246 21 423 8 716 33 623 6 468 6 625 48 561 40 685	7 789 14 293 76 681 75 580 35 580 73 228 12 760 3 126 126 253 9 796 105 613 14 900 71 108 18 096 34 802 3 495 46 319 - 86 962 24 285 10 637 38 364 7 097 8 563 55 273 46 425
ADS ALV BAS ALV BAS BAYN BEI BMW CBK CON DAI DB1 DBK DPW DTE EOAN FME FRE HEI HEN3 IFX LHA LIN LXS MRK MUV2 RWE SAP SIE	28 608 643 20 883 21 160 17 641 24 655 13 372 25 429 55 247 19 476 27 432 2 934 19 116 1 283 11 992 20 999 18 568 - 31 910 6 181 1 369 10 966 2 634 1 039 16 029 13 183 18 078	32 698 937 25 677 25 974 20 042 29 771 4 758 28 756 64 215 22 574 34 604 3 602 24 869 1 848 14 147 22 862 21 667 - 36 935 7 661 1 675 13 216 3 102 1 321 19 631 15 591 22 682	37 266 1 511 30 490 31 020 22 644 34 987 5 655 32 516 73 575 26 268 42 219 4 314 30 456 2 560 16 433 21 715 24 912 41 767 9 079 2 108 15 819 3 141 1 658 23 356 18 104 27 290	Peak - 0.075 42 006 2 590 35 730 36 515 25 499 40 413 6 614 36 670 83 238 30 435 50 449 5 311 36 400 3 549 19 057 13 417 28 208 - 47 211 10 863 2 804 18 753 3 549 2 109 27 363 21 135 32 468	Peak - 0.100 47 189 4 295 42 148 42 747 28 429 46 077 7 666 41 169 93 416 35 137 59 533 6 789 42 540 5 301 22 004 5 556 31 675 - 53 824 13 014 3 827 22 050 4 245 2 714 31 711 25 025 38 319	Peak - 0.125 52 778 6 461 49 724 49 702 31 471 52 271 8 691 45 994 104 200 40 248 69 492 8 567 49 112 7 866 25 328 6 314 35 262 - 62 397 15 616 5 208 25 553 5 020 3 636 36 679 29 603 44 929	58 452 9 008 58 185 57 503 34 480 58 846 9 886 40 291 116 037 45 788 80 640 10 623 56 183 10 960 28 525 2 361 38 996 - 71 723 18 424 6 891 29 378 5 765 4 978 42 362 34 963 52 046	29 678 11 716 67 347 66 176 37 391 65 856 11 214 21 207 128 391 32 260 92 856 12 804 63 660 14 473 31 738 2 959 42 720 80 246 21 423 8 716 33 623 6 468 6 625 48 561 40 685 59 466	7 789 14 293 76 681 75 580 35 580 73 228 12 760 3 126 126 253 9 796 105 613 14 900 71 108 18 096 34 802 3 495 46 319 86 962 24 285 10 637 38 364 7 097 8 563 55 273 46 425 66 941
ADS ALV BAS BAYN BEI BMW CBK CON DAI DB1 DBK DPW DTE EOAN FME FRE HEI HEN3 IFX LHA LIN LXS MRK MUV2 RWE SAP	28 608 643 20 883 21 160 17 641 24 655 13 372 25 429 55 247 19 476 27 432 2 934 19 116 1 283 11 992 20 999 18 568 - 31 910 6 181 1 369 10 966 2 634 1 039 16 029 13 183	32 698 937 25 677 25 974 20 042 29 771 4 758 28 756 64 215 22 574 34 604 3 602 24 869 1 848 14 147 22 862 21 667 - 36 935 7 661 1 675 13 216 3 102 1 321 19 631 15 591	37 266 1 511 30 490 31 020 22 644 34 987 5 655 32 516 73 575 26 268 42 219 4 314 30 456 2 560 16 433 21 715 24 912 41 767 9 079 2 108 15 819 3 141 1 658 23 356 18 104	Peak - 0.075 42 006 2 590 35 730 36 515 25 499 40 413 6 614 36 670 83 238 30 435 50 449 5 311 36 400 3 549 19 057 13 417 28 208 - 47 211 10 863 2 804 18 753 3 549 2 109 27 363 21 135	Peak - 0.100 47 189 4 295 42 148 42 747 28 429 46 077 7 666 41 169 93 416 35 137 59 533 6 789 42 540 5 301 22 004 5 556 31 675 - 53 824 13 014 3 827 22 050 4 245 2 714 31 711 25 025	Peak - 0.125 52 778 6 461 49 724 49 702 31 471 52 271 8 691 45 994 104 200 40 248 69 492 8 567 49 112 7 866 25 328 6 314 35 262 - 62 397 15 616 5 208 25 553 5 020 3 636 36 679 29 603	58 452 9 008 58 185 57 503 34 480 58 846 9 886 40 291 116 037 45 788 80 640 10 623 56 183 10 960 28 525 2 361 38 996 - 71 723 18 424 6 891 29 378 5 765 4 978 42 362 34 963	29 678 11 716 67 347 66 176 37 391 65 856 11 214 21 207 128 391 32 260 92 856 12 804 63 660 14 473 31 738 2 959 42 720 80 246 21 423 8 716 33 623 6 468 6 625 48 561 40 685	7 789 14 293 76 681 75 580 35 580 73 228 12 760 3 126 126 253 9 796 105 613 14 900 71 108 18 096 34 802 3 495 46 319 - 86 962 24 285 10 637 38 364 7 097 8 563 55 273 46 425

Table 22: ADLMLR ask price process direction predictions computed on six months of data for each ticker at BATS and multiple Ks.

Ticker K Peak Peak Peak 0.055 Peak 0.075 Peak 0.075 Peak 0.102 Peak 0.115 Peak 0.125 Peak						Accuracy	7			
BAS 98.4% 78.4% 78.1% 77.1% 77.1% 76.5% 76.45% 75.55% 75.0% 70.9% BANN 79.9% 78.75% 78.65% 78.30% 77.12% 76.65% 75.30% 75.30% 74.95% BANN 79.9% 78.75% 78.65% 78.30% 77.30% 77.62% 76.45% 75.30% 74.95% BMW 79.23% 78.99% 78.55% 78.10% 77.30% 77.62% 76.62% 75.45% 76.45										
BANN 79.9% 79.86% 79.86% 79.48% 79.06% 73.09% 77.41% 70.68% 75.19% 73.99% BEI 79.22% 79.09% 79.19% 78.97% 78.97% 78.97% 77.09% 70.68% 73.39% 74.99% BEI 79.22% 79.09% 79.19% 78.97% 78.01% 77.30% 76.62% 75.45% 74.03% 71.70% 71.70% 70.81% 77.03% 70.81% 70.81% 74.03% 71.70% 71.06% 70.81% 70.81% 70.81% 70.24% 71.09% 71.19% 71.16% 71.54% 71.59% 71.41% 71.29% 71.20% 71.20% 71.20% 70.68% 75.21% 75.25% 75.27% 75.07% 75.07% 76.59% 76.68% 70.68% 71.29% 71.20% 71.2										
BANN 78.91% 78.75% 78.65% 78.89% 77.97% 77.14% 70.66% 75.93% 74.95% 74.95% 78.91% 76.02	ALV									
BBMW P0.23% 79.09% 79.13% 78.09% 77.09% 79.13% 78.09% 77.30% 76.62% 75.45% 76.05% 74.05% 76.81% CBM 69.27% 70.24% 70.24% 71.29% 71.16% 71.59% 71.16% 71.14% 71.29% 71.20% 70.00% 70.31% 75.31% 75.52% 75.52% 75.57% 75.77% 76.57% 76.05% 76.08%										
BMW COBK 02.7% 70.94% 70.13% 75.49% 71.16% 75.75% 75.73% 75.81% 75.81% 75.29% 70.29%										
CON CON 73.31% 75.35% 75.25% 75.52% 75.57% 75.75% 75.75% 75.75% 76.85% 76.89%										
CON					78.74%					
DBI 75.23%				71.29%						
DBIK 79.00% 79.07% 75.53% 77.15% 77.13% 76.37% 75.56% 74.41% 73.18%										
DPW 7.55% 77.27% 77.03% 76.09% 74.45% 73.41% 71.81% 71.287% 73.93% 78.97% 82.39% 81.47% 80.70% 79.87% 78.70% 80.18% 78.93%					75.0776 77.85%					
DPW 77.55% 77.27% 77.03% 70.09% 74.84% 73.41% 71.81% 70.02% 68.58% EOAN 80.29% 81.06% 81.05% 80.14% 70.22% 78.24% 77.22% 76.10% 74.72% FNEE 75.25% 76.06% 76.25% 76.09% 74.86% 74.45% 77.22% 76.10% 74.72% FPME 77.24% 77.20% 77.10% 76.59% 74.86% 74.45% 74.74% 73.29% 74.01% FPME 77.24% 77.20% 77.10% 76.59% 74.86% 74.45% 74.74% 73.89% 74.01% FPME 79.22% 79.33% 78.87% 78.36% 77.77% 77.10% 76.69% 74.86% 74.45% 74.74% 73.89% 74.01% 74.80% 74.45% 74.74% 73.69% 74.26% 76.03% FPX 79.22% 79.05% 76.64% 74.49% 73.61% 72.36% 71.62% 70.63% FPX 79.22% 79.05% 76.44% 78.14% 77.47% 76.29% 74.45% 74.43% 74.34% 72.36% 71.62% 70.63% TPX 79.22% 79.05% 76.44% 74.49% 73.61% 72.36% 71.62% 70.63% 70.22% 70.63% 79.01% 78.23% 77.23% 77.23% 76.24% 77.33% 78.15% 78.24% 77.24% 77.23% 77.23% 76.24% 77.60% 77.05% 78.13% 77.23% 76.23% 77.23										
DOTE 82.42% 82.36% 81.96% 81.45% 80.76% 79.87% 78.70% 80.18% 77.27% 74.19% 74.72% 76.10% 74.72% PME 75.82% 76.08% 76.02% 76.02% 75.02% 74.94% 73.72% 76.06% 70.94% 77.72% 77.00% 77.10% 76.05% 74.45% 74.45% 74.45% 74.47% 73.29% 74.04% 78.30% 75.31% 73.29% 74.04% 76.08% 75.34% 78.36% 71.07% 76.06% 76.22% 75.64% 74.49% 73.01% 75.34% 74.23% 78.26% 71.25% 70.29% 74.47% 72.29% 70.29% 74.25% 70.28% 70.29% 71.17% 70.60% 70.91% 71.43% 72.14%										
FAME				81.96%						
PME										
HEIL 77.24% 77.20% 77.10% 76.50% 74.86% 74.45% 74.474% 73.92% 74.01% HEIN 79.33% 78.87% 78.66% 76.22% 75.64% 74.49% 73.61% 72.36% 77.17% 70.63% 75.31% 74.22% 73.28% HEN 79.22% 79.05% 78.64% 78.14% 77.47% 73.62% 74.75% 72.95% 70.63% HEN 79.22% 79.05% 78.64% 78.14% 77.47% 76.29% 74.75% 72.95% 70.28% LIN 77.53% 78.15% 78.42% 78.21% 77.41% 77.44% 77.02% 70.44% 75.60% LIN 77.53% 78.15% 78.42% 78.21% 77.81% 77.44% 77.02% 70.44% 75.60% LIN 77.53% 78.15% 79.63% 79.01% 78.23% 77.23% 75.27% 74.31% 73.23% MIN 70.75% 76.38% 79.63% 79.01% 78.23% 77.43% 72.14% 70.55% 68.90% MIV 20.02% 81.38% 80.33% 79.96% 79.10% 78.77% 73.17% 72.14% 70.55% 68.90% RWE 77.45% 77.37% 77.17% 77.66% 76.93% 74.07% 74.84% 77.526% 74.03% 72.65% SIE 77.45% 77.37% 77.17% 76.66% 75.93% 74.01% 73.81% 72.59% 71.31% TKA 84.70% 84.83% 84.10% 88.52% 82.76% 81.66% 80.99% 70.67% 78.62% VOW3 76.27% 75.59% 75.40% 74.62% 73.65% 72.76% 71.79% 70.94% 69.84% ADS 20.460 24.166 28.180 28.13 38.273 84.420 27.283 31.779 33.811 38.89 BAN 26.801 32.133 38.887 44.553 51.822 59.762 68.834 78.496 88.362 BAN 26.801 32.133 38.887 44.553 51.822 59.762 68.834 78.496 88.362 BAN 26.801 32.133 38.887 44.553 51.822 59.762 68.834 78.496 88.362 BAN 26.801 32.133 38.887 44.553 51.822 59.762 68.834 78.496 88.362 BAN 26.801 32.133 38.887 44.553 51.822 59.762 68.834 78.496 88.362 BAN 26.801 32.133 38.887 44.553 51.822 59.762 68.834 78.496 88.362 BAN 26.801 32.133 38.887 44.553 51.822 59.762 68.834 79.496 99.66 89.60 BAN 26.602 25.444 29.913 34.879 40.243 40.60 51.788 59.716 66.857 79.938 60.041										
HEII										
HEN3 77.17% 76.66% 76.22% 75.64% 74.49% 73.61% 72.30% 71.02% 70.63% 70.63% 71.02% 70.05% 78.64% 78.14% 77.47% 73.62% 74.75% 72.95% 70.28% 71.02% 70.28% 71.02% 70.28% 71.02% 72.08% 71.02% 72.08% 71.02% 72.08% 72.										
IPX 79.22% 79.05% 78.64% 78.14% 77.47% 76.29% 74.75% 72.95% 70.28%	HEN3			76.22%		74.49%			71.62%	
LIN										
LIN										
LXS	LIN	77.53%	78.15%							75.60%
MUV2 80.26% 81.38% 80.53% 79.96% 79.16% 78.77% 78.40% 77.76% 77.13% RWE SAP 78.82% 78.60% 78.19% 77.65% 76.93% 76.12% 75.26% 74.03% 72.65% SIE 77.48% 77.37% 77.17% 76.66% 75.93% 74.91% 73.81% 72.59% 71.31% TKA 84.70% 84.83% 84.10% 83.52% 82.76% 81.86% 80.92% 79.67% 78.62% VOW3 76.27% 75.59% 75.40% 74.62% 73.65% 72.76% 71.79% 70.94% 69.84% ***Total Color Peak** - 0.150		80.49%	80.25%	79.63%	79.01%	78.23%	77.23%	75.72%	74.31%	73.23%
RWE		76.76%	76.38%		74.78%	74.47%				
SAP	MUV2	80.26%	81.38%	80.53%	79.96%	79.16%	78.77%	78.40%	77.76%	77.13%
SIE										
TKA VOW3 84.83% (76.27% 75.59% 75.00% 75.00% 74.62% 73.65% 72.76% 72.76% 72.76% 70.94% 69.84% 76.27% 75.59% 75.00% 74.62% 73.65% 72.76% 72.76% 71.79% 70.94% 69.84% 70.020 Ticker K Peak Peak - 0.025 Peak - 0.050 Peak - 0.075 Peak - 0.007 Peak - 0.100 Peak - 0.125 Peak - 0.150 Peak - 0.150 Peak - 0.200 ADS 20 460 24 126 28 180 32 813 38 273 44 420 24 071 10 687 7498 ALV 3747 5078 6145 6867 7452 7811 8 105 8411 8 787 BAS 25 399 30 853 37 300 44 306 51 788 59 716 68 871 78 824 90 271 BAYN 26 801 32 133 38 087 44 553 51 822 59 762 68 834 78 496 68 8362 BEI 12 084 14 542 17 175 20 086 23 480 27 283 31 779 33 811 33 689 BMW 21 650 25 444 29 913 34 879 40 243 46 361 52 962 55 564 50 812 CBK 4 992 5985 7 238 8 611 10 063 11 543 13 101 14 694 16 337 CON 15 444 17 739 20 425 23 540 26 320 23 886 20 533 9466 90 26 DAI 32 913 38 482 45 002 52 334 60 786 70 333 81 285 93 833 74 003 DBI 10 432 12 211 14 248 16 478 19 200 22 245 25 835 29 944 32 847 DBK 21 476 28 297 35 242 42 448 37 368 44 493 51 933 60 041 66 875 DPW 61 43 7 524 8 941 10 453 12 158 14 026 16 268 17 189 16 961 DTE 14 109 18 768 24 218 30 079 36 409 43 447 52 738 3771 43 339 FME 9 976 12 049 14 631 17 657 21 001 24 838 29 117 33 904 36 397 FME 14 109 18 760 20 339 FME 9 976 12 049 14 631 17 657 21 001 24 838 29 117 33 904 36 397 FME 17 959 20 639 23 794 27 208 24 966 528 63 30 57 507 59 465 39 525 LHA 4736 6 846 9041 11 155 13 133 15 662 17 074 19 219 21 531 LIN 4855 6 385 76 77 8 748 89 990 10 188 10 670 11 131 11 16 93 LXS 8 759 10 471 12 631 15 15 19 18 11 12 12 14 12 12 14 12 50.09 29 20 21 101 MRK 3158 3772 48 884 4905 5328 581 5817 6 357 6 991 7 776 MUV2 2 001 2 917 3 3 858 4 4655 5 235 5 566 5 63 5 5971 6 609 74 69 181 LXS 8 799 21 19 83 24 210 28 468 32 327 35 884 390 10 16 86 55 309 60 9										
Nows 76.27% 75.59% 75.40% 74.62% 73.65% 72.76% 71.79% 70.94% 69.84% 71.76% 71.79% 70.94% 69.84% 71.76% 71.79% 70.94% 69.84% 71.76% 71.79% 70.94% 69.84% 71.76% 71.79% 70.94% 69.84% 71.76% 71.79% 70.94% 71.79% 70.94% 71.79% 70.94% 71.79% 70.94% 71.79% 70.94% 71.79% 71.										
Ticker \K Peak - 0.025 Peak - 0.050 Peak - 0.075 Peak - 0.100 Peak - 0.125 Peak - 0.150 Peak - 0.175 Peak - 0.200 ADS 20 460 24 126 28 180 32 813 38 273 44 420 24 071 10 667 7498 AIV 3747 5078 66 145 6867 7452 7811 8105 8411 8 787 BAS 25 399 30 853 37 300 44 306 51 788 59 716 68 571 78 824 90 271 BAYN 26 801 32 133 38 087 44 553 51 822 59 762 68 834 78 496 88 362 BEI 12 084 14 542 17 175 20 086 23 480 27 283 31 779 33 811 33 689 BMW 21 650 25 444 29 913 34 879 40 243 46 361 52 962 55 564 50 812 CBK 4 992 5 5845 72 38 8611 10 063 11 543 13 101 14 694 16 337 CON 15 444 17 739 20 425 23 540 26 320 23 886 20 533 9466 9026 DAI 32 913 38 482 45 6002 52 344 60 786 79 333 81 255 93 833 74 003 DBI 10 432 12 211 14 248 16 478 19 200 22 245 25 835 29 944 32 847 DBK 21 476 28 297 35 242 42 448 37 368 44 493 51 933 60 041 68 775 DPW 6 143 7 524 8 941 10 453 12 158 14 026 16 268 17 189 16 961 DTE 14 109 18 768 24 218 30 079 36 409 43 447 52 738 37 771 43 339 EOAN 299 3 5 818 8898 11 518 13 743 15 553 17 149 18 670 20 339 FME 9 976 12 049 14 4631 17 667 21 001 24 838 29 117 33 904 36 397 FRE 17 959 20 639 23 794 27 208 24 996 5 228 6310 3 903 4625 HEII 9 777 11 465 13 325 15 292 17 544 19 940 22 604 25 513 28 574 HEII 9 777 11 465 13 325 15 292 17 544 19 940 22 604 25 513 28 574 HEII 9 777 11 465 13 325 15 292 17 544 19 940 22 604 25 513 28 574 HEII 9 777 11 465 13 325 15 292 17 544 19 940 22 604 25 513 28 574 HEII 9 777 11 465 13 325 15 292 17 544 19 940 22 604 25 513 28 574 HEII 9 777 11 465 13 325 15 292 17 544 19 940 22 604 25 513 28 574 HEII 9 777 11 465 13 325 15 292 17 544 19 940 22 604 25 513 28 574 HEII 9 777 11 465 13 325 15 292 17 544 19 940 22 604 25 513 28 574 HEII 9 777 11 465 13 325 15 292 17 544 19 940 22 604 25 513 28 574 HEII 9 777 11 465 13 325 15 292 17 544 19 940 22 604 25 513 28 574 HEII 9 777 11 465 13 325 15 292 17 544 19 940 22 604 25 513 28 574 HEII 9 777 11 465 13 325 15 292 17 544 19 940 22 604 25 519 29 21 531 LIN 4 855 6 885 7677 8778 848 4905 5 388 58 18 10 670 11 131 11 1693 LIN 4 855 6 885 76			84.83%							
Ticker K Peak	VOW3	76.27%	75.59%	75.40%	74.62%	73.65%	72.76%	71.79%	70.94%	69.84%
ADS 20 460 24 126 28 180 32 813 38 273 44 420 24 071 10 687 7 498 ALV 3 747 5 078 6 145 6 867 7 452 7 811 8 105 8 411 8 787 BAS 25 399 30 853 37 300 44 306 51 788 59 716 68 871 78 824 90 271 BAYN 26 801 32 133 38 087 44 553 51 822 59 762 68 834 78 496 88 362 BEI 12 084 14 542 17 175 20 086 23 480 27 283 31 779 33 811 33 689 BMW 21 650 25 444 29 913 34 879 40 243 46 361 52 962 55 564 50 812 CBK 4 992 5 985 7 238 8 611 10 063 11 543 13 101 14 694 16 337 CON 15 444 17 739 20 425 23 540 26 320 23 886 20 533 9 466 9 026 DAI 32 913 38 482 45 002 52 344 60 786 70 333 81 285 93 833 74 003 DBI 10 432 12 211 14 248 16 478 19 200 22 245 25 835 29 944 32 847 DBK 21 476 28 297 35 242 42 448 37 368 44 493 51 933 60 041 68 775 DPW 6143 7 524 8 941 10 453 12 158 14 026 16 268 17 189 16 961 DTE 14 109 18 768 24 218 30 079 36 409 43 347 52 738 3771 43 339 EOAN 2 993 5 818 8 898 11 518 13 743 15 553 17 149 18 670 20 339 FME 9 976 12 049 14 631 17 657 21 001 24 838 29 117 33 994 36 397 FME 9 976 12 049 14 631 17 657 21 001 24 838 29 117 33 994 36 397 FME 9 976 12 049 14 631 17 657 21 001 24 838 29 117 33 994 36 397 FME 9 976 12 049 14 631 17 657 21 001 24 838 29 117 33 994 36 397 FME 19 976 12 049 14 631 17 657 21 001 24 838 29 117 33 994 36 397 FME 9 976 12 049 14 631 17 657 21 001 24 838 29 117 33 994 36 397 FME 1795 20 639 23 794 27 208 24 996 5 228 63 10 3 903 4 625 LHA 4 736 6 846 9 041 11 155 13 325 15 292 17 544 19 940 22 604 25 513 28 574 HEN3 13 097 14 941 17 055 19 271 18 646 21 219 21 552 22 979 13 939 IFX 25 927 30 711 36 085 42 126 48 862 54 363 57 507 59 465 39 525 LHA 4 736 6 846 9 041 11 155 13 133 15 060 17 074 19 219 21 531 LIN 4 855 6 385 7677 8 748 9 590 10 188 10 670 11 131 11 693 LXS 8 759 10 471 12 631 15 159 18 011 21 241 25 009 29 290 21 101 MRK 3 158 3772 4 388 4 495 5 5 235 5 663 5 971 6 629 6490 END 4 8 465 5 5 235 5 663 5 971 6 629 6490 END 4 8 465 5 5 235 5 663 5 971 6 629 6490 END 4 50 50 50 50 50 50 50 50 50 50 50 50 50								1-11070		
ALV 3 747 5 078 6 145 6 867 7 452 7 811 8 105 8 411 8 787 BAS 25 399 30 853 37 300 44 306 51 788 59 716 68 571 78 824 90 271 BAYN 26 801 32 133 38 087 44 553 51 822 59 762 68 834 78 496 88 362 BEI 12 084 14 542 17 175 20 086 23 480 27 283 31 779 33 811 33 689 BMW 21 650 25 444 29 913 34 879 40 243 46 361 52 962 55 564 50 812 CBK 4 992 5 985 7 238 8 611 10 063 11 543 13 101 14 694 16 337 CON 15 444 17 739 20 425 23 540 26 320 23 886 20 533 9 466 9 026 DAI 32 913 38 482 45 002 52 334 60 786 70 333 81 285 93 833 74 003 DB1 10 432 12 211 14 248 16 478 19 200 22 245 25 835 29 944 32 847 DBK 21 476 28 297 35 242 42 448 37 368 44 493 51 933 60 041 68 775 DPW 61 43 7 524 8 941 10 453 12 158 14 026 16 268 17 189 16 961 DTE 14 109 18 768 24 218 30 079 36 409 43 447 52 738 37 771 43 339 EOAN 2 993 5 818 8 898 11 518 13 743 15 553 17 149 18 670 20 339 FME 9 976 12 049 14 631 17 657 21 001 24 838 29 117 33 994 36 397 FRE 17 959 20 639 23 794 27 208 24 996 52 28 63 10 3 903 46 625 HEI 9 777 11 465 13 325 15 292 17 544 19 940 22 604 25 513 28 574 HEN3 13 097 14 941 17 055 19 271 18 646 21 219 21 552 22 979 13 939 IFX 25 927 30 711 36 085 42 126 48 862 54 363 57 507 59 465 39 525 LHA 4 736 6 846 9 041 11 155 13 133 15 062 17 074 19 219 21 531 LIN 4 855 6 385 7 677 8 748 9 590 10 188 10 670 11 131 11 693 LXS 8 759 10 471 12 631 15 159 18 011 21 41 21 5009 29 290 21 101 MRK 3 158 3 772 4 888 4 4905 5 5 235 5 663 5 971 6 209 6 490 RWE	Tielcon \ K				P	otential Oppor	tunities			
BAS 25 399 30 853 37 300 44 306 51 788 59 716 68 571 78 824 90 271 BAYN 26 801 32 133 38 087 44 553 51 822 59 762 68 834 78 496 88 362 BEI 12 084 14 542 17 175 20 086 23 480 27 283 31 779 33 811 33 689 BMW 21 650 25 444 29 913 34 879 40 243 46 361 52 962 55 564 50 812 CBK 4 992 5 985 7 238 8 611 10 063 11 543 13 101 14 694 16 337 CON 15 444 17 739 20 425 23 540 26 320 23 886 20 533 9 466 9 026 DAI 32 913 38 482 45 002 52 334 60 786 70 333 81 285 93 833 74 003 DBI 10 432 12 211 14 248 16 478 19 200 22 245 25 835 29 944 32 847		Peak	Peak - 0.025	Peak - 0.050	Peak - 0.075	otential Oppor Peak - 0.100	rtunities Peak - 0.125	Peak - 0.150	Peak - 0.175	Peak - 0.200
BAYN 26 801 32 133 38 087 44 553 51 822 59 762 68 834 78 496 88 362 BEI 12 084 14 542 17 175 20 086 23 480 27 283 31 779 33 811 33 689 BWW 21 650 25 444 29 913 34 879 40 243 46 361 52 962 55 564 50 812 CBK 4 992 5 985 7 238 8 611 10 063 11 543 13 101 14 694 16 337 CON 15 444 17 739 20 425 23 540 26 320 23 886 20 533 9 466 9 026 DAI 32 913 38 482 45 002 52 344 60 786 70 333 81 285 93 833 74 003 DBI 10 432 12 211 14 248 16 478 19 200 22 245 25 835 29 944 32 847 DBK 21 476 28 297 35 242 42 448 37 368 44 493 51 933 60 041 68 775	ADS	Peak 20 460	Peak - 0.025 24 126	Peak - 0.050 28 180	Peak - 0.075 32 813	otential Oppor Peak - 0.100 38 273	Peak - 0.125 44 420	Peak - 0.150 24 071	Peak - 0.175 10 687	Peak - 0.200 7 498
BEI 12 084 14 542 17 175 20 086 23 480 27 283 31 779 33 811 33 689 BMW 21 650 25 444 29 913 34 879 40 243 46 361 52 962 55 564 50 812 CBK 4 992 5 985 7 238 8 611 10 063 11 543 13 101 14 694 16 337 CON 15 444 17 739 20 425 23 540 26 320 23 886 20 533 9 466 9 026 DAI 32 913 38 482 45 002 52 334 60 786 70 333 81 285 93 833 74 003 DBI 10 432 12 211 14 248 16 478 19 200 22 245 25 835 29 944 32 847 DBK 21 476 28 297 35 242 42 448 37 368 44 493 51 933 60 041 68 775 DPW 6 143 7 524 8 941 10 453 12 158 14 026 16 268 17 189 16 961 <	ADS ALV	Peak 20 460 3 747	Peak - 0.025 24 126 5 078	Peak - 0.050 28 180 6 145	Peak - 0.075 32 813 6 867	otential Oppor Peak - 0.100 38 273 7 452	Peak - 0.125 44 420 7 811	Peak - 0.150 24 071 8 105	Peak - 0.175 10 687 8 411	Peak - 0.200 7 498 8 787
BMW	ADS ALV BAS	Peak 20 460 3 747 25 399	Peak - 0.025 24 126 5 078 30 853	Peak - 0.050 28 180 6 145 37 300	Peak - 0.075 32 813 6 867 44 306	otential Oppor Peak - 0.100 38 273 7 452 51 788	Peak - 0.125 44 420 7 811 59 716	Peak - 0.150 24 071 8 105 68 571	Peak - 0.175 10 687 8 411 78 824	Peak - 0.200 7 498 8 787 90 271
CBK 4 992 5 985 7 238 8 611 10 063 11 543 13 101 14 694 16 337 CON 15 444 17 739 20 425 23 540 26 320 23 886 20 533 9 466 9 026 DAI 32 913 38 482 45 002 52 334 60 786 70 333 81 285 93 833 74 003 DBI 10 432 12 211 14 248 16 478 19 200 22 245 25 835 29 944 32 847 DBK 21 476 28 297 35 242 42 448 37 368 44 493 51 933 60 041 68 775 DPW 6 143 7 524 8 941 10 453 12 158 14 026 16 268 17 189 16 961 DTE 14 109 18 768 24 218 30 079 36 409 43 447 52 738 37 771 43 339 EOAN 2 993 5 818 8 898 11 518 13 743 15 553 17 149 18 670 20 339 <tr< th=""><th>ADS ALV BAS BAYN</th><th>Peak 20 460 3 747 25 399 26 801</th><th>Peak - 0.025 24 126 5 078 30 853 32 133</th><th>Peak - 0.050 28 180 6 145 37 300 38 087</th><th>Peak - 0.075 32 813 6 867 44 306 44 553</th><th>otential Oppor Peak - 0.100 38 273 7 452 51 788 51 822</th><th>Peak - 0.125 44 420 7 811 59 716 59 762</th><th>Peak - 0.150 24 071 8 105 68 571 68 834</th><th>Peak - 0.175 10 687 8 411 78 824 78 496</th><th>Peak - 0.200 7 498 8 787 90 271 88 362</th></tr<>	ADS ALV BAS BAYN	Peak 20 460 3 747 25 399 26 801	Peak - 0.025 24 126 5 078 30 853 32 133	Peak - 0.050 28 180 6 145 37 300 38 087	Peak - 0.075 32 813 6 867 44 306 44 553	otential Oppor Peak - 0.100 38 273 7 452 51 788 51 822	Peak - 0.125 44 420 7 811 59 716 59 762	Peak - 0.150 24 071 8 105 68 571 68 834	Peak - 0.175 10 687 8 411 78 824 78 496	Peak - 0.200 7 498 8 787 90 271 88 362
DAI 32 913 38 482 45 002 52 334 60 786 70 333 81 285 93 833 74 003 DBI 10 432 12 211 14 248 16 478 19 200 22 245 25 835 29 944 32 847 DBK 21 476 28 297 35 242 42 448 37 368 44 493 51 933 60 041 68 775 DPW 6 143 7 524 8 941 10 453 12 158 14 026 16 268 17 189 16 961 DTE 14 109 18 768 24 218 30 079 36 409 43 447 52 738 37 771 43 339 EOAN 2 993 5 818 8 898 11 518 13 743 15 553 17 149 18 670 20 339 FME 9 976 12 049 14 631 17 657 21 001 24 838 29 117 33 994 36 397 FRE 17 959 20 639 23 794 27 208 24 996 5 228 6 310 3 903 4 625 <t< th=""><th>ADS ALV BAS BAYN BEI</th><th>Peak 20 460 3 747 25 399 26 801 12 084</th><th>Peak - 0.025 24 126 5 078 30 853 32 133 14 542</th><th>Peak - 0.050 28 180 6 145 37 300 38 087 17 175</th><th>Peak - 0.075 32 813 6 867 44 306 44 553 20 086</th><th>otential Oppor Peak - 0.100 38 273 7 452 51 788 51 822 23 480</th><th>Peak - 0.125 44 420 7 811 59 716 59 762 27 283</th><th>Peak - 0.150 24 071 8 105 68 571 68 834 31 779</th><th>Peak - 0.175 10 687 8 411 78 824 78 496 33 811</th><th>Peak - 0.200 7 498 8 787 90 271 88 362 33 689</th></t<>	ADS ALV BAS BAYN BEI	Peak 20 460 3 747 25 399 26 801 12 084	Peak - 0.025 24 126 5 078 30 853 32 133 14 542	Peak - 0.050 28 180 6 145 37 300 38 087 17 175	Peak - 0.075 32 813 6 867 44 306 44 553 20 086	otential Oppor Peak - 0.100 38 273 7 452 51 788 51 822 23 480	Peak - 0.125 44 420 7 811 59 716 59 762 27 283	Peak - 0.150 24 071 8 105 68 571 68 834 31 779	Peak - 0.175 10 687 8 411 78 824 78 496 33 811	Peak - 0.200 7 498 8 787 90 271 88 362 33 689
DB1 10 432 12 211 14 248 16 478 19 200 22 245 25 835 29 944 32 847 DBK 21 476 28 297 35 242 42 448 37 368 44 493 51 933 60 041 68 775 DPW 6 143 7 524 8 941 10 453 12 158 14 026 16 268 17 189 16 961 DTE 14 109 18 768 24 218 30 079 36 409 43 447 52 738 37 771 43 339 EOAN 2 993 5 818 8 898 11 518 13 743 15 553 17 149 18 670 20 339 FME 9 976 12 049 14 631 17 657 21 001 24 838 29 117 33 994 36 397 FRE 17 959 20 639 23 794 27 208 24 996 5 228 6 310 3 903 4 625 HEI 9 777 11 465 13 325 15 292 17 544 19 940 22 604 25 513 28 574 <tr< th=""><th>ADS ALV BAS BAYN BEI BMW</th><th>Peak 20 460 3 747 25 399 26 801 12 084 21 650</th><th>Peak - 0.025 24 126 5 078 30 853 32 133 14 542 25 444</th><th>Peak - 0.050 28 180 6 145 37 300 38 087 17 175 29 913</th><th>Peak - 0.075 32 813 6 867 44 306 44 553 20 086 34 879</th><th>otential Oppor Peak - 0.100 38 273 7 452 51 788 51 822 23 480 40 243</th><th>Peak - 0.125 44 420 7 811 59 716 59 762 27 283 46 361</th><th>Peak - 0.150 24 071 8 105 68 571 68 834 31 779 52 962</th><th>Peak - 0.175 10 687 8 411 78 824 78 496 33 811 55 564</th><th>Peak - 0.200 7 498 8 787 90 271 88 362 33 689 50 812</th></tr<>	ADS ALV BAS BAYN BEI BMW	Peak 20 460 3 747 25 399 26 801 12 084 21 650	Peak - 0.025 24 126 5 078 30 853 32 133 14 542 25 444	Peak - 0.050 28 180 6 145 37 300 38 087 17 175 29 913	Peak - 0.075 32 813 6 867 44 306 44 553 20 086 34 879	otential Oppor Peak - 0.100 38 273 7 452 51 788 51 822 23 480 40 243	Peak - 0.125 44 420 7 811 59 716 59 762 27 283 46 361	Peak - 0.150 24 071 8 105 68 571 68 834 31 779 52 962	Peak - 0.175 10 687 8 411 78 824 78 496 33 811 55 564	Peak - 0.200 7 498 8 787 90 271 88 362 33 689 50 812
DBK 21 476 28 297 35 242 42 448 37 368 44 493 51 933 60 041 68 775 DPW 6 143 7 524 8 941 10 453 12 158 14 026 16 268 17 189 16 961 DTE 14 109 18 768 24 218 30 079 36 409 43 447 52 738 37 771 43 339 EOAN 2 993 5 818 8 898 11 518 13 743 15 553 17 149 18 670 20 339 FME 9 976 12 049 14 631 17 657 21 001 24 838 29 117 33 994 36 397 FRE 17 959 20 639 23 794 27 208 24 996 5 228 6 310 3 903 4 625 HEI 9 777 11 465 13 325 15 292 17 544 19 940 22 604 25 513 28 574 HEN3 13 097 14 941 17 055 19 271 18 646 21 219 21 552 22 979 13 939 <t< th=""><th>ADS ALV BAS BAYN BEI BMW CBK</th><th>Peak 20 460 3 747 25 399 26 801 12 084 21 650 4 992</th><th>Peak - 0.025 24 126 5 078 30 853 32 133 14 542 25 444 5 985</th><th>Peak - 0.050 28 180 6 145 37 300 38 087 17 175 29 913 7 238</th><th>Peak - 0.075 32 813 6 867 44 306 44 553 20 086 34 879 8 611</th><th>otential Oppor Peak - 0.100 38 273 7 452 51 788 51 822 23 480 40 243 10 063</th><th>runities Peak - 0.125 44 420 7 811 59 716 59 762 27 283 46 361 11 543</th><th>Peak - 0.150 24 071 8 105 68 571 68 834 31 779 52 962 13 101</th><th>Peak - 0.175 10 687 8 411 78 824 78 496 33 811 55 564 14 694</th><th>Peak - 0.200 7 498 8 787 90 271 88 362 33 689 50 812 16 337</th></t<>	ADS ALV BAS BAYN BEI BMW CBK	Peak 20 460 3 747 25 399 26 801 12 084 21 650 4 992	Peak - 0.025 24 126 5 078 30 853 32 133 14 542 25 444 5 985	Peak - 0.050 28 180 6 145 37 300 38 087 17 175 29 913 7 238	Peak - 0.075 32 813 6 867 44 306 44 553 20 086 34 879 8 611	otential Oppor Peak - 0.100 38 273 7 452 51 788 51 822 23 480 40 243 10 063	runities Peak - 0.125 44 420 7 811 59 716 59 762 27 283 46 361 11 543	Peak - 0.150 24 071 8 105 68 571 68 834 31 779 52 962 13 101	Peak - 0.175 10 687 8 411 78 824 78 496 33 811 55 564 14 694	Peak - 0.200 7 498 8 787 90 271 88 362 33 689 50 812 16 337
DPW 6 143 7 524 8 941 10 453 12 158 14 026 16 268 17 189 16 961 DTE 14 109 18 768 24 218 30 079 36 409 43 447 52 738 37 771 43 339 EOAN 2 993 5 818 8 898 11 518 13 743 15 553 17 149 18 670 20 339 FME 9 976 12 049 14 631 17 657 21 001 24 838 29 117 33 994 36 397 FRE 17 959 20 639 23 794 27 208 24 996 5 228 6 310 3 903 4 625 HEI 9 777 11 465 13 325 15 292 17 544 19 940 22 604 25 513 28 574 HEN3 13 097 14 941 17 055 19 271 18 646 21 219 21 552 22 979 13 939 IFX 25 927 30 711 36 085 42 126 48 862 54 363 57 507 59 465 39 525 <t< th=""><th>ADS ALV BAS BAYN BEI BMW CBK CON DAI</th><th>Peak 20 460 3 747 25 399 26 801 12 084 21 650 4 992 15 444 32 913</th><th>Peak - 0.025 24 126 5 078 30 853 32 133 14 542 25 444 5 985 17 739 38 482</th><th>Peak - 0.050 28 180 6 145 37 300 38 087 17 175 29 913 7 238 20 425 45 002</th><th>Peak - 0.075 32 813 6 867 44 306 44 553 20 086 34 879 8 611 23 540 52 334</th><th>otential Oppor Peak - 0.100 38 273 7 452 51 788 51 822 23 480 40 243 10 063 26 320 60 786</th><th>Peak - 0.125 44 420 7 811 59 716 59 762 27 283 46 361 11 543 23 886 70 333</th><th>Peak - 0.150 24 071 8 105 68 571 68 834 31 779 52 962 13 101 20 533 81 285</th><th>Peak - 0.175 10 687 8 411 78 824 78 496 33 811 55 564 14 694 9 466 93 833</th><th>Peak - 0.200 7 498 8 787 90 271 88 362 33 689 50 812 16 337 9 026 74 003</th></t<>	ADS ALV BAS BAYN BEI BMW CBK CON DAI	Peak 20 460 3 747 25 399 26 801 12 084 21 650 4 992 15 444 32 913	Peak - 0.025 24 126 5 078 30 853 32 133 14 542 25 444 5 985 17 739 38 482	Peak - 0.050 28 180 6 145 37 300 38 087 17 175 29 913 7 238 20 425 45 002	Peak - 0.075 32 813 6 867 44 306 44 553 20 086 34 879 8 611 23 540 52 334	otential Oppor Peak - 0.100 38 273 7 452 51 788 51 822 23 480 40 243 10 063 26 320 60 786	Peak - 0.125 44 420 7 811 59 716 59 762 27 283 46 361 11 543 23 886 70 333	Peak - 0.150 24 071 8 105 68 571 68 834 31 779 52 962 13 101 20 533 81 285	Peak - 0.175 10 687 8 411 78 824 78 496 33 811 55 564 14 694 9 466 93 833	Peak - 0.200 7 498 8 787 90 271 88 362 33 689 50 812 16 337 9 026 74 003
DTE 14 109 18 768 24 218 30 079 36 409 43 447 52 738 37 771 43 339 EOAN 2 993 5 818 8 898 11 518 13 743 15 553 17 149 18 670 20 339 FME 9 976 12 049 14 631 17 657 21 001 24 838 29 117 33 994 36 397 FRE 17 959 20 639 23 794 27 208 24 996 5 228 6 310 3 903 4 625 HEI 9 777 11 465 13 325 15 292 17 544 19 940 22 604 25 513 28 574 HEN3 13 097 14 941 17 055 19 271 18 646 21 219 21 552 22 979 13 939 IFX 25 927 30 711 36 085 42 126 48 862 54 363 57 507 59 465 39 525 LHA 4 736 6 846 9 041 11 155 13 133 15 062 17 074 19 219 21 531 <t< th=""><th>ADS ALV BAS BAYN BEI BMW CBK CON DAI DB1</th><th>Peak 20 460 3 747 25 399 26 801 12 084 21 650 4 992 15 444 32 913 10 432</th><th>Peak - 0.025 24 126 5 078 30 853 32 133 14 542 25 444 5 985 17 739 38 482 12 211</th><th>Peak - 0.050 28 180 6 145 37 300 38 087 17 175 29 913 7 238 20 425 45 002 14 248</th><th>Peak - 0.075 32 813 6 867 44 306 44 553 20 086 34 879 8 611 23 540 52 334 16 478</th><th>otential Oppor Peak - 0.100 38 273 7 452 51 788 51 822 23 480 40 243 10 063 26 320 60 786 19 200</th><th>Peak - 0.125 44 420 7 811 59 716 59 762 27 283 46 361 11 543 23 886 70 333 22 245</th><th>Peak - 0.150 24 071 8 105 68 871 68 834 31 779 52 962 13 101 20 533 81 285 25 835</th><th>Peak - 0.175 10 687 8 411 78 824 78 496 33 811 55 564 14 694 9 466 93 833 29 944</th><th>Peak - 0.200 7 498 8 787 90 271 88 362 33 689 50 812 16 337 9 026 74 003 32 847</th></t<>	ADS ALV BAS BAYN BEI BMW CBK CON DAI DB1	Peak 20 460 3 747 25 399 26 801 12 084 21 650 4 992 15 444 32 913 10 432	Peak - 0.025 24 126 5 078 30 853 32 133 14 542 25 444 5 985 17 739 38 482 12 211	Peak - 0.050 28 180 6 145 37 300 38 087 17 175 29 913 7 238 20 425 45 002 14 248	Peak - 0.075 32 813 6 867 44 306 44 553 20 086 34 879 8 611 23 540 52 334 16 478	otential Oppor Peak - 0.100 38 273 7 452 51 788 51 822 23 480 40 243 10 063 26 320 60 786 19 200	Peak - 0.125 44 420 7 811 59 716 59 762 27 283 46 361 11 543 23 886 70 333 22 245	Peak - 0.150 24 071 8 105 68 871 68 834 31 779 52 962 13 101 20 533 81 285 25 835	Peak - 0.175 10 687 8 411 78 824 78 496 33 811 55 564 14 694 9 466 93 833 29 944	Peak - 0.200 7 498 8 787 90 271 88 362 33 689 50 812 16 337 9 026 74 003 32 847
EOAN 2 993 5 818 8 898 11 518 13 743 15 553 17 149 18 670 20 339 FME 9 976 12 049 14 631 17 657 21 001 24 838 29 117 33 994 36 397 FRE 17 959 20 639 23 794 27 208 24 996 5 228 6 310 3 903 4 625 HEI 9 777 11 465 13 325 15 292 17 544 19 940 22 604 25 513 28 574 HEN3 13 097 14 941 17 055 19 271 18 646 21 219 21 552 22 979 13 399 IFX 25 927 30 711 36 085 42 126 48 862 54 363 57 507 59 465 39 525 LHA 4 736 6 846 9 041 11 155 13 133 15 062 17 074 19 219 21 531 LIN 4 855 6 385 7 677 8 748 9 590 10 188 10 670 11 131 11 693	ADS ALV BAS BAYN BEI BMW CBK CON DAI DB1 DBK	Peak 20 460 3 747 25 399 26 801 12 084 21 650 4 992 15 444 32 913 10 432 21 476	Peak - 0.025 24 126 5 078 30 853 32 133 14 542 25 444 5 985 17 739 38 482 12 211 28 297	Peak - 0.050 28 180 6 145 37 300 38 087 17 175 29 913 7 238 20 425 45 002 14 248 35 242	Peak - 0.075 32 813 6 867 44 306 44 553 20 086 34 879 8 611 23 540 52 334 16 478 42 448	otential Oppor Peak - 0.100 38 273 7 452 51 788 51 822 23 480 40 243 10 063 26 320 60 786 19 200 37 368	Peak - 0.125 44 420 7 811 59 716 59 762 27 283 46 361 11 543 23 886 70 333 22 245 44 493	Peak - 0.150 24 071 8 105 68 571 68 834 31 779 52 962 13 101 20 533 81 285 25 835 51 933	Peak - 0.175 10 687 8 411 78 824 78 496 33 811 55 564 14 694 9 466 93 833 29 944 60 041	Peak - 0.200 7 498 8 787 90 271 88 362 33 689 50 812 16 337 9 026 74 003 32 847 68 775
FME 9 976 12 049 14 631 17 657 21 001 24 838 29 117 33 994 36 397 FRE 17 959 20 639 23 794 27 208 24 996 5 228 6 310 3 903 4 625 HEI 9 777 11 465 13 325 15 292 17 544 19 940 22 604 25 513 28 574 HEN3 13 097 14 941 17 055 19 271 18 646 21 219 21 552 22 979 13 399 IFX 25 927 30 711 36 085 42 126 48 862 54 363 57 507 59 465 39 525 LHA 4 736 6 846 9 041 11 155 13 133 15 062 17 074 19 219 21 531 LIN 4 855 6 385 7 677 8 748 9 590 10 188 10 670 11 131 11 693 LXS 8 759 10 471 12 631 15 159 18 011 21 241 25 009 29 290 21 101	ADS AIV BAS BAYN BEI BMW CBK CON DAI DBI DBK DPW	Peak 20 460 3 747 25 399 26 801 12 084 21 650 4 992 15 444 32 913 10 432 21 476 6 143	Peak - 0.025 24 126 5 078 30 853 32 133 14 542 25 444 5 985 17 739 38 482 12 211 28 297 7 524	Peak - 0.050 28 180 6 145 37 300 38 087 17 175 29 913 7 238 20 425 45 002 14 248 35 242 8 941	Peak - 0.075 32 813 6 867 44 306 44 553 20 086 34 879 8 611 23 540 52 334 16 478 42 448 10 453	otential Oppor Peak - 0.100 38 273 7 452 51 788 51 822 23 480 40 243 10 063 26 320 60 786 19 200 37 368 12 158	Peak - 0.125 44 420 7 811 59 716 59 762 27 283 46 361 11 543 23 886 70 333 22 245 44 493 14 026	Peak - 0.150 24 071 8 105 68 571 68 834 31 779 52 962 13 101 20 533 81 285 25 835 51 933 16 268	Peak - 0.175 10 687 8 411 78 824 78 496 33 811 55 564 14 694 9 466 93 833 29 944 60 041 17 189	Peak - 0.200 7 498 8 787 90 271 88 362 33 689 50 812 16 337 9 026 74 003 32 847 68 775 16 961
FRE 17 959 20 639 23 794 27 208 24 996 5 228 6 310 3 903 4 625 HEI 9 777 11 465 13 325 15 292 17 544 19 940 22 604 25 513 28 574 HEN3 13 097 14 941 17 055 19 271 18 646 21 219 21 552 22 979 13 939 IFX 25 927 30 711 36 085 42 126 48 862 54 363 57 507 59 465 39 525 LHA 4 736 6 846 9 041 11 155 13 133 15 062 17 074 19 219 21 531 LIN 4 855 6 385 7 677 8 748 9 590 10 188 10 670 11 131 11 693 LXS 8 759 10 471 12 631 15 159 18 011 21 241 25 009 29 290 21 101 MRK 3 158 3 772 4 388 4 905 5 328 5 817 6 357 6 991 7 726 <	ADS AIV BAS BAYN BEI BMW CBK CON DAI DBI DBI DBK DPW DTE	Peak 20 460 3 747 25 399 26 801 12 084 21 650 4 992 15 444 32 913 10 432 21 476 6 143 14 109	Peak - 0.025 24 126 5 078 30 853 32 133 14 542 25 444 5 985 17 739 38 482 12 211 28 297 7 524 18 768	Peak - 0.050 28 180 6 145 37 300 38 087 17 175 29 913 7 238 20 425 45 002 14 248 35 242 8 941 24 218	Peak - 0.075 32 813 6 867 44 306 44 553 20 086 34 879 8 611 23 540 52 334 16 478 42 448 10 453 30 079	otential Oppor Peak - 0.100 38 273 7 452 51 788 51 822 23 480 40 243 10 063 26 320 60 786 19 200 37 368 12 158 36 409	Peak - 0.125 44 420 7 811 59 716 59 762 27 283 46 361 11 543 23 886 70 333 22 245 44 493 14 026 43 447	Peak - 0.150 24 071 8 105 68 571 68 834 31 779 52 962 13 101 20 533 81 285 25 835 51 933 16 268 52 738	Peak - 0.175 10 687 8 411 78 824 78 496 33 811 55 564 14 694 9 466 93 833 29 944 60 041 17 189 37 771	Peak - 0.200 7 498 8 787 90 271 88 362 33 689 50 812 16 337 9 026 74 003 32 847 68 775 16 961 43 339
HEI 9 777 11 465 13 325 15 292 17 544 19 940 22 604 25 513 28 574 HEN3 13 097 14 941 17 055 19 271 18 646 21 219 21 552 22 979 13 939 IFX 25 927 30 711 36 085 42 126 48 862 54 363 57 507 59 465 39 525 LHA 4 736 6 846 9 041 11 155 13 133 15 062 17 074 19 219 21 531 LIN 4 855 6 385 7 677 8 748 9 590 10 188 10 670 11 131 11 693 LXS 8 759 10 471 12 631 15 159 18 011 21 241 25 009 29 290 21 101 MRK 3 158 3 772 4 388 4 905 5 328 5 817 6 357 6 991 7 726 MUV2 2 001 2 917 3 858 4 655 5 235 5 663 5 971 6 209 6 490 R	ADS ALV BAS BAYN BEI BMW CBK CON DAI DB1 DBK DPW DTE EOAN	Peak 20 460 3 747 25 399 26 801 12 084 21 650 4 992 15 444 32 913 10 432 21 476 6 143 14 109 2 993	Peak - 0.025 24 126 5 078 30 853 32 133 14 542 25 444 5 985 17 739 38 482 12 211 28 297 7 524 18 768 5 818	Peak - 0.050 28 180 6 145 37 300 38 087 17 175 29 913 7 238 20 425 45 002 14 248 35 242 8 941 24 218 8 898	Peak - 0.075 32 813 6 867 44 306 44 553 20 086 34 879 8 611 23 540 52 334 16 478 42 448 10 453 30 079 11 518	otential Oppor Peak - 0.100 38 273 7 452 51 788 51 822 23 480 40 243 10 063 26 320 60 786 19 200 37 368 12 158 36 409 13 743	Peak - 0.125 44 420 7 811 59 716 59 762 27 283 46 361 11 543 23 886 70 333 22 245 44 493 14 026 43 447 15 553	Peak - 0.150 24 071 8 105 68 571 68 834 31 779 52 962 13 101 20 533 81 285 25 835 51 933 16 268 52 738 17 149	Peak - 0.175 10 687 8 411 78 824 78 496 33 811 55 564 14 694 9 466 93 833 29 944 60 041 17 189 37 771 18 670	Peak - 0.200 7 498 8 787 90 271 88 362 33 689 50 812 16 337 9 026 74 003 32 847 68 775 16 961 43 339 20 339
HEN3 13 097 14 941 17 055 19 271 18 646 21 219 21 552 22 979 13 939 IFX 25 927 30 711 36 085 42 126 48 862 54 363 57 507 59 465 39 525 LHA 4 736 6 846 9 041 11 155 13 133 15 062 17 074 19 219 21 531 LIN 4 855 6 385 7 677 8 748 9 590 10 188 10 670 11 131 11 693 LXS 8 759 10 471 12 631 15 159 18 011 21 241 25 009 29 290 21 101 MRK 3 158 3 772 4 388 4 905 5 328 5 817 6 357 6 991 7 726 MUV2 2 001 2 917 3 858 4 655 5 235 5 663 5 971 6 209 6 490 RWE - - - - - - - - - - - - -	ADS ALV BAS BAYN BEI BMW CBK CON DAI DB1 DBK DPW DTE EOAN FME	Peak 20 460 3 747 25 399 26 801 12 084 21 650 4 992 15 444 32 913 10 432 21 476 6 143 14 109 2 993 9 976	Peak - 0.025 24 126 5 078 30 853 32 133 14 542 25 444 5 985 17 739 38 482 12 211 28 297 7 524 18 768 5 818 12 049	Peak - 0.050 28 180 6 145 37 300 38 087 17 175 29 913 7 238 20 425 45 002 14 248 35 242 8 941 24 218 8 898 14 631	Peak - 0.075 32 813 6 867 44 306 44 553 20 086 34 879 8 611 23 540 52 334 16 478 42 448 10 453 30 079 11 518 17 657	otential Oppor Peak - 0.100 38 273 7 452 51 788 51 822 23 480 40 243 10 063 26 320 60 786 19 200 37 368 12 158 36 409 13 743 21 001	runities Peak - 0.125 44 420 7 811 59 762 27 283 46 361 11 543 23 886 70 333 22 245 44 493 14 026 43 447 15 553 24 838	Peak - 0.150 24 071 8 105 68 871 68 834 31 779 52 962 13 101 20 533 81 285 25 835 51 933 16 268 52 738 17 149 29 117	Peak - 0.175 10 687 8 411 78 824 78 496 33 811 55 564 14 694 9 466 93 833 29 944 60 041 17 189 37 771 18 670 33 994	Peak - 0.200 7 498 8 787 90 271 88 362 33 689 50 812 16 337 9 026 74 003 32 847 68 775 16 961 43 339 20 339 36 397
IFX 25 927 30 711 36 085 42 126 48 862 54 363 57 507 59 465 39 525 LHA 4 736 6 846 9 041 11 155 13 133 15 062 17 074 19 219 21 531 LIN 4 855 6 385 7 677 8 748 9 590 10 188 10 670 11 131 11 693 LXS 8 759 10 471 12 631 15 159 18 011 21 241 25 009 29 290 21 101 MRK 3 158 3 772 4 388 4 905 5 328 5 817 6 357 6 991 7 726 MUV2 2 001 2 917 3 858 4 655 5 235 5 663 5 971 6 209 6 490 RWE - <t< th=""><th>ADS ALV BAS BAYN BEI BMW CBK CON DAI DBI DBK DPW DTE EOAN FME FRE</th><th>Peak 20 460 3 747 25 399 26 801 12 084 21 650 4 992 15 444 32 913 10 432 21 476 6 143 14 109 2 993 9 976 17 959</th><th>Peak - 0.025 24 126 5 078 30 853 32 133 14 542 25 444 5 985 17 739 38 482 12 211 28 297 7 524 18 768 5 818 12 049 20 639</th><th>Peak - 0.050 28 180 6 145 37 300 38 087 17 175 29 913 7 238 20 425 45 002 14 248 35 242 8 941 24 218 8 898 14 631 23 794</th><th>Peak - 0.075 32 813 6 867 44 306 44 553 20 086 34 879 8 611 23 540 52 334 16 478 42 448 10 453 30 079 11 518 17 657 27 208</th><th>otential Oppor Peak - 0.100 38 273 7 452 51 788 51 822 23 480 40 243 10 063 26 320 60 786 19 200 37 368 12 158 36 409 13 743 21 001 24 996</th><th>Peak - 0.125 44 420 7 811 59 762 27 283 46 361 11 543 23 886 70 333 22 245 44 493 14 026 43 447 15 553 24 838 5 228</th><th>Peak - 0.150 24 071 8 105 68 571 68 834 31 779 52 962 13 101 20 533 81 285 25 835 51 933 16 268 52 738 17 149 29 117 6 310</th><th>Peak - 0.175 10 687 8 411 78 824 78 496 33 811 55 564 14 694 9 466 93 833 29 944 60 041 17 189 37 771 18 670 33 994 3 903</th><th>Peak - 0.200 7 498 8 787 90 271 88 362 33 689 50 812 16 337 9 026 74 003 32 847 68 775 16 961 43 339 20 339 36 397 4 625</th></t<>	ADS ALV BAS BAYN BEI BMW CBK CON DAI DBI DBK DPW DTE EOAN FME FRE	Peak 20 460 3 747 25 399 26 801 12 084 21 650 4 992 15 444 32 913 10 432 21 476 6 143 14 109 2 993 9 976 17 959	Peak - 0.025 24 126 5 078 30 853 32 133 14 542 25 444 5 985 17 739 38 482 12 211 28 297 7 524 18 768 5 818 12 049 20 639	Peak - 0.050 28 180 6 145 37 300 38 087 17 175 29 913 7 238 20 425 45 002 14 248 35 242 8 941 24 218 8 898 14 631 23 794	Peak - 0.075 32 813 6 867 44 306 44 553 20 086 34 879 8 611 23 540 52 334 16 478 42 448 10 453 30 079 11 518 17 657 27 208	otential Oppor Peak - 0.100 38 273 7 452 51 788 51 822 23 480 40 243 10 063 26 320 60 786 19 200 37 368 12 158 36 409 13 743 21 001 24 996	Peak - 0.125 44 420 7 811 59 762 27 283 46 361 11 543 23 886 70 333 22 245 44 493 14 026 43 447 15 553 24 838 5 228	Peak - 0.150 24 071 8 105 68 571 68 834 31 779 52 962 13 101 20 533 81 285 25 835 51 933 16 268 52 738 17 149 29 117 6 310	Peak - 0.175 10 687 8 411 78 824 78 496 33 811 55 564 14 694 9 466 93 833 29 944 60 041 17 189 37 771 18 670 33 994 3 903	Peak - 0.200 7 498 8 787 90 271 88 362 33 689 50 812 16 337 9 026 74 003 32 847 68 775 16 961 43 339 20 339 36 397 4 625
LHA 4 736 6 846 9 041 11 155 13 133 15 062 17 074 19 219 21 531 LIN 4 855 6 385 7 677 8 748 9 590 10 188 10 670 11 131 11 693 LXS 8 759 10 471 12 631 15 159 18 011 21 241 25 009 29 290 21 101 MRK 3 158 3 772 4 388 4 905 5 328 5 817 6 357 6 991 7 726 MUV2 2 001 2 917 3 858 4 655 5 235 5 663 5 971 6 209 6 490 RWE -	ADS ALV BAS BAYN BEI BMW CBK CON DAI DB1 DBK DPW DTE EOAN FME FRE HEI	Peak 20 460 3 747 25 399 26 801 12 084 21 650 4 992 15 444 32 913 10 432 21 476 6 143 14 109 2 993 9 976 17 959 9 777	Peak - 0.025 24 126 5 078 30 853 32 133 14 542 25 444 5 985 17 739 38 482 12 211 28 297 7 524 18 768 5 818 12 049 20 639 11 465	Peak - 0.050 28 180 6 145 37 300 38 087 17 175 29 913 7 238 20 425 45 002 14 248 35 242 8 941 24 218 8 898 14 631 23 794 13 325	Peak - 0.075 32 813 6 867 44 306 44 553 20 086 34 879 8 611 23 540 52 334 16 478 42 448 10 453 30 079 11 518 17 657 27 208 15 292	otential Oppor Peak - 0.100 38 273 7 452 51 788 51 822 23 480 40 243 10 063 26 320 60 786 19 200 37 368 12 158 36 409 13 743 21 001 24 996 17 544	Peak - 0.125 44 420 7 811 59 716 59 762 27 283 46 361 11 543 23 886 70 333 22 245 44 493 14 026 43 447 15 553 24 838 5 228 19 940	Peak - 0.150 24 071 8 105 68 571 68 834 31 779 52 962 13 101 20 533 81 285 25 835 51 933 16 268 52 738 17 149 29 117 6 310 22 604	Peak - 0.175 10 687 8 411 78 824 78 496 33 811 55 564 14 694 9 466 93 833 29 944 60 041 17 189 37 771 18 670 33 994 3 903 25 513	Peak - 0.200 7 498 8 787 90 271 88 362 33 689 50 812 16 337 9 026 74 003 32 847 68 775 16 961 43 339 20 339 36 397 4 625 28 574
LIN	ADS AIV BAS BAYN BEI BMW CBK CON DAI DB1 DBK DPW DTE EOAN FME FRE HEI HEN3	Peak 20 460 3 747 25 399 26 801 12 084 21 650 4 992 15 444 32 913 10 432 21 476 6 143 14 109 2 993 9 976 17 959 9 777 13 097	Peak - 0.025 24 126 5 078 30 853 32 133 14 542 25 444 5 985 17 739 38 482 12 211 28 297 7 524 18 768 5 818 12 049 20 639 11 465 14 941	Peak - 0.050 28 180 6 145 37 300 38 087 17 175 29 913 7 238 20 425 45 002 14 248 35 242 8 941 24 218 8 898 14 631 23 704 13 325 17 055	Peak - 0.075 32 813 6 867 44 306 44 553 20 086 34 879 8 611 23 540 52 334 16 478 42 448 10 453 30 079 11 518 17 657 27 208 15 292 19 271	otential Oppor Peak - 0.100 38 273 7 452 51 788 51 822 23 480 40 243 10 063 26 320 60 786 19 200 37 368 12 158 36 409 13 743 21 001 24 996 17 544 18 646	Peak - 0.125 44 420 7 811 59 716 59 762 27 283 46 361 11 543 23 886 70 333 22 245 44 493 14 026 43 447 15 553 24 838 5 228 19 940 21 219	Peak - 0.150 24 071 8 105 68 571 68 834 31 779 52 962 13 101 20 533 81 285 25 835 51 933 16 268 52 738 17 149 29 117 6 310 22 604 21 552	Peak - 0.175 10 687 8 411 78 824 78 496 33 811 55 564 14 694 9 466 93 833 29 944 60 041 17 189 37 771 18 670 33 994 3 903 25 513 22 979	Peak - 0.200 7 498 8 787 90 271 88 362 33 689 50 812 16 337 9 026 74 003 32 847 68 775 16 961 43 339 20 339 36 397 4 625 28 574 13 939
LXS 8 759 10 471 12 631 15 159 18 011 21 241 25 009 29 290 21 101 MRK 3 158 3 772 4 388 4 905 5 328 5 817 6 357 6 991 7 726 MUV2 2 001 2 917 3 858 4 655 5 235 5 663 5 971 6 209 6 490 RWE - - - - - - - - - - SAP 19 983 24 210 28 468 32 327 35 884 39 382 42 942 46 889 51 624 SIE 17 497 21 767 26 841 32 650 39 001 46 036 53 309 60 974 69 181	ADS AIV BAS BAYN BEI BMW CBK CON DAI DBI DBK DPW DTE EOAN FME FRE HEI HEN3 IFX	Peak 20 460 3 747 25 399 26 801 12 084 21 650 4 992 15 444 32 913 10 432 21 476 6 143 14 109 2 993 9 976 17 959 9 777 13 097 25 927	Peak - 0.025 24 126 5 078 30 853 32 133 14 542 25 444 5 985 17 739 38 482 12 211 28 297 7 524 18 768 5 818 12 049 20 639 11 465 14 941 30 711	Peak - 0.050 28 180 6 145 37 300 38 087 17 175 29 913 7 238 20 425 45 002 14 248 35 242 8 941 24 218 8 898 14 631 23 794 13 325 17 055 36 085	Peak - 0.075 32 813 6 867 44 306 44 553 20 086 34 879 8 611 23 540 52 334 16 478 42 448 10 453 30 079 11 518 17 657 27 208 15 292 19 271 42 126	otential Oppor Peak - 0.100 38 273 7 452 51 788 51 822 23 480 40 243 10 063 26 320 60 786 19 200 37 368 12 158 36 409 13 743 21 001 24 996 17 544 18 646 48 862	Peak - 0.125 44 420 7 811 59 716 59 762 27 283 46 361 11 543 23 886 70 333 22 245 44 493 14 026 43 447 15 553 24 838 5 228 19 940 21 219 54 363	Peak - 0.150 24 071 8 105 68 571 68 834 31 779 52 962 13 101 20 533 81 285 25 835 51 933 16 268 52 738 17 149 29 117 6 310 22 604 21 552 57 507	Peak - 0.175 10 687 8 411 78 824 78 496 33 811 55 564 14 694 9 466 93 833 29 944 60 041 17 189 37 771 18 670 33 994 3 903 25 513 22 979 59 465	Peak - 0.200 7 498 8 787 90 271 88 362 33 689 50 812 16 337 9 026 74 003 32 847 68 775 16 961 43 339 20 339 36 397 4 625 28 574 13 939 39 525
MRK 3 158 3 772 4 388 4 905 5 328 5 817 6 357 6 991 7 726 MUV2 2 001 2 917 3 858 4 655 5 235 5 663 5 971 6 209 6 490 RWE -	ADS AIV BAS BAYN BEI BMW CBK CON DAI DB1 DBK DPW DTE EOAN FME FRE HEI HEN3 IFX LHA	Peak 20 460 3 747 25 399 26 801 12 084 21 650 4 992 15 444 32 913 10 432 21 476 6 143 14 109 2 993 9 976 17 959 9 777 13 097 25 927 4 736	Peak - 0.025 24 126 5 078 30 853 32 133 14 542 25 444 5 985 17 739 38 482 12 211 28 297 7 524 18 768 5 818 12 049 20 639 11 465 14 941 30 711 6 846	Peak - 0.050 28 180 6 145 37 300 38 087 17 175 29 913 7 238 20 425 45 002 14 248 35 242 8 941 24 218 8 898 14 631 23 794 13 325 17 055 36 085 9 041	Peak - 0.075 32 813 6 867 44 306 44 553 20 086 34 879 8 611 23 540 52 334 16 478 42 448 10 453 30 079 11 518 17 657 27 208 15 292 19 271 42 126 11 155	otential Oppor Peak - 0.100 38 273 7 452 51 788 51 822 23 480 40 243 10 063 26 320 60 786 19 200 37 368 12 158 36 409 13 743 21 001 24 996 17 544 18 646 48 862 13 133	Peak - 0.125 44 420 7 811 59 716 59 762 27 283 46 361 11 543 23 886 70 333 22 245 44 493 14 026 43 447 15 553 24 838 5 228 19 940 21 219 54 363 15 062	Peak - 0.150 24 071 8 105 68 571 68 834 31 779 52 962 13 101 20 533 81 285 25 835 51 933 16 268 52 738 17 149 29 117 6 310 22 604 21 552 57 507 17 074	Peak - 0.175 10 687 8 411 78 824 78 496 33 811 55 564 14 694 9 466 93 833 29 944 60 041 17 189 37 771 18 670 33 994 3 903 25 513 22 979 59 465 19 219	Peak - 0.200 7 498 8 787 90 271 88 362 33 689 50 812 16 337 9 026 74 003 32 847 68 775 16 961 43 339 20 339 36 397 4 625 28 574 13 939 39 525 21 531
MUV2 2 001 2 917 3 858 4 655 5 235 5 663 5 971 6 209 6 490 RWE -	ADS ALV BAS BAYN BEI BMW CBK CON DAI DB1 DBK DPW DTE EOAN FME FRE HEI HEN3 IFX LHA LIN	Peak 20 460 3 747 25 399 26 801 12 084 21 650 4 992 15 4476 6 143 14 109 17 959 9 777 13 097 13 097 4 736 4 855	Peak - 0.025 24 126 5 078 30 853 32 133 14 542 25 444 5 985 17 739 38 482 12 211 28 297 7 524 18 768 5 818 12 049 20 639 11 465 14 941 30 711 6 846 6 385	Peak - 0.050 28 180 6 145 37 300 38 087 17 175 29 913 7 238 20 425 45 002 14 248 35 242 8 941 24 218 8 898 14 631 23 794 13 325 17 055 36 085 9 041 7 677	Peak - 0.075 32 813 6 867 44 306 44 553 20 086 34 879 8 611 23 540 52 334 16 478 42 448 10 453 30 079 11 518 17 657 27 208 15 292 19 271 42 126 11 155 8 748	otential Oppor Peak - 0.100 38 273 7 452 51 788 51 822 23 480 40 243 10 063 26 320 60 786 19 200 37 368 12 158 36 409 13 743 21 001 24 996 17 544 18 646 48 862 13 133 9 590	Peak - 0.125 44 420 7 811 59 762 27 283 46 361 11 543 23 886 70 333 22 245 44 493 14 026 43 447 15 553 24 838 5 228 19 940 21 219 54 363 15 062 10 188	Peak - 0.150 24 071 8 105 68 871 68 834 31 779 52 962 13 101 20 533 81 285 25 835 51 933 16 268 52 738 17 149 29 117 6 310 22 604 21 552 57 507 17 074 10 670	Peak - 0.175 10 687 8 411 78 824 78 496 33 811 55 564 14 694 9 466 93 833 29 944 60 041 17 189 37 771 18 670 33 994 3 903 25 513 22 979 59 465 19 219 11 131	Peak - 0.200 7 498 8 787 90 271 88 362 33 689 50 812 16 337 9 026 74 003 32 847 68 775 16 961 43 339 20 339 20 339 36 397 4 625 28 574 13 939 39 525 21 531 11 693
RWE -	ADS ALV BAS BAYN BEI BMW CBK CON DAI DB1 DBK DPW DTE EOAN FME FRE HEI HEN3 IFX LHA LIN LXS	Peak 20 460 3 747 25 399 26 801 12 084 21 650 4 992 15 444 32 913 10 432 21 476 6 143 14 109 2 993 17 959 9 777 13 097 25 927 4 736 4 855 8 759	Peak - 0.025 24 126 5 078 30 853 32 133 14 542 25 444 5 985 17 739 38 482 12 211 28 297 7 524 18 768 5 818 12 049 20 639 11 465 14 941 30 711 6 846 6 385 10 471	Peak - 0.050 28 180 6 145 37 300 38 087 17 175 29 913 7 238 20 425 45 002 14 248 35 242 8 941 24 218 8 898 14 631 23 794 13 325 17 055 36 085 9 041 7 677 12 631	Peak - 0.075 32 813 6 867 44 306 44 553 20 086 34 879 8 611 23 540 52 334 16 478 42 448 10 453 30 079 11 518 17 657 27 208 15 292 19 271 42 126 11 155 8 748 15 159	otential Oppor Peak - 0.100 38 273 7 452 51 788 51 822 23 480 40 243 10 063 26 320 60 786 19 200 37 368 12 158 36 409 13 743 21 001 24 996 17 544 18 646 48 862 13 133 9 590 18 011	Peak - 0.125 44 420 7 811 59 762 27 283 46 361 11 543 23 886 70 333 22 245 44 493 14 026 43 447 15 553 24 838 5 228 19 940 21 219 54 363 15 062 10 188 21 241	Peak - 0.150 24 071 8 105 68 871 68 834 31 779 52 962 13 101 20 533 81 285 25 835 51 933 16 268 52 738 17 149 29 117 6 310 22 604 21 552 57 507 17 074 10 670 25 009	Peak - 0.175 10 687 8 411 78 824 78 496 33 811 55 564 14 694 9 466 93 833 29 944 60 041 17 189 37 771 18 670 33 994 3 903 25 513 22 979 59 465 19 219 11 131 29 290	Peak - 0.200 7 498 8 787 90 271 88 362 33 689 50 812 16 337 9 026 74 003 32 847 68 775 16 961 43 339 20 339 36 397 4 625 28 574 13 939 39 525 21 531 11 693 21 101
SAP 19 983 24 210 28 468 32 327 35 884 39 382 42 942 46 889 51 624 SIE 17 497 21 767 26 841 32 650 39 001 46 036 53 309 60 974 69 181	ADS ALV BAS BAYN BEI BMW CBK CON DAI DB1 DBK DPW DTE EOAN FME FRE HEI HEN3 IFX LHA LIN LXS MRK	Peak 20 460 3 747 25 399 26 801 12 084 21 650 4 992 15 443 30 432 21 476 6 143 14 109 2 993 9 976 17 959 9 777 13 097 25 927 4 736 4 855 8 759 3 158	Peak - 0.025 24 126 5 078 30 853 32 133 14 542 25 444 5 985 17 739 38 482 12 211 28 297 7 524 18 768 5 818 12 049 20 639 11 465 14 941 30 711 6 846 6 385 10 471 3 772	Peak - 0.050 28 180 6 145 37 300 38 087 17 175 29 913 7 238 20 425 45 002 14 248 35 242 8 941 24 218 8 898 14 631 23 794 13 325 17 055 36 085 9 041 7 677 12 631 4 388	Peak - 0.075 32 813 6 867 44 306 44 553 20 086 34 879 8 611 23 540 52 334 16 478 42 448 10 453 30 079 11 518 17 657 27 208 15 292 19 271 42 126 11 155 8 748 15 159 4 905	otential Oppor Peak - 0.100 38 273 7 452 51 788 51 822 23 480 40 243 10 063 26 320 60 786 19 200 37 368 12 158 36 409 13 743 21 001 24 996 17 544 18 646 48 862 13 133 9 590 18 011 5 328	Peak - 0.125 44 420 7 811 59 716 59 762 27 283 46 361 11 543 23 886 70 333 22 245 44 493 14 026 43 447 15 553 24 838 5 228 19 940 21 219 54 363 15 062 10 188 21 241 5 817	Peak - 0.150 24 071 8 105 68 571 68 834 31 779 52 962 13 101 20 533 81 285 25 835 51 933 16 268 52 738 17 149 29 117 6 310 22 604 21 552 57 507 17 074 10 670 25 009 6 357	Peak - 0.175 10 687 8 411 78 824 78 496 33 811 55 564 14 694 9 466 93 833 29 944 60 041 17 189 37 771 18 670 33 994 3 903 25 513 22 979 59 465 19 219 11 131 29 290 6 991	Peak - 0.200 7 498 8 787 90 271 88 362 33 689 50 812 16 337 9 026 74 003 32 847 68 775 16 961 43 339 20 339 36 397 4 625 28 574 13 939 39 525 21 531 11 693 21 101 7 726
SIE 17 497 21 767 26 841 32 650 39 001 46 036 53 309 60 974 69 181	ADS AIV BAS BAYN BEI BMW CBK CON DAI DB1 DBK DPW DTE EOAN FME FRE HEI HEN3 IFX LHA LIN LXS MRK MUV2	Peak 20 460 3 747 25 399 26 801 12 084 21 650 4 992 15 444 32 913 10 432 21 476 6 143 14 109 2 993 9 976 17 959 9 777 13 097 25 927 4 736 4 855 8 759 3 158 2 001	Peak - 0.025 24 126 5 078 30 853 32 133 14 542 25 444 5 985 17 739 38 482 12 211 28 297 7 524 18 768 5 818 12 049 20 639 11 465 14 941 30 711 6 846 6 385 10 471 3 772 2 917	Peak - 0.050 28 180 6 145 37 300 38 087 17 175 29 913 7 238 20 425 45 002 14 248 35 242 8 941 24 218 8 898 14 631 23 794 13 325 17 055 36 085 9 041 7 677 12 631 4 388 3 858	Peak - 0.075 32 813 6 867 44 306 44 553 20 086 34 879 8 611 23 540 52 334 16 478 42 448 10 453 30 079 11 518 17 657 27 208 15 292 19 271 42 126 11 155 8 748 15 159 4 905 4 655	otential Oppor Peak - 0.100 38 273 7 452 51 788 51 822 23 480 40 243 10 063 26 320 60 786 19 200 37 368 12 158 36 409 13 743 21 001 24 996 17 544 18 646 48 862 13 133 9 590 18 011 5 328 5 235	Peak - 0.125 44 420 7 811 59 716 59 762 27 283 46 361 11 543 23 886 70 333 22 245 44 493 14 026 43 447 15 553 24 838 5 228 19 940 21 219 54 363 15 062 10 188 21 241 5 817 5 663	Peak - 0.150 24 071 8 105 68 571 68 834 31 779 52 962 13 101 20 533 81 285 25 835 51 933 16 268 52 738 17 149 29 117 6 310 22 604 21 552 57 507 17 074 10 670 25 009 6 357 5 971	Peak - 0.175 10 687 8 411 78 824 78 496 33 811 55 564 14 694 9 466 93 833 29 944 60 041 17 189 37 771 18 670 33 994 3 903 25 513 22 979 59 465 19 219 11 131 29 290 6 991 6 209	Peak - 0.200 7 498 8 787 90 271 88 362 33 689 50 812 16 337 9 026 74 003 32 847 68 775 16 961 43 339 20 339 36 397 4 625 28 574 13 939 39 525 21 531 11 693 21 101 7 726 6 490
	ADS AIV BAS BAYN BEI BMW CBK CON DAI DB1 DBK DPW DTE EOAN FME FRE HEI HEN3 IFX LHA LIN LXS MRK MUV2 RWE	Peak 20 460 3 747 25 399 26 801 12 084 21 650 4 992 15 444 32 913 10 432 21 476 6 143 14 109 2 993 9 976 17 959 9 777 13 097 25 927 4 736 4 855 8 759 3 158 2 001	Peak - 0.025 24 126 5 078 30 853 32 133 14 542 25 444 5 985 17 739 38 482 12 211 28 297 7 524 18 768 5 818 12 049 20 639 11 465 14 941 30 711 6 846 6 385 10 471 3 772 2 917	Peak - 0.050 28 180 6 145 37 300 38 087 17 175 29 913 7 238 20 425 45 002 14 248 35 242 8 941 24 218 8 898 14 631 23 794 13 325 17 055 36 085 9 041 7 677 12 631 4 388 3 858 -	Peak - 0.075 32 813 6 867 44 306 44 553 20 086 34 879 8 611 23 540 52 334 16 478 42 448 10 453 30 079 11 518 17 657 27 208 15 292 19 271 42 126 11 155 8 748 15 159 4 905 4 655	otential Oppor Peak - 0.100 38 273 7 452 51 788 51 822 23 480 40 243 10 063 26 320 60 786 19 200 37 368 12 158 36 409 13 743 21 001 24 996 17 544 18 646 48 862 13 133 9 590 18 011 5 328 5 235 -	Peak - 0.125 44 420 7 811 59 716 59 762 27 283 46 361 11 543 23 886 70 333 22 245 44 493 14 026 43 447 15 553 24 838 5 228 19 940 21 219 54 363 15 062 10 188 21 241 5 817 5 663	Peak - 0.150 24 071 8 105 68 571 68 834 31 779 52 962 13 101 20 533 81 285 25 835 51 933 16 268 52 738 17 149 29 117 6 310 22 604 21 552 57 507 17 074 10 670 25 009 6 357 5 971	Peak - 0.175 10 687 8 411 78 824 78 496 33 811 55 564 14 694 9 466 93 833 29 944 60 041 17 189 37 771 18 670 33 994 3 903 25 513 22 979 59 465 19 219 11 131 29 290 6 991 6 209 -	Peak - 0.200 7 498 8 787 90 271 88 362 33 689 50 812 16 337 9 026 74 003 32 847 68 775 16 961 43 339 20 339 36 397 4 625 28 574 13 939 39 525 21 531 11 693 21 101 7 726 6 490
IKA 5 000 7 010 5 024 11 055 15 721 15 005 16 002 20 425 22 004	ADS AIV BAS BAYN BEI BMW CBK CON DAI DB1 DBK DPW DTE EOAN FME FRE HEI HEN3 IFX LHA LIN LXS MRK MUV2 RWE SAP	Peak 20 460 3 747 25 399 26 801 12 084 21 650 4 992 15 444 32 913 10 432 21 476 6 143 14 109 9 977 13 097 74 736 4 855 8 759 3 158 2 001 - 19 983	Peak - 0.025 24 126 5 078 30 853 32 133 14 542 25 444 5 985 17 739 38 482 12 211 28 297 7 524 18 768 5 818 12 049 20 639 11 465 14 941 30 711 6 846 6 385 10 471 3 772 2 917 - 24 210	Peak - 0.050 28 180 6 145 37 300 38 087 17 175 29 913 7 238 20 425 45 002 14 248 35 242 8 941 24 218 8 898 14 631 23 794 13 325 17 055 36 085 9 041 7 677 12 631 4 388 3 858 - 28 468	Peak - 0.075 32 813 6 867 44 306 44 553 20 086 34 879 8 611 23 540 52 334 16 478 42 448 10 453 30 079 11 518 17 657 27 208 15 292 19 271 42 126 11 155 8 748 15 159 4 905 4 655 - 32 327	otential Oppor Peak - 0.100 38 273 7 452 51 788 51 822 23 480 40 243 10 063 26 320 60 786 19 200 37 368 12 158 36 409 13 743 21 001 24 996 17 544 18 646 48 862 13 133 9 590 18 011 5 328 5 235 - 35 884	Peak - 0.125 44 420 7 811 59 716 59 762 27 283 46 361 11 543 23 886 70 333 22 245 44 493 14 026 43 447 15 553 24 838 5 228 19 940 21 219 54 363 15 062 10 188 21 241 5 817 5 663 - 39 382	Peak - 0.150 24 071 8 105 68 571 68 834 31 779 52 962 13 101 20 533 81 285 25 835 51 933 16 268 52 738 17 149 29 117 6 310 22 604 21 552 57 507 17 074 10 670 25 009 6 357 5 971 - 42 942	Peak - 0.175 10 687 8 411 78 824 78 496 33 811 55 564 14 694 9 466 93 833 29 944 60 041 17 189 37 771 18 670 33 994 3 903 25 513 22 979 59 465 19 219 11 131 29 290 6 991 6 209 - 46 889	Peak - 0.200 7 498 8 787 90 271 88 362 33 689 50 812 16 337 9 026 74 003 32 847 68 775 16 961 43 339 20 339 36 397 4 625 28 574 13 939 39 525 21 531 11 693 21 101 7 726 6 490 - 51 624
VOW3 7 942 10 377 13 140 16 190 19 353 22 387 25 298 27 822 30 296	ADS ALV BAS BAYN BEI BMW CBK CON DAI DB1 DBK DPW DTE EOAN FME FRE HEI HEN3 IFX LHA LIN LXS MRK MUV2 RWE SAP SIE TKA	Peak 20 460 3 747 25 399 26 801 12 084 21 650 4 992 15 444 32 913 10 432 21 476 6 143 14 109 9 977 13 097 74 736 4 855 8 759 3 158 2 001 - 19 983	Peak - 0.025 24 126 5 078 30 853 32 133 14 542 25 444 5 985 17 739 38 482 12 211 28 297 7 524 18 768 5 818 12 049 20 639 11 465 14 941 30 711 6 846 6 385 10 471 3 772 2 917 - 24 210	Peak - 0.050 28 180 6 145 37 300 38 087 17 175 29 913 7 238 20 425 45 002 14 248 35 242 8 941 24 218 8 898 14 631 23 794 13 325 17 055 36 085 9 041 7 677 12 631 4 388 3 858 - 28 468	Peak - 0.075 32 813 6 867 44 306 44 553 20 086 34 879 8 611 23 540 52 334 16 478 42 448 10 453 30 079 11 518 17 657 27 208 15 292 19 271 42 126 11 155 8 748 15 159 4 905 4 655 - 32 327	otential Oppor Peak - 0.100 38 273 7 452 51 788 51 822 23 480 40 243 10 063 26 320 60 786 19 200 37 368 12 158 36 409 13 743 21 001 24 996 17 544 18 646 48 862 13 133 9 590 18 011 5 328 5 235 - 35 884	Peak - 0.125 44 420 7 811 59 716 59 762 27 283 46 361 11 543 23 886 70 333 22 245 44 493 14 026 43 447 15 553 24 838 5 228 19 940 21 219 54 363 15 062 10 188 21 241 5 817 5 663 - 39 382	Peak - 0.150 24 071 8 105 68 571 68 834 31 779 52 962 13 101 20 533 81 285 25 835 51 933 16 268 52 738 17 149 29 117 6 310 22 604 21 552 57 507 17 074 10 670 25 009 6 357 5 971 - 42 942	Peak - 0.175 10 687 8 411 78 824 78 496 33 811 55 564 14 694 9 466 93 833 29 944 60 041 17 189 37 771 18 670 33 994 3 903 25 513 22 979 59 465 19 219 11 131 29 290 6 991 6 209 - 46 889	Peak - 0.200 7 498 8 787 90 271 88 362 33 689 50 812 16 337 9 026 74 003 32 847 68 775 16 961 43 339 20 339 36 397 4 625 28 574 13 939 39 525 21 531 11 693 21 101 7 726 6 490 - 51 624